

Board of Trustees - Regular Meeting Tuesday, September 18, 2012 6:00 PM Center for Student Success, Room 217, Norco College, 2001 Third Street, Norco, CA 92860

ORDER OF BUSINESS

Pledge of Allegiance

Anyone who wishes to make a presentation to the Board on an agenda item is requested to please fill out a "REQUEST TO ADDRESS THE BOARD OF TRUSTEES" card, available from the Public Affairs Officer. However, the Board Chairperson will invite comments on specific agenda items during the meeting before final votes are taken. Please make sure that the Secretary of the Board has the correct spelling of your name and address to maintain proper records. Comments should be limited to five (5) minutes or less.

Anyone who requires a disability-related modification or accommodation in order to participate in any meeting should contact the Chancellor's Office at (951) 222-8801 as far in advance of the meeting as possible

Any public records relating to an open session agenda item that is distributed within 72 hours prior to the meeting is available for public inspection at the Riverside Community College District Chancellor's Office, Suite 210, 1533 Spruce Street, Riverside, California, 92507.

- I. COMMENTS FROM THE PUBLIC
- II. APPROVAL OF MINUTES
 - A. Minutes of the Board of Trustees Regular/Committee Meeting of August 7, 2012

Recommend approving the August 7, 2012 Regular/Committee meeting minutes as prepared.

- B. Minutes of the Board of Trustees Regular Meeting of August 21, 2012 Recommend approving the August 21, 2012 Board of Trustees Regular meeting minutes as prepared.
- C. Minutes of the Board of Trustees Special Joint Board Meeting between Riverside Community College District and Alvord Unified School District of August 27, 2012

Recommend approving the August 27, 2012 Special Joint Board of Trustees meeting minutes as prepared.

- III. PUBLIC HEARING
 - A. Public Hearing and Budget Adoption for the 2012-2013 RCCD Budget Recommend holding a public hearing and adopting the 2012-2013 Budget for the Riverside Community College District.
- IV. CHANCELLOR'S REPORTS
 - A. Chancellor's Communications
 Information Only
 - B. Presentation of Student Success Report Bridge to STEM Summer Program

Information Only

C. Presentation on Norco College Athletics
Information Only

D. Five to Thrive - Faculty Presentation by Ms. Peggy Campo, Associate Professor, Anatomy & Physiology

Information Only

E. Resolution Number 05-12/13 Opposing Proposition 38: Our Children, Our Future Act

Recommend adopting Resolution No. 05-12/13, Opposing Proposition 38.

F. Future Monthly Committee Agenda Planner and Annual Master Planning Calendar

Information Only

V. STUDENT REPORT

A. Student Report

Information Only

VI. CONSENT AGENDA ACTION

- A. Diversity/Human Resources
 - 1. Academic Personnel

Recommend approving/ratifying academic personnel actions.

2. Classified Personnel Recommend approving/ratifying classified personnel actions.

Other Personnel

3. Other Personne

Recommend approving/ratifying other personnel actions.

- B. District Business
 - 1. Purchase Order and Warrant Report All District Resources
 Recommend approving Purchase Orders and Purchase Order
 Additions totaling \$12,685,756 and District Warrant Claims
 totaling \$6,617,901.
 - 2. Budget Adjustments (None)
 - 3. Resolution(s) to Amend Budget (None)
 - 4. Contingency Budget Adjustments (None)
 - 5. Bid Awards
 - a. Bid Award for the Moreno Valley College Heating, Ventilation and Air Conditioning (HVAC) Retrofit (Bid No. 2012/13-09)

 Recommend awarding Bid Number 2012/13-09 Moreno Valley College HVAC Retrofit, in the total amount of \$242,249 to Acco Engineered Systems.
 - Purchase Janitorial Supplies from Waxie Sanitary Supply, utilizing the Western States Contracting Alliance (WSCA) Contract No. 102-5031-5 through July 30, 2013

Recommend approving the purchase of janitorial supplies from Waxie Sanitary Supply, utilizing WSCA contract number 102-5031-5 through July 30, 2013.

c. Purchase Information Technology Goods and Services from Nexus IS, Inc., Utilizing the California Multiple Award Schedules (CMAS) Contract No. 3-09-70-0163AE through March 31, 2013

Recommend that the Board of Trustees approve the purchase of information technology goods and services from Nexus IS, Inc.

- 6. Grants, Contracts and Agreements
 - Contracts and Agreements Report Less than \$81,000 All District Resources

Recommend ratifying contracts totaling \$593,374.

b. Lease Amendment for Systems Office with Western Municipal Water District

Recommend that the Board of Trustees approve the Lease Amendment with Western Municipal Water District.

- c. Amendment to Lease Agreement for Open Campus with Koll Recommend approving the Third Amendment to Lease agreement for Open Campus with Koll.
- 7. Out-of-State Travel

Recommend approving out-of-state travel.

8. Other Items

a. Notices of Completion

Recommend accepting the projects listed and approve the execution of the Notices of Completion (under Civil Code Section 3093 - Public Works).

b. Surplus Property

Recommend declaring the property listed to be surplus; finding that the property does not exceed the total value of \$5,000; and authorizing the property to be consigned to The Liquidation Company to be sold on behalf of the District.

VII. CONSENT AGENDA INFORMATION

A. CCFS-311Q – Quarterly Financial Status Report for the Quarter Ended June 30, 2012

Information Only

VIII. BOARD COMMITTEE REPORTS

A. Governance

 Revised and New Board Policies - Second Reading and Approval

Recommend approving Administrative Procedure 2435 and Board Policies 2750, 3410, 3430, 3820, 4040, 5040, 5130, 5140, and 5800.

Mission Statement of the Board of Trustees

Recommend that the Board of Trustees review, discuss and adopt a Mission Statement of the Board of Trustees.

- B. Teaching and Learning
 - Proposed Adoption of Revised General Education Student Learning Outcomes

Recommend approving the revised District General Educational Student Learning Outcomes.

- C. Planning and Operations (None)
- D. Resources
 - Property Use Agreement to establish Norco Trading Post with A-10 Advisors

Recommend approving the property use agreement with A-10 Advisors.

- E. Facilities
 - Change Order 4 for Culinary Arts Academy and District Office with J.M. Farnan

Recommend that the Board of Trustees approve project Change Order No. 4 with J.M. Farnan in the amount totaling \$3,537; and approve the change order in excess of ten percent by a total of \$47,187.

 Retention Reduction for BEC, Inc. and Change Order 4 with Elljay Acoustics, Inc. for Nursing Science Building

Recommend approving a retention reduction for BEC, Inc., the release of five percent of the current retention withheld for services rendered by BEC, Inc.; and approve project Change Order No. 4 with Elljay Acoustics, Inc.

IX. ADMINISTRATIVE REPORTS

- A. Vice Chancellors
 - Resolution No.04-12/13 Designating Certain Volunteers as Employees

Recommend adopting Resolution No. 04-12/13 Designating Certain Volunteers as Employees.

- B. Presidents
- X. ACADEMIC SENATE REPORTS

- A. Moreno Valley College/Riverside Community College District
- B. Norco College
- C. Riverside City College
- XI. BARGAINING UNIT REPORTS
 - A. CTA California Teachers Association
 - B. CSEA California School Employees Association
- XII. BUSINESS FROM BOARD MEMBERS
 - A. Update from Members of the Board of Trustees on Business of the Board. *Information Only*
- XIII. CLOSED SESSION
 - A. Conference with Legal Counsel Existing Litigation (CA Gov. Code Section 54956.9(a) Hernandez v. Riverside Community College District *To Be Determined*
 - B. Closed Session Pursuant to Government Code Section 54957.6 Conference with Labor Negotiator, District Negotiator: Bradley Neufeld, Gresham Savage, Unrepresented Employee: "Chancellor" To Be Determined
 - C. Pursuant to Government Code Section 54957, Public Employee Discipline/Dismissal/Release

To Be Determined

XIV. ADJOURNMENT



Agenda Item (II-A)

Meeting 9/18/2012 - Regular

Agenda Item Approval of Minutes (II-A)

Subject Minutes of the Board of Trustees Regular/Committee Meeting of August 7, 2012

College/District District

Funding

Recommended

Action

It is recommended that the Board of Trustees review and approve the minutes.

Background Narrative:

Recommend approving the August 7, 2012 Board of Trustees Regular/Committee meeting minutes as prepared.

Prepared By: Greg Gray, Chancellor

Kathy Tizcareno, Administrative Assistant

Attachments:

080712_Minutes

MINUTES OF THE BOARD OF TRUSTEES REGULAR AND COMMITTEE MEETINGS OF THE GOVERNANCE, TEACHING AND LEARNING, PLANNING AND OPERATIONS, RESOURCES, AND FACILITIES COMMITTEES OF AUGUST 7, 2012

President Green called the Board of Trustees meeting to order at 6:00 p.m., in Room 101, Student Services, 16130 Laselle Street, Moreno Valley, California.

CALL TO ORDER

Trustees Present

Virginia Blumenthal, Vice President Sam Davis, Secretary Mary Figueroa, Board Member Janet Green, President Mark Takano, Board Member Noemi Jubaer, Student Trustee

Staff Present

Dr. Gregory W. Gray, Chancellor

Dr. James Buysse, Vice Chancellor, Administration and Finance

Ms. Melissa Kane, Vice Chancellor, Diversity and Human Resources

Dr. Ray Maghroori, Provost/Vice Chancellor, Educational Services

Dr. Cynthia Azari, President, Riverside City College

Dr. Sandra Mayo, President, Moreno Valley College

Dr. Paul Parnell, President, Norco College

Ms. Chris Carlson, Chief of Staff

Mr. Jim Parsons, Associate Vice Chancellor, Strategic Communications and Relations

Student Charmaine Williams led the Pledge of Allegiance. <u>PLEDGE OF ALLEGIANCE</u>

GOVERNANCE

The Governance Committee Chair Janet Green convened the meeting at 6:15 p.m. Committee members in attendance: Chancellor Gregory W. Gray; Academic Senate Representatives: Dr. Travis Gibbs and Sal Soto (Moreno Valley College); Dr. Sharon Crasnow (Norco College) and Mr. Lee Nelson (Riverside City College); ASRCCD Representative: Ms. Noemi Jubaer; CSEA Representative: Mr. Gustavo Segura; Confidential

Representative: Mr. Gustavo Segura; Confidential Representative: Ms. Angie Arballo; and Management

Representative: Ms. Sherry Stone.

Ms. Adams led the discussion regarding Administrative Procedure 2435 and Board Policies 2750, 3410, 3430, 3820, 4040, 5040, 5130, 5140, 5510, and 5800 that will be presented for first reading at the August 21 regular Board meeting. Discussion followed.

Revised and New Board Policies – First Reading

The committee adjourned at 6:44 p.m.

Adjourned

The Teaching and Learning Committee Chair Sam Davis convened the meeting at 6:45 p.m. Committee members in attendance: Dr. Ray Maghroori, Provost/Vice Chancellor, Educational Services; Academic Senate Representatives: Dr. Travis Gibbs and Sal Soto (Moreno Valley College), Ms. Peggy Campo (Norco College) and Mr. Lee Nelson (Riverside City College); ASRCCD Representative: Ms. Noemi Jubaer; CTA Representative: Ms. Patricia Avila; CSEA Representative: Mr. Gustavo Segura; Confidential Representative: Ms. Angie Arballo; and Management Representative: Ms. Colleen Molko.

TEACHING AND LEARANING

Mr. Glen Brady, director, distance education/open campus, led the committee review of an agreement with Blackboard Student Services and California Community College Foundation in the amount of \$169,977.00 to provide 24/7 help desk hosting for open campus online-based distributed courses at the District that will be presented to the Board for approval at the August 21 regular Board meeting. Discussion followed.

Agreement for Open Campus Services with Blackboard Student Services and California Community College Foundation

The committee adjourned at 6:48 p.m.

The Planning and Operations Committee Chair Mary Figueroa convened the meeting at 6:49 p.m. Committee members in attendance: Ms. Chris Carlson, Chief of Staff; Academic Senate Representative: Mr. Sal Soto (Moreno Valley College) and Mr. Tom Wagner (Norco College) and Mr. Lee Nelson (Riverside City College); ASRCCD Representative: Mr. Kushang Patel (Moreno Valley College); CSEA Representative: Mr. Gustavo Segura; Confidential Representative: Ms. Angie Arballo; and Management Representative: Mr. Michael Simmons.

PLANNING AND OPERATIONS

Mr. Orin Williams, associate vice chancellor, facilities planning and development, led the committee review of the 2014-2018 Five Year Capital Construction Plan, and Initial/Final Project Proposals that will be presented to the Board for approval at the August 21 regular Board meeting. Discussion followed.

2014-2018 Five Year Capital Construction Plan, Initial Project Proposals and Final Project Proposals

The committee adjourned the meeting at 7:09 p.m.

Adjourned

The Resources Committee Chair Mark Takano convened the meeting at 7:10 p.m. Committee members in attendance: Dr. James Buysse, Vice Chancellor, Administration and Finance; Ms. Melissa Kane, Vice Chancellor, Diversity and Human Resources; Academic Senate Representative: Mr. Sal Soto (Moreno Valley RESOURCES COMMITTEE

College), Mr. Jason Rey (Norco College) and Dr. Ward Schinke (Riverside City College); ASRCCD Representative: Mr. Francisco Ramos (Moreno Valley College); CSEA Representative: Mr. Gustavo Segura; Confidential Representative: Ms. Angie Arballo; and Management Representative: Mr. Julio Cruz.

Mr. Orin Williams led the committee review of a budget augmentation for the Citrus Belt Savings and Loan Gallery (Center for Social Justice & Civil Liberties) that will be presented to the Board for approval at the August 21 regular Board meeting. Discussion followed.

Dr. James Buysse provided the committee with a historical perspective on the RCCD Budget covering the past two decades. Discussion followed.

The committee adjourned the meeting at 7:51 p.m.

The Facilities Committee Chair Virginia Blumenthal convened the meeting at 7:52 p.m. Committee members in attendance: Mr. Orin Williams, Associate Vice Chancellor, Facilities Planning, Design and Construction; Academic Senate Representative: Mr. Sal Soto (Moreno Valley College), Mr. Tom Wagner (Norco College) and Mr. Steve Brewster (Riverside City College); ASRCCD Representative: Mr. George Escutia (Norco College); CTA Representative: Mr. Chris Rocco (Moreno Valley College); CSEA Representative: Mr. Gustavo Segura; Confidential Representative: Ms. Angie Arballo; and Management Representative: Mr. George Walters.

Mr. Williams led the committee review of an amendment with All American Inspection, Inc. in the amount of \$825.00 for additional inspection services for the Moreno Valley Dental Education Center project that will be presented to the Board for approval at the August 21 regular Board meeting. Discussion followed.

Mr. Williams led the committee review of an amendment with DLR Group WWCOT in the amount of \$14,590.00 for design services for the Student Academic Services Facility-Phase III project at Moreno Valley College that will be presented to the Board for approval at the August 21 regular Board meeting. Discussion followed.

Mr. Williams led the committee review of an amendment with Hill Partnership, Inc. in the amount of \$8,720.00 for design services for the Norco Operations Center project that will be presented to the Board for approval at the

Budget Augmentation 3 for Citrus Belt Savings and Loan Gallery (Center for Social Justice & Civil Liberties)

Presentation on Historic Perspective on District Budget

Adjourned

FACILITIES COMMITTEE

Amendment for Moreno Valley Dental Education Center with All American Inspection, Inc.

Amendment for Student Academic Services Facility – Phase III with DLR Group WWCOT

Amendment for Norco Operations Center with Hill Partnership, Inc. August 21 regular Board meeting. Discussion followed.

Mr. Williams led the committee review of the change order with ISEC, Inc. in the amount of \$14,397.57; and change order in excess of ten percent for the Wheelock Gymnasium, Seismic Retrofit project at Riverside City College that will be presented to the Board for approval at the August 21 regular Board meeting. Discussion followed.

Change Order 5 for Wheelock Gymnasium, Seismic Retrofit with ISEC, Inc.

Mr. Williams led the committee review of the change order with J.M. Farnan in the amount of \$1,917.00; and change order in excess of ten percent for the Culinary Arts Academy and District Office Building project that will be presented to the Board for approval at the August 21 regular Board meeting. Discussion followed.

Change Order 3 for Culinary Arts Academy and District Office Building with J.M. Farnan

Mr. Williams led the committee review of the change order with FM & Sons, Inc. for the Moreno Valley Dental Education Center project that will be presented to the Board for approval at the August 21 regular meeting. Discussion followed.

Change Order No. 1 for Moreno Valley Dental Education Center with FM & Sons, Inc.

The committee adjourned the meeting at 8:07 p.m.

Adjourned

The Board adjourned to closed session at 8:08 p.m., Conference with Legal Counsel – Existing Litigation (CA Gov. Code Section 54956.9(a) – Berber v. Riverside Community College District, et al. The recommended action is to be determined.

CLOSED SESSION

The Board reconvened to open session at 9:10 p.m., taking the following action:

RECONVENED TO OPEN SESSION

Takano/Figueroa moved that the Board of Trustees approve settlement in the Berber v. RCCD case in the amount of \$250,000.00. Motion carried. (4 ayes, 1 no [Davis])

The Board adjourned the meeting at 9:11 p.m.

ADJOURNMENT



Agenda Item (II-B)

Meeting 9/18/2012 - Regular

Agenda Item Approval of Minutes (II-B)

Subject Minutes of the Board of Trustees Regular Meeting of August 21, 2012

College/District District

Funding

Recommended

Action

It is recommended that the Board of Trustees review and approve the minutes.

Background Narrative:

Recommend approving the August 21, 2012 Board of Trustees Regular meeting minutes as prepared.

Prepared By: Greg Gray, Chancellor

Michelle Haeckel, Administrative Assistant, Office of the Chancellor

Attachments:

082112_MIN

MINUTES OF THE REGULAR BOARD OF TRUSTEES MEETING OF AUGUST 21, 2012

President Green called the regular meeting of the Board of CALL TO ORDER Trustees to order at 6:00 p.m., Moreno Valley College, Students Services, Rooms 101 and 107, 16130 Lasselle Street, Moreno Valley, California

Trustees Present

Virginia Blumenthal, Vice President Sam Davis, Secretary Mary Figueroa, Board Member Janet Green, President Mark Takano, Board Member Noemi Jubaer, Student Trustee

Staff Present

Dr. Gregory W. Gray, Chancellor

Dr. James Buysse, Vice Chancellor, Administration and Finance

Ms. Melissa Kane, Vice Chancellor, Diversity and Human Resources

Dr. Ray Maghroori, Provost/Vice Chancellor, Educational Services

Dr. Cynthia Azari, President, Riverside City College

Dr. Sandra Mayo, President, Moreno Valley College

Dr. Paul Parnell, President, Norco College

Mr. Jim Parsons, Associate Vice Chancellor, Strategic Communications and Relations

Ms. Chris Carlson, Chief of Staff

Dr. Sharon Crasnow, President, Academic Senate Representative, District and Norco College

Dr. Travis Gibbs, Academic Senate Representative, Moreno Valley College

Dr. Mark Sellick, Vice President, Riverside, CTA

Mr. Eric Muehlebach, President, CSEA:

Guests Present:

Ms. Kari Richards-Dinger, Assistant Professor, Mathematics Moreno Valley College

Ms. Sheila Pisa, Professor, Mathematics, Moreno Valley College

Student Trustee Noemi Jubaer led the Pledge of Allegiance. PLEDGE OF ALLEGIANCE

Figueroa/Blumenthal moved that the Board of Trustees approve the minutes of the Board of Trustees Regular/Committee Meeting of June 5, 2012. Motion carried. (5 ayes)

MINUTES OF THE BOARD OF TRUSTEES REGULAR/COMMITTEE MEETING OF JUNE 5, 2012

Blumenthal/Davis moved that the Board of Trustees approve the minutes of the Board of Trustees Regular Meeting of June 19, 2012. Motion carried. (5 ayes)

MINUTES OF THE BOARD OF TRUSTEES REGULAR MEETING OF JUNE 19, 2012

Blumenthal/Davis moved that the Board of Trustees approve the minutes of the Board of Trustees Special Meeting of June 26, 2012. Motion carried. (5 ayes)

MINUTES OF THE BOARD OF TRUSTEES SPECIAL MEETING OF THE JUNE 26, 2012

CHANCELLOR'S REPORTS

Presentation

Ms. Sheila Pisa, Professor, and Ms. Kari Richards-Dinger, Assistant Professor, Moreno Valley College, Mathematics, gave a presentation entitled "Math 37, Algebra for Statistics" designed to help students get through the academic pipeline to a transferable math and/or English course.

Five To Thrive – Faculty Presentation led by Faculty Member Ms. Sheila Pisa

Figueroa/Davis moved that the Board of Trustees Adopt Resolution Number 03-12/13 in support of Proposition 30. Motion carried. (5 ayes)

Resolution Number 03-12/13, Support of Proposition 30 -School and Local Public Safety Protection Act

Blumenthal/Davis moved that the Board of Trustees adopt Resolution No. 02-12/13, authorizing the Chancellor, or designee, of the District to layoff positions in the classified service. Motion carried. (5 ayes)

Resolution No. 02-12/13 – Resolution Authorizing the Chancellor, or Designee, of the District to Layoff Positions in the Classified Service

The Board of Trustees received information on documents that are used to monitor and review upcoming action items, information items, and presentations, as well as planning for the monthly committee and Board meetings.

Future Monthly Committee Agenda Planner and Annual Master Planning Calendar

Student Trustee Noemi Jubaer presented the report about recent and future student activities at Norco College and Riverside Community College District.

STUDENT REPORT

CONSENT ITEMS

Action

Figueroa/Blumenthal moved that the Board of Trustees:

Approve/ratify the listed academic appointments, and assignment and salary adjustments;

Academic Personnel

Approve/ratify the listed classified appointments, and assignment and salary adjustments;

Classified Personnel

Approve/ratify the listed other personnel appointments, and assignment and salary adjustments;

Other Personnel

Approve/ratify the Purchase Orders and Purchase Order Additions totaling \$12,525.611, and the District Warrant Claims totaling \$15,860,004;

Purchase Order and Warrant Report – All District Resources

Ratify contr	acts totaling	\$1	.812.	177;
--------------	---------------	-----	-------	------

Contracts and Agreements Report (Less than \$81,000) – All District Funds

Approve the agreement from July 1, 2012, through June 30, 2015, to supply office space, classroom and laboratory facilities for Ben Clark Training Center with Riverside County;

Operational Agreement for Ben Clark Training Center with County of Riverside

Accept the award from the Office of Statewide Planning and Development in the amount of \$99,999.00 for the continuation of the Mental Health Fellowship Program; Award to Support Mental Health Curriculum for Physician Assistant Program

Approve the Sub Contract with Alvord Unified School District;

Sub Contract for Completion Counts Initiative with Alvord Unified School District

Approve the amendment to the Sub Contract for Completion Counts Initiative with Riverside Unified School District:

Sub Contract for Completion Counts Initiative with Riverside Unified School District

Approve the Sub Contract for Completion Counts with Alvord Unified School District;

Sub Contract for Completion Counts with Alvord Unified School District

Approve the Sub Contract for Completion Counts with the City of Riverside;

Sub Contract for Completion Counts with the City of Riverside

Approve the Sub Contract with Riverside Unified School District to increase the completion rates of students who graduate;

Completion Academies Sub Contract with Riverside Unified School District to Increase Student Graduates

Reaffirm the Board of Trustees approval of the operational agreement to provide classroom and laboratory space for the effective and expiration dates of January 1, 2011, through December 31, 2013, at a cost based upon the approved fee schedule by Riverside County to use facilities at the Ben Clark Public Safety Training Center;

Renewal of Operational Agreement with the State of California, California Highway Patrol

Approve the out-of-state travel;

Out-of-State Travel

Accept the projects listed as complete, approve the execution of the Notices of Completion (under Civil Code Section 3093 – Public Works), and authorize the

Notices of Completion

Board President and the Vice Chancellor, Administration and Finance, to sign the Notices of Completion;

Declare the property listed to be surplus and authorize the property to be consigned to The Liquidation Company to be sold on behalf of the District;

Adopt Resolution No. 1-12/13 which establishes the 2012-2013 Gann Limit for the Riverside Community College District at \$165,890,453;

Approve the contract for 2012-13 Performance Riverside schedule with OD Music, Inc.

Motion carried. (5 ayes)

According to Board Policy 7350, the Chancellor has approved the following resignations: Mr. Ron Vito, Vice President, Career and Technical Programs, effective August 2, 2012, for personal reasons; Ms. Berlinda Crawford, Administrative Assistant II, effective June 22, 2012, for personal reasons; Ms. Stephanie Holland, Journalism Program Support Specialist, effective June 28, 2012, for personal reasons; Mr. Ronald Ricard, Information Technology analyst, August 31, 2012, personal reasons, and Jacob Willson, Admissions and Records Operations Assistant, effective August 10, 2012, for personal reasons.

Surplus Property

Resolution No. 1-12/13 Regarding Appropriations Subject to Proposition 4 Gann Limitation

Contract Between RCCD and OD Music, Inc., for Performance Riverside Paymaster Services

Information

Separations

BOARD COMMITTEE REPORTS

Governance

Green/Takano moved that the Board of Trustees accept Administrative Procedure 2435 and Board Policies 2750, 3410, 3430, 3820, 4040, 5040, 5130, 5140, 5510 and 5800 for first reading.. Motion carried. (5 ayes)

Davis/Blumenthal moved that the Board of Trustees approve the agreement for \$169,977.00 for hosting open campus 24/7 help desk. Motion carried. (5 ayes)

Revised and New Board Policies
– First Reading

Teaching and Learning

Agreement for Open Campus Services with Blackboard Student Services and California Community College Foundation

Planning and Operations

Figueroa/Davis moved that the Board of Trustees approve: 1) 2014-2018 Five-Year Capital Construction Plan; 2) the Initial Project Proposals: Health Science Center (Moreno Valley College), Center for Human Performance (Moreno Valley College), Center for Human Performance and Kinesiology (Norco College), Cosmetology Building (Riverside City College); 3) the Final Project Proposals: Library Learning Center (Moreno Valley College), Multimedia and Arts Center (Norco College), and Life Science/Physical Science Reconstruction (Riverside City College). Motion carried. (5 ayes)

2014-2018 Five-Year Capital Construction Plan, Initial Project Proposals and Final Project Proposals

Takano/Blumenthal moved that the Board of Trustees approve budget augmentation No. 3 in the amount of \$140,000 for changes not in the original scope, ADA improvements and miscellaneous changes. Motion carried. (5 ayes)

Resources

Budget Augmentation 3 for Citrus Belt Savings and Loan Gallery (Center for Social Justice and Civil Liberties)

Blumenthal/Figueroa moved that the Board of Trustees approve Amendment No. 1 with All American Inspection, Inc., in the amount of \$825. Motion carried. (5 ayes)

Blumenthal/Figueroa moved that the Board of Trustees approve Amendment No. 2 with DLR Group WWCOT in the amount of \$14,590. Motion carried.

(5 ayes)

Blumenthal/Figueroa moved that the Board of Trustees approve Amendment No. 5 with Hill Partnership, Inc., in the amount of \$8,720 for architectural and engineering services. Motion carried. (5 ayes)

Blumenthal/Figueroa moved that the Board of Trustees approve project Change Order No. 5 with ISEC, Inc., in the amount totaling \$14,397.57 and approve the change order in excess of ten percent by a total of \$82,816.87. Motion carried. (5 ayes)

Blumenthal/Davis moved that the Board of Trustees approve project Change Order No. 3 with J.M. Farnan in the amount totaling \$1,917; and, approve the change order in excess of ten percent by a total of

Facilities

Amendment for Moreno Valley Dental Education Center with All American Inspection, Inc.

Amendment for Student Academic Services Facility – Phase III with DLR Group WWCOT

Amendment for Norco Operations Center with Hill Partnership, Inc.

Change Order No. 5 for Wheelock Gymnasium, Seismic Retrofit with ISEC, Inc.

Change Order 3 for Culinary Arts Academy and District Office Building with J.M. Farnan \$43,650. Motion carried. (5 ayes)

PRESIDENTS

Figueroa/Blumenthal moved that the Board of Trustees approve the revised mission statement for Norco College. Motion carried. (5 ayes)

Revised Mission Statement for Norco College

ACADEMIC SENATE REPORTS

Dr. Travis Gibbs presented the report on behalf of Moreno Valley College.

Moreno Valley College

Dr. Sharon Crasnow presented the report on behalf of the District and Norco College.

Norco College and Riverside Community College District

BARGAINING UNIT REPORTS

Dr. Mark Sellick, Riverside Vice President, CTA, presented the report on behalf of the CTA.

CTA – California Teachers Association

BUSINESS FROM BOARD MEMBERS

Blumenthal/Davis moved that the Board of Trustees approve changing the date of the November 6, 2012 Regular/Committee meeting of the Board of Trustees to November 7, 2012. Motion carried. (5 ayes)

Change of Date of Regular/Committee Board of Trustees Meeting

The meeting adjourned at 7:08 p.m.

ADJOURNED



Agenda Item (II-C)

Meeting 9/18/2012 - Regular

Agenda Item Approval of Minutes (II-C)

Subject Minutes of the Board of Trustees Special Joint Board Meeting between Riverside Community

College District and Alvord Unified School District of August 27, 2012

College/District District

Funding n/a

Recommended

Action

It is recommended that the Board of Trustees review and approve the minutes.

Background Narrative:

Recommend approving the August 27, 2012 Board of Trustees Special Joint Board meeting minutes as prepared.

Prepared By: Greg Gray, Chancellor

Kathy Tizcareno, Administrative Assistant

Attachments:

082712_MIN

MINUTES OF THE SPECIAL JOINT BOARD OF TRUSTEES MEETING WITH ALVORD UNIFIED SCHOOL DISTRICT OF AUGUST 27, 2012

President Green called the special joint meeting of the Board of Trustees and Alvord Unified School District to order at 5:30 p.m., in Room D118, Riverside City College Innovative Learning Center at Stokoe Elementary School, 4501 Ambs Drive, Riverside, California

CALL TO ORDER

Riverside Community College District Trustees Present

Virginia Blumenthal, Vice President

Sam Davis, Secretary

Mary Figueroa, Board Member

Janet Green, President

Mark Takano, Board Member

Trustees Absent

Noemi Jubaer, Student Trustee

Alvord Unified School District Trustees Present

Ben Johnson II, Board Member

Art Kaspereen, Jr., Vice President

José Luis Pérez, President

Carolyn Wilson, Board Member

Trustees Absent Greg Kraft, Clerk

Riverside Community College District Staff Present

Dr. Gregory W. Gray, Chancellor

Dr. Cynthia Azari, President, Riverside City College

Dr. Debbie DiThomas, Vice President, Student Services, Norco College

Ms. Chris Carlson, Chief of Staff

Mr. Jim Parsons, Associate Vice Chancellor, Strategic Communications and Relations

Dr. Shelagh Camak, Executive Dean, Workforce Development and Student Support Services, Riverside City College

Ms. Cindy Taylor, Director, Community in Learning Partnership, Riverside City College

Ms. Debbie Whitaker, Associate Dean, Early Childhood Education, Riverside City College

Alvord Unified School District Staff Present

Dr. Nicolas D. Ferguson, Superintendent

Mr. Herb Calderon, Assistant Superintendent

Ms. Debra Johnston, Principal, Stokoe Elementary School

Trustee Mary Figueroa led the Pledge of Allegiance. PLEDGE OF ALLEGIANCE

Ms. Cindy Taylor provided an information report on Completion Counts, Riverside's partnership to raise college COMPLETION COUNTS graduation rates. Discussion followed.

PRESENTATION UPDATE ON

Ms. Debbie Whitaker provided an informational report on RCC's Innovation Learning Center covering teacher preparation/early childhood education for spring 2012. Discussion followed.

PRESENTATION UPDATE ON INNOVATIVE LEARNING CENTER

The Board adjourned the meeting at 6:55 p.m.

ADJOURNED



Agenda Item (III-A)

Meeting 9/18/2012 - Regular

Agenda Item Public Hearing (III-A)

Subject Public Hearing and Budget Adoption for the 2012-2013 RCCD Budget

College/District District

Funding Various Resources

Recommended

Action

It is recommended that the Board of Trustees 1) Hold a public hearing on the 2012-2013

budget; and 2) Adopt the 2012-2013 RCCD Budget.

Background Narrative:

Attached for the Board's consideration is the Riverside Community College District budget for the 2012-2013 fiscal year. The 2012-2013 Budget proposal was previously discussed at the Board's Resources Committee. Additionally, a Public Hearing was set for 6:00 p.m. on September 18, 2012, at the June 19, 2012 Board meeting.

Staff is prepared to discuss the budget, and proposes that the Board hold an open public hearing and hear any testimony on the budget. Upon close of the hearing and discussion, the Board will take action on the 2012-2013 RCCD Budget.

Prepared By: Jim Buysse, Vice Chancellor, Administration & Finance

Attachments:

RCCD 2012-2013 Adopted Budget - September 18, 2012

RIVERSIDE COMMUNITY COLLEGE DISTRICT

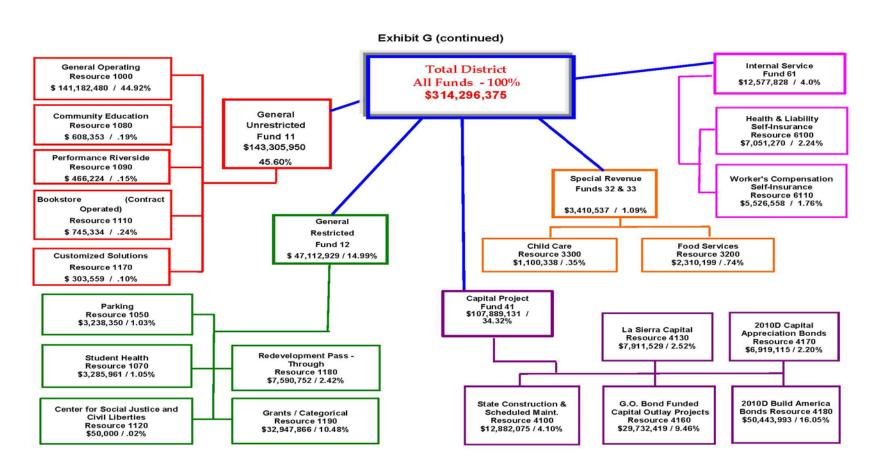
FINAL BUDGET

FISCAL YEAR 2012-2013

Total District - All Funds

FY 2007-08			\$	327.4	M
FY 2008-09			\$	341.8	M
FY 2009-10			\$	360.3	M
FY 2010-11			\$	431.6	M
FY 2011-12			\$	355.1	M
FY 2012-13			\$	314.3	M
	Page 2 of	182	7		-,-

Riverside Community College District Fund Schematic - Total Available Funds 2012-2013 Proposed Budget



FY 2012-2013 Contingency Reserve

Unaudited Beginning Balance, July 1

\$ 6.81 million

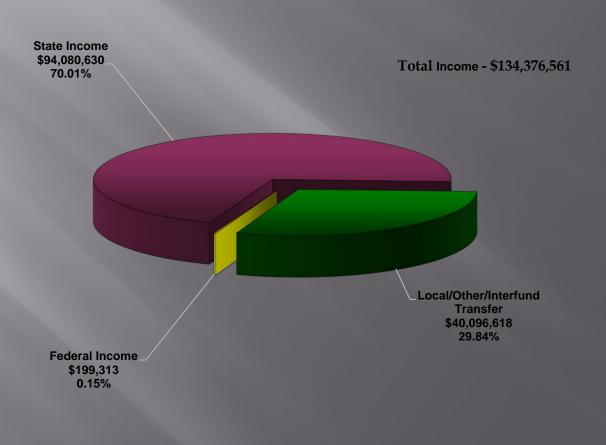
Reduction to Ending Balance

(2.25) million

Contingency Reserve – 3% of Unrestricted Funds

\$4.56 million

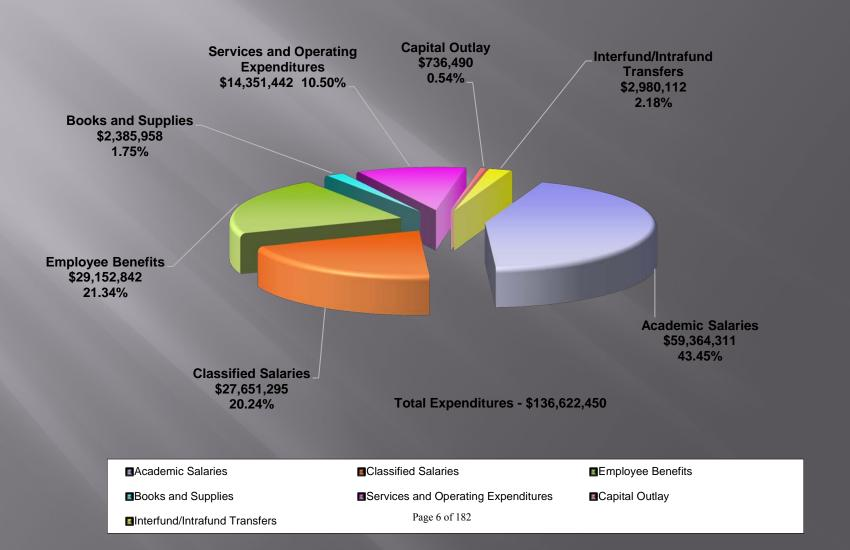
Revenue 2012-2013



■Federal Income

■ State lacomer 182 ■ Local/Other/Interfund Transfer

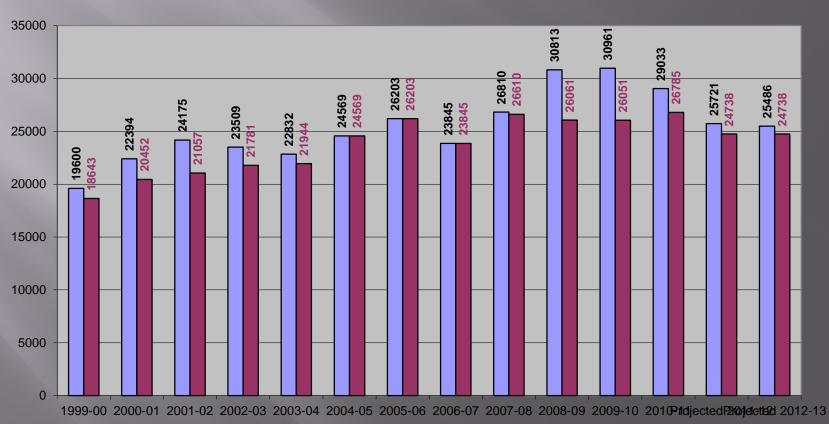
Expenditures 2012-2013



FTES

Riverside Community College District 2011-2013 Proposed Budget

Historical Look at Resident Credit FTES Actual vs. State Funded



LOOKING

AHEAD

GOING FORWARD

PLAN A
PLAN B
PLAN C

PLAN?

Theoretical Plan B

If the Tax Initiative Fails

State Apportionment

Adopted Budget	\$	123.73	M
Apportionment if Tax Initiative Fails		115.49	M
State Apportionment Reduction	<u>\$</u>	(8.24)	M

Funded Credit FTES (Workload)

Adopted Budget	\$ 24,738	M
Funded FTES if Tax Initiative Fails	22,938	M
Funded FTES Workload Reduction	\$ (1,800)	M

THE 2012-2013 STATE BUDGET FOR CALIFORNIA COMMUNITY COLLEGES

ISSUES

State Budget Issues

- 1. Redevelopment for:
 - California Community Colleges: \$341 million
 - RCCD: \$ 8.2 million
- 2. Student Enrollment Fees:
 - BOG Waivers
 - FTES
- 3. Property Tax Revenues
- 4. State Revenue Picture
 - Facebook
 - > July 2012
 - Slow Moving Train Wreck (Europe, Japan, China)

State Budget Issues (Continued)

5. Tax Proposals

- Proposition 38 \$8.2 million
- Proposition 30
 - a) Fail (\$8.2 million . . . and counting)
 - b) Pass
 - \$ TBD
 - -4 5 years of relief

RCCD: INTERNAL CONSTRAINTS

- 1. Reduced Flexibility
 - \$60 million \$150 million (40% 4 years)
 - > 85% in Compensation (2012-2013)
 - Remaining 15% more fixed in nature
- 2. Other Resources Under Pressure
- 3. Reserves in Budget Proposal at 3.0%
- 4. Internal Wall of Debt
 - Reserves (\$3-\$4 million)
 - Interfund Borrowing (\$6.33 million)
 - Persistent Structural Deficit

RCCD: INTERNAL CONSTRAINTS (Continued)

5. Fiscal 2013-2014 Outlook

- Structural Deficit and Automatic Pilots
- > \$7-\$8 million

LIGHT AT THE END OF THE TUNNEL

- A. When
- B. False Starts
- c. 2020's, not 2008
- D. Financial Planning Two Strategies

Critical Multi-Year Budget Strategies

- To reduce the current budget deficit to zero (i.e., one-time funding covering ongoing expenditures)
- To reduce prospective budget deficits (i.e., the automatic pilots) to something approximating zero

BUDGET STRATEGY #1

2011 - 2012

2012 – 2013

\$8.3 million

 $\longrightarrow \longrightarrow$

\$6.2 million

BUDGET STRATEGY #2

2011 - 2012

2012 – 2013

\$3.7 million

 $\longrightarrow \longrightarrow$

\$2.9 million

Strategic Planning

- Multi-College
- Environmental Scan
- SWOT Analysis
- Some Food for Thought

FOOD FOR THOUGHT

- * Is the community college still Blue Ocean?
- * Our essential mission is to transform people with knowledge. Our question is how will we accomplish that?
- What do students want? Competence! But the halflife of competence is falling fast. So, what are the implications of that for the community college?
- * You don't have to get everything right all the time. But, if you get the big things right enough over the long haul, you can last a long time. (Byron King on Why Empires Fail.)

RIVERSIDE COMMUNITY COLLEGE DISTRICT

FINAL BUDGET

Fiscal Year 2012-2013

INTRODUCTION

The budget is an essential management tool that links an organization's goals and strategic intent with its current year objectives. Additionally, it provides a framework within which an organization's performance vis-à-vis its stated goals and objectives can be evaluated, and it establishes criteria for the allocation and expenditure of those funds available for current operations.

The 2012-2013 budget for the Riverside Community College District serves as its financial plan, and more importantly, it represents a dollars and cents formulation of the District's educational plan for the fiscal year July 1, 2012 - June 30, 2013. Thus, the accompanying budget provides a basis for consideration of the resource requirements and spending patterns associated with the District's educational objectives for this fiscal year.

THE COLLEGE DISTRICT

Riverside Community College was founded in 1916 in response to a general petition of the electors under provisions of the State Code allowing for the creation of extended secondary programs in existing school districts. Initially, the College was affiliated with the Riverside Polytechnic High School District and served students from that district. On July 1, 1964, formal affiliation with the Riverside Unified School District was terminated by the electors through the creation of a separate community college district under the direction of an independent community college Board of Trustees. The legal entity which operates the District is officially known as the Riverside Community College District and encompasses the Alvord, Corona/Norco, Jurupa, Moreno Valley, Riverside and Val Verde Unified School Districts.

Sensitive to community needs since its inception, Riverside Community College District provides a variety of enriching educational opportunities to the citizens it serves. The District is academically, economically, physically and readily accessible to the broadest possible spectrum of its potential student body through optimum use of its resources. In recognition of diverse student needs, the District seeks to contribute to the intellectual, cultural, social and economic welfare of the communities it serves by enabling students to develop their potential as free, creative and skillful individuals.

DISTRICT'S MISSION STATEMENT

Riverside Community College District is dedicated to the success of our students and to the development of the communities we serve. To advance this mission, our colleges and learning centers provide educational and student services to meet the needs and expectations of their unique communities of learners. To support this mission, District Offices provide our colleges with central services and leadership in the areas of advocacy, resource development and planning.

DISTRICT VISION AND VALUES

VISION

The Riverside Community College District is committed to exceeding the expectations of students, community, faculty, and staff by providing and expanding opportunities for learning, personal enrichment, and community development.

VALUES

Recognition for Our Heritage of Excellence - We embrace the District's rich tradition of excellence and innovation in upholding the highest standard of quality for the services we provide to our students and communities. We are bound together to further our traditions and to build for the future on the foundations of the past.

Passion for Learning - We believe in teaching excellence and student centered decision making. We value a learning environment in which staff and students find enrichment in their work and achievements.

Respect for Collegiality - We recognize the pursuit of learning takes the contributions of the entire district community, as well as the participation of the broader community. We believe in collegial dialogue that leads to participatory decision making.

Appreciation of Diversity - We believe in the dignity of all individuals, in fair and equitable treatment, and in equal opportunity. We value the richness and interplay of differences. We promote inclusiveness, openness, and respect to differing viewpoints.

Dedication to Integrity - We are committed to honesty, mutual respect, fairness, empathy, and high ethical standards. We demonstrate integrity and honesty in action and word as stewards for our human, financial, physical, and environmental resources.

Commitment to Community Building - We believe the District is an integral part of the social and economic development of our region, preparing individuals to better serve the community. We believe in a community-minded approach that embraces open communication, caring, cooperation, transparency, and shared governance.

Commitment to Accountability - We strive to be accountable to our students and community constituents and to use quantitative and qualitative data to drive our planning discussions and decisions. We embrace the assessment of learning outcomes and the continuous improvement of instruction.

COLLEGE MISSION STATEMENTS

MORENO VALLEY

Responsive to the educational needs of its region, Moreno Valley College offers academic programs and student support services which include baccalaureate transfer, professional, pre-professional, and pre-collegiate curricula for all who can benefit from them. Life-long learning opportunities are provided, especially in health and public service preparation.

NORCO

Norco College serves our students, our community, and its workforce by providing educational opportunities, celebrating diversity, and promoting collaboration. We encourage an inclusive, innovative approach to learning and the creative application of emerging technologies. We provide foundational skills and pathways to transfer, career and technical education, certificates and degrees

RIVERSIDE

Riverside City College provides a high-quality affordable education to a diverse community of learners by offering career-technical, transferable, and pre-college courses leading to certificates, associate degrees, and transfer. Based on a learner-centered philosophy, the College fosters critical thinking, develops information and communication skills, expands the breadth and application of knowledge, and promotes community and global awareness. To help students achieve their goals, the College offers comprehensive learning and student support services, student activities, and community programs. RCC empowers and supports students as they work toward individual achievement, intellectual curiosity, and life-long learning.

THE FY 2012-2013 STATE BUDGET AND IMPLICATIONS FOR THE CCC AND RCCD

Budget Update: 2012-13 Enacted Budget

For the second year in a row, the state enacted an on-time budget. For the second year in a row, the approved budget relies on midyear trigger cuts to make the plan financeable if revenues fail to meet estimates. While the 2011-12 budget approved trigger cuts as a check against overly optimistic revenue assumptions, the 2012-13 budget relies on voter approval of a November ballot initiative to fund essentially a stay-the-course budget for public education. If the ballot initiative fails, the axe will primarily fall on education to keep expenditures aligned with revenues.

The approved budget (AB 1464) solves what was identified by the Administration as a \$15.7 billion problem, as scored at the May Revision. To close the gap, the Budget Act enacts spending reductions totaling \$8.1 billion, assumes approximately \$6 billion in new revenues through voter approval of the ballot initiative, and \$2.5 billion in other solutions (e.g., fund transfers, loan repayment delays, etc.). These solutions close the identified gap and provide for a reserve of \$948 million. Assuming successful passage of the ballot initiative, state General Fund expenditures are estimated at \$91.3 billion, which is about \$4 billion more than the 11-12 fiscal year but \$11 billion lower than the 2007-08 fiscal year.

Taxes and Trigger Cuts

Once again, the Legislature and the Administration have returned to the trigger cut well. In order to avoid nearly \$6 billion in painful midyear reductions (the vast majority in education), voters will have to approve the Governor's proposed tax increases at the November ballot. If approved, the Schools and Local Public Safety Protection Act would raise income taxes on high-income taxpayers for seven years and would raise the state sales tax by one-quarter percent for four years. It's estimated that the measure would raise about \$8.5 billion in revenues for the 12-13 fiscal year.

If voters reject the initiative, the following reductions will be implemented as of January 1, 2013:

- \$5.4 billion from Proposition 98 (more detail below).
- \$250 million from UC.
- \$250 million from CSU.
- \$50 million from Developmental Services.
- \$20 million from grants to Local Police Departments.
- \$10 million from the Department of Forestry and Fire Protection.
- \$17.6 million from various other programs, including flood protection, state parks, and the Department of Justice.

Education Highlights

<u>Proposition 98</u> – For the 2012-13 fiscal year, K-14 Proposition 98 is funded at a total of \$53.6 billion (\$36.8 billion in General Fund). Successful passage of the November ballot initiative leads to an overall Prop 98 increase of \$2.9 billion. This provides sufficient finding to keep levels of school funding relatively flat, pay down approximately \$2.2 billion in deferrals, and fund the Quality Education

Board of Governors, July 2012

Investment Act (QEIA) program within the minimum guarantee. The Department of Finance notes that successful passage of the ballot initiative would lead to a projected total growth of \$17.2 billion over the next four years. While this would not represent dramatic growth, at least the K-14 would slowly begin to reverse years of harmful reductions.

<u>K-12</u> – By and large, this is a stay the course budget for K-12. The new funding provided if the ballot initiative passes will primarily go toward paying down deferrals (approximately \$2.1 billion). The budget also augments categorical funding for charter schools (\$53.7 million) to reflect the growth in that population. The budget also assumes the K-12 General Fund obligations will be offset by \$1.3 billion in assets previously held by Redevelopment Agencies. A new mandates block grant would provide districts with \$28 per unit of average daily attendance (ADA) in lieu of submitting reimbursement claims to the State Controller. If the ballot initiative fails, K-12 would experience programmatic reductions totaling approximately \$4.8 billion. This would involve loss of the deferral buy down funding and an additional cut to general purpose funding. Districts would be authorized to negotiate a reduction of up to 15 days from the calendar in the 2012-13 and 2013-14 fiscal years to achieve savings.

<u>UC/CSU</u> – The Budget provides some new flexibility for both UC and CSU by eliminating some traditional set-asides and restrictions and by not identifying enrollment targets. A trailer bill agreement would also provide \$125 million to each segment in the 2013-14 fiscal year if student fees are not raised in 2012-13. This deal is contingent upon successful passage of the ballot initiative. If the initiative fails, the UC and CSU would experience midyear reductions of \$250 million each, and would not receive the \$125 million payments in 2013-14 even if fees were held steady.

Cal Grants – The budget achieves savings in the Cal Grants program by restricting eligibility to institutions that 1) have a graduation rate of at least 30 percent and 2) have a cohort default rate no worse than 15.5 percent (these requirements will not apply to institutions – such as community colleges – in which fewer than 40 percent of students avail themselves of federal loans). Through a line-item veto, the Governor also imposed a 5 percent across-the-board reduction on maximum awards, so, for example, Cal Grant B access awards have been reduced from \$1,551 to \$1,473. Various additional restrictions and award reductions for students attending private, for-profit schools were approved that will begin to phase in the 2013-14 fiscal year.

California Community Colleges

The major components of the 12-13 CCC budget are:

- No new reductions unless the November ballot fails.
- \$50 million in growth funding to help restore some of the FTES lost in recent years.
- \$159.9 million to buy down system deferrals.
- No change to categorical programs, as the Governor's consolidation proposal was rejected.
- No repeal of SB 361, as the Legislature also rejected the Governor's proposal to revise our general apportionment system.

Board of Governors, July 2012

- Trailer bill language increases the fees for "good neighbor" nonresident students to 200% of the resident rate (\$92 per unit) in 2012-13 and three times the resident rate (\$138 per unit) thereafter.
- Approval of a new mandates block grant. Districts opting in to the block grant will receive \$28
 per FTES to cover compliance costs incurred during the 2012-13 fiscal year. Otherwise, districts
 may go through the normal claiming process for reimbursement at a later date. Districts must
 make their selection known to the Chancellor's Office by September 30.
- Full hold harmless protection from any shortages in RDA-related revenues, both in the current year and budget year. This alleviates a major risk to CCC budgets, as shortages in these funds (\$116M in 11-12 and \$341M in 12-13) could otherwise have resulted in massive deficits.

As noted above, if the November initiative fails, K-14 education is slated for a trigger cut of nearly \$5.4 billion. The CCCs would lose the \$209.9 million in new funding approved in the budget (\$50 million for growth/restoration and \$159.9 million for deferral repayments) and would take an additional base cut of \$338.6M (nearly 7.5%). Similar to language included for base cuts made in the 2009 and 2011 Budget Acts, this base cut will be allocated as a workload reduction with legislative intent that community college districts will prioritize courses relating to transfer, career technical education, and basic skills.

Clearly, this trigger cut would be a devastating hit to our colleges, and districts need to budget carefully to account for this potential midyear reduction.

Conclusion: A Year of Risk

The state's economic recovery is slow and that fact is reflected in the 2012 Budget Act. All hope for avoiding funding reductions is reliant upon the will of the voters in November. The risk of midyear trigger cuts is certainly the system's most dire risk, but it is by no means the only one.

While we have statutory protection from RDA-related property tax shortages, any significant shortage would create a budget problem for the state that could result in additional CCC reductions. Troublingly, the state is pushing a major cash crunch onto the CCCs. CCCs will receive only about 40 percent of the General Fund cash through the first 5 months of the 12-13 fiscal year as was received during the first 5 months of the 11-12 fiscal year. Even if the ballot initiative passes, districts will receive about 40 percent of their annual General Fund money in June. This makes managing cash flow a difficult juggling act even under the best of circumstances. Of course, districts should be prepared for midyear trigger cuts, but they will also need to have sufficient reserves available to ride out the slow flow of state General Fund allocations and handle other risks and emergencies that may arise at either the state or local level.

FOR FY 2012-2013

The District prepared a 2012-2013 budget projection following release of the Governor's initial budget proposal in January 2012. That projection reflected a budget problem, composed of both reduced revenues and increased costs, in the amount of \$14.3 million. A plan for addressing this problem was then developed and discussed in a variety of forums, including a presentation to the Board of Trustees in April 2012, and was incorporated into the FY 2012-2013 Tentative Budget. The presentation follows as Exhibit A.

Although there are some differences in the detail, our early analysis of the 2012-2013 State budget situation was on target. Thus, the proposed 2012-2013 RCCD budget is based on the plan we developed several months ago. It should also be observed, here, that there is an important caveat. Whereas our budget planning is on target with the enacted State Budget for fiscal '13, that State Budget also contains a budget reduction trigger. That trigger would be pulled if the Governor's tax proposal on the November 2012 ballot is not passed by the electorate. Should that occur, RCCD could face a loss of some \$8.2 million and the associated defunding of some 1,800 full-time equivalent students (FTES).

RIVERSIDE COMMUNITY COLLEGE DISTRICT



FY 2012-13 BUDGET PLANNING As of FEBRUARY 21, 2012

RIVERSIDE COMMUNITY COLLEGE DISTRICT September 18, 2012

Budget Planning As of February 21, 2012



FY 2011-2012

Revenues

Adopted Budget* \$ 135.11

Mid-Year Triggers (\$102M) \$ (2.44)

Enrollment Fee Shortfall (\$107M) (2.51)

Property Tax Shortfall (\$41M) (0.98)

CC System Miscellaneous (\$1M) (0.02)

Total Revenue Reductions (5.95)

Net Revenues for FY 2011-2012

\$ 129.16

^{*} The Adopted Budget was reduced for a \$7.5 million workload/apportionment decrease, passed through from the State. The total FY 11-12 reduction is \$13.45 million.

RIVERSIDE COMMUNITY COLLEGE DISTRICT Page 33 of 182 Page 33 of 182

Budget Planning As of February 21, 2012



FY 2011-2012 (continued)

Ex	<u>penditures</u>	
-		

Adopted Budget \$ 142.48

Estimated Budget Savings

Salaries and Benefits \$ (2.61)

Supplies and Services (2.34)

Capital Outlay (0.28)

Total Expenditure Reductions (5.23)

Net Expenditures for FY 2011-2012 137.25

Net Current Year Estimated Surplus/(Deficit)

(8.09)13.22 Beginning Balance at July 1, 2011

Estimated Ending Balance at June 30, 2012 <u>5.13</u>

RIVERSIDE COMMUNITY COLLEGE DISTRICT Page 34 of 182

Budget Planning As of February 21, 2012



FY 2012-2013

Beginning Balance at July 1, 2012			\$ 5.13
Revenues			
Base Budget		\$ 129.16	
Restoration of prior year one-time Revenue Adjustments*	\$ 4.23		
Lottery Revenue Adjustment	(0.20)		
Prior Year Interfund Transfer from La Sierra Fund (One-Time)	(1.62)		
Total Revenue Adjustments		<u>2.41</u>	
Net Estimated Revenues for FY 2012-2013			131.57
Total Available Funds			136.70
Less, 5% Ending Balance Target			<u>(7.52</u>)
Amount Available for Expenditures			<u>\$ 129.18</u>

^{*} Governor's Proposed Budget assumes passage of tax increases in November 2012. If taxes fail to pass, the District will suffer a workload/apportionment reduction of \$6.3 million.

RIVERSIDE COMMUNITY COLLEGE DISTRICT Page 35 of 182

Budget Planning As of February 21, 2012



FY 2012-2013 (continued)

Expenditures

Base Budget \$ 142.48

Compensation Adjustments

Step/Column/Growth/Placement/
Classification \$ 0.65

Employee Benefits 1.85

FY 2007-2008 GH Payments Completed (0.34)

December 31, 2011 GH Retirees (2.43)

Net Compensation Adjustments \$ (0.27)

RIVERSIDE COMMUNITY COLLEGE DISTRICT September 18, 2012 Page 36 of 182

Budget Planning As of February 21, 2012

	•
	١.
) .
///	/
	4

FY 2012-2013 Expenditures (continued)

1 20	112-2013 L'Apenditures (continued)		
(Contracts/Agreements	0.20	
1	New Facility Operating Costs	0.12	
F	Repayment of PY Loan from La Sierra for		
	MGC and PR	0.32	
τ	Itilities	0.20	
I	Election Costs	0.30	
I	Position Adjustments	0.14	
j	Total Expenditure Adjustments		1.01
1	Net Expenditures for FY 2012-2013		143.49
	Estimated Budget Problem for FY 2012-2013		<u>\$ (14.31)</u>

RIVERSIDE COMMUNITY COLLEGE DISTRICT BUDGET OVERVIEW

ENROLLMENTS

The District's enrollment experience has been somewhat like a roller coaster ride, increasing by 57.13% between 1999-00 and 2008-09, and then declining by 16.98% over the past three years with a .98% additional decline anticipated for 2012-2013. Exhibit B shows a historical perspective of District enrollments between 1999-00 and 2012-13.

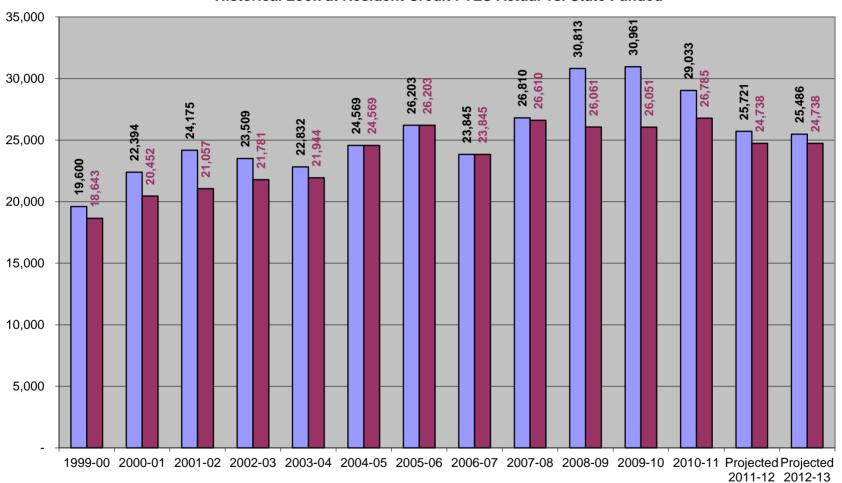
Actual enrollments have decreased in accordance with District strategy to reduce unfunded FTES to help mitigate State budget and workload reductions. The colleges had increased capacity in the courses that were offered to accommodate sustained enrollment demand. However, accommodating that enrollment demand resulted in substantial unfunded FTES between 2008-09 and 2010-11, resulting in no additional revenues to serve those students.

For fiscal 2012-2013, the District's strategy is to further reduce unfunded FTES to approximately 700. Significant enrollment risk exists in the budget adopted by the State. As noted earlier, if the November 2012 tax initiative proposed by Governor Brown – and incorporated into the State budget – fails, mid-year revenue and workload reductions will be imposed on the District. The District will be faced with a workload reduction of approximately 1,800 FTES, or 7.3%.

We will continue to monitor enrollments closely throughout 2012-13. The effect of the "Great Recession" is continuing to yield significant enrollment demand. It is hard to predict the future, but we do know that the State is moving in a manner similar to that during the economic downturn in the early 1990s by reducing funded enrollments and increasing student enrollment fees.

Riverside Community College District 2011-2013 Proposed Budget

Historical Look at Resident Credit FTES Actual vs. State Funded



■Actual ■State Funded

Exhibit B (continued)

RIVERSIDE COMMUNITY COLLEGE DISTRICT FTES ENROLLMENTS

	Actual <u>2006-07</u>	Actual <u>2007-08</u>	Actual <u>2008-09</u>	Actual <u>2009-10</u>	Actual <u>2010-11</u>	Projected <u>2011-12</u> *	Projected <u>2012-13</u> **
Total FTES	24,403.97	27,528.91	31,712.25	31,696.17	29,609.61	26,327.45	26,070.13
Resident	23,967.48	27,011.29	31,111.39	31,185.04	29,148.89	25,857.72	25,606.00
Nonresident	436.49	517.62	600.86	511.13	460.72	469.73	464.13
Resident FTES							
Credit	23,844.65	26,809.50	30,813.30	30,960.73	29,033.06	25,720.52	25,486.00
Noncredit	122.83	201.79	298.09	224.31	115.83	137.20	120.00
Nonresident FTES							
Credit	436.49	517.62	600.86	510.66	457.76	466.75	461.00
Noncredit	-	-	-	0.47	2.96	2.98	3.13
Basic Skills	2,085.43	2,133.83	2,560.82	2,410.11	2,146.02	2,325.22	2,376.61
State-Funded FTES							
Resident Credit	23,844.65	26,609.74	27,009.50	26,051.08	26,785.38	24,737.57	24,737.57
Resident Noncredit	122.83	196.47	206.49	194.30	115.83	106.97	106.97
Basic Skills	-	-	-	-	-	-	-
Unfunded Resident FTES							
Resident Credit	-	199.76	3,803.80	4,909.65	2,247.68	982.95	748.43
Resident Noncredit	-	5.32	91.60	30.01	0.00	30.23	13.03

^{*} Total Projected FTES numbers for FY 2011-2012 are based on reported amounts at P3. The final 2011-2012 Apportionment Attendance Report revisions are due to the State Chancellor's Office at the end of October 2012.

^{**} Total Projected FTES for FY 2012-2013 are based on the State's adopted budget, which is predicated upon the passage of the Govenor's Tax initiative - Schools and Local Public Safety Protection Act in November 2012. If the tax initiative fails, funded credit FTES will be reduced by 1,801.90.

Exhibit B (continued)

RIVERSIDE COMMUNITY COLLEGE DISTRICT FTES ENROLLMENTS

	Actual <u>1999-00</u>	Actual <u>2000-01</u>	Actual <u>2001-02</u>	Actual <u>2002-03</u>	Actual 2003-04	Actual <u>2004-05</u>	Actual <u>2005-06</u>
Total FTES	20,181.63	22,631.32	24,866.87	24,191.30	23,421.97	25,088.61	26,788.53
Resident	19,736.78	22,272.01	24,351.00	23,721.45	23,001.01	24,666.13	26,323.25
Nonresident	444.85	359.31	515.87	469.85	420.96	422.48	465.28
Resident FTES							
Credit	19,600.00	22,393.76	24,175.40	23,508.70	22,831.62	24,569.01	26,202.62
Noncredit	136.78	121.75	175.60	212.75	169.39	97.12	120.63
Nonresident FTES							
Credit	439.71	357.08	512.65	463.77	418.61	418.96	460.83
Noncredit	5.14	2.23	3.22	6.08	2.35	3.52	4.45
Basic Skills	807.95	1,178.36	1,483.35	1,677.91	1,639.50	1,915.66	1,948.88
State-Funded FTES							
Resident Credit	18,642.62	20,452.37	21,056.85	21,781.12	21,944.38	24,569.01	26,202.62
Resident Noncredit	132.27	121.75	129.21	154.84	159.62	97.12	120.63
Basic Skills	200.03	320.78	237.36	180.70	386.45	-	-
Unfunded Resident FTES							
Resident Credit	957.38	1,941.39	3,118.55	1,727.58	887.24	-	-
Resident Noncredit	4.51	0.00	46.39	57.91	9.77	-	-

UNRESTRICTED GENERAL FUND - RESOURCE 1000 SUMMARY

Resource 1000 includes the major operations of the District and thus will be the focus of this budget narrative. However, matters of significance in other Resources also will be noted.

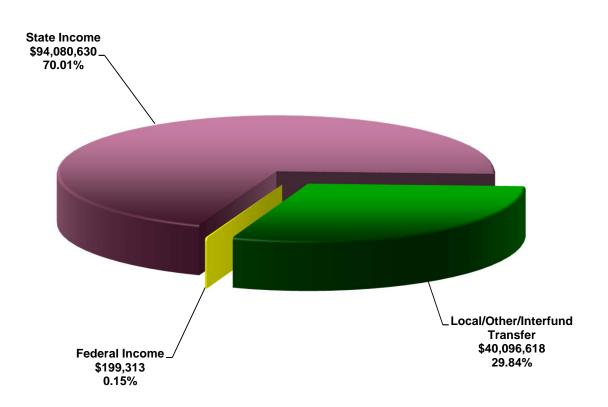
REVENUES

Resource 1000 revenues (see also Exhibit C) are projected at \$ 134.38 million for fiscal 2013. Key factors include:

1. State Funding

- **a.** COLA 0%
- **b.** Growth 0%
- **c.** Part-Time Faculty Compensation The District will receive \$.57 million...the same amount as fiscal '12.
- **d.** State general apportionment revenues have been included in the budget proposal based on the District's share of the State approved budget. However, the District faces a mid-year general apportionment reduction of \$8.24 million if the tax initiative proposed by Governor Brown, *Schools and Local Public Safety Protection Act*, is not passed by the voters in the November 2012 election. It should also be noted that if student enrollment fees and property taxes fail to materialize at the levels estimated in the State budget, any shortfall will be passed along to the District since these shortfalls are not automatically backfilled as they are for K-12 education. In FY 2011-2012, the District lost \$2.2 million because of a systemwide student enrollment fee shortfall.
- **e.** Lottery Revenue \$3.0 million, which is \$.2 million below the prior year actual level.
- **f.** Mandate Block Grant The District will receive \$.69 million for this new revenue item.
- **g.** Redevelopment Revenue The State budget assumes \$341 million in funding from the dissolved redevelopment agencies. Full, hold harmless language has been included in the State budget to protect community colleges in the event these revenues don't fully materialize.
- 2. Nonresident Tuition \$1.8 million.
- 3. Interest Income Projected at \$.15 million.
- 4. Enrollment Fee Revenue Projected at \$8.6 million ... \$.9 million over the prior year actual level to account for the impact of a fee increase from \$36 per unit to \$46 per unit. It is important to observe that the District retains only 2.0% of these funds, with the remainder becoming a part of State general revenue.
- 5. Indirect Cost Recovery Revenue Projected at \$.5 million.

Exhibit C Riverside Community College District 2012-2013 Proposed Budget Resource 1000 Revenue



■Federal Income

■State Income

■Local/Other/Interfund Transfer

UNRESTRICTED GENERAL FUND - RESOURCE 1000 SUMMARY (continued)

EXPENDITURES

Within the funds available for the 2012-2013 fiscal year, the Riverside Community College District will address the educational needs of its students and communities pursuant to its mission, goals and objectives. The 2012-2013 Resource 1000 budget reflects the following major items (Exhibit D):

1. Compensation

- **a.** Salary No increases.
- **b.** Step and column A \$.74 million increase.
- **c.** Employee Benefits An increase of \$.50 million.
- **d.** Retirement An increase to the PERS employer contribution rate from 10.923% to 11.417%. It is important to note that this rate bears watching, as does the STRS rate, due to the precipitous decline in the funded status of these plans.
- 2. California continues to struggle with ongoing budget deficits. The effect of these budget deficits have been passed through to the California Community Colleges in the form of revenue and workload reductions. In addition, our District incurs annual cost increases for the following: health and welfare benefits; salary schedule step and column movement; liability and workers' compensation; new facility operating costs; utilities; contracts; etcetera. In response, the District has taken the following actions: reduced section offerings to realize net budget reductions of \$.80 million; reduced contingency from 5% to 3%; deferred repayment of prior year interfund borrowing and current year borrowing of additional monies from the La Sierra Capital fund; significantly reduced costs in the Public Safety Education and Training program; reassigned and reallocated positions; staff layoffs; and taken steps to reduce non-contractual health care costs.
- 3. A benefit analysis was performed by Keenan and Associates on the RCCD Health Plan that is accounted for in Resource 6100 Health and Liability Self-Insurance. The results of the analysis indicate an increased liability associated with health claims. To provide for this increased liability, Keenan and Associates recommended an increase in the rate per participant to \$20,905 per year from the current rate of \$18,543 per participant per year. The impact of the increase to the general fund, \$.47 million, has been included in the FY 12-13 budget.
- 4. As recommended by the District's external audit firm, an actuarial valuation was performed on the District's exposure to general and employment liability claims that are accounted for in Resource 6100 Health and Liability Self-Insurance. The results of the actuarial valuation for past claims, in addition to recent employment liability payouts, indicate a significant increase. As a result, increased support totaling \$1.50 million has been provided to cover the estimated liability exposure.
- 5. The District engaged an actuary, as recommended by the District's external audit firm, to perform an actuarial valuation of workers' compensation liabilities. The results of the actuarial valuation indicate that the District's exposure to workers' compensation liabilities has increased

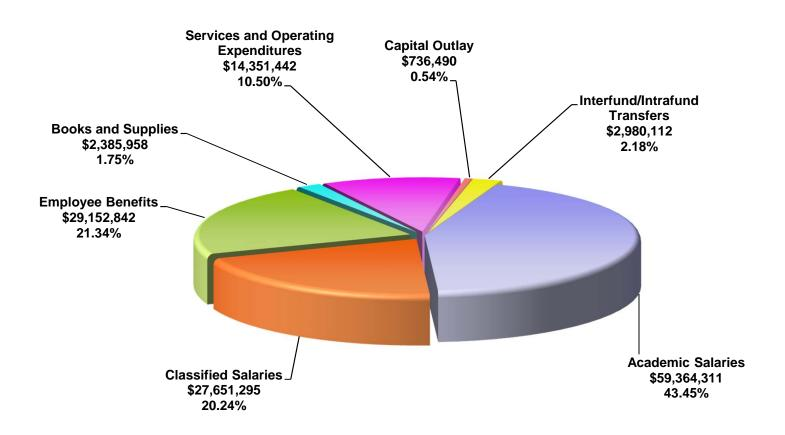
UNRESTRICTED GENERAL FUND - RESOURCE 1000 SUMMARY (continued)

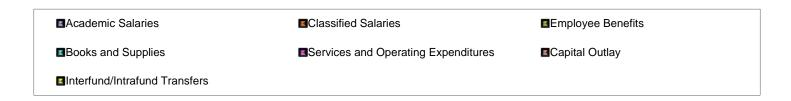
and recommend an increase to the provision for estimated claims. To provide for the increased claims liability, the workers' compensation rate was increased from 1.57% to 2.29% charged to all budgets with salary accounts.

ENDING FUND BALANCE

The District anticipates an unaudited beginning balance in Resource 1000 of \$6.81 million at July 1, 2012. The District projects an ending balance of \$4.56 million at June 30, 2013. The projected ending balance is below the Board's policy objective of a budgeted ending balance equal to at least 5.0%, of "total available funds. The 5% revenue level equals \$7.43 million. A component of the budget balancing strategies approved by the Board of Trustees for fiscal '13 was to temporarily lower the reserve requirement from 5% to 3%. A 3% reserve equals \$4.56 million. The reader is also referred to the "Looking Ahead" section later in this budget narrative.

Exhibit D Riverside Community College District 2012-2013 Proposed Budget Resource 1000 Expenditures





BUDGET ALLOCATION MODEL

Exhibit D provides an overview of the Resource 1000 expenditure budget. The proposed budget was prepared using the principles of the Budget Allocation Model (BAM). The 2012-2013 Resource 1000 budget includes the following key BAM components (please also see Exhibit E):

- 1. TOTAL AVAILABLE FUNDS (TAF) - Total Available Funds of \$141.18 million, consisting of a projected unaudited beginning balance of \$6.81 million and current year revenues of \$134.38 million. Estimated general apportionment revenues were calculated assuming base, credit full-time equivalent students (FTES) of 24,737.57 funded at \$4,564.83/FTES and noncredit FTES of 106.97 funded at \$2,744.99/FTES.
- 2. **CONTINGENCY RESERVE** - In accordance with the Board's authorization of a budgeted ending balance equal to at least 3% of TAF, \$4.56 million has been provided as component of the budget balancing strategy.
- 3. **DISTRICT INTERFUND TRANSFERS** - Historically, the District's General Operating Resource has supported various programs accounted for in other Funds and Resources.

The budget proposal includes \$.70 million of general operating fund support to backfill Resource 1190 for significant categorical program funding reductions that occurred in fiscal '10. These amounts have been allocated to the various categorical programs in Resource 1190 requiring backfill.

The following District interfund and intrafund transfers have been provided:

General Operating Resource Support

Fund 61, Resource 6100 - Health and Liability		\$ 1,500,000
Fund 11, Resource 1190 - Grants and Categorical Programs:		
Categorical Funding Reduction Backfill	\$ 699,157	
DSP&S Match	665,157	
	2	4 = 00 440

Federal Work Study 1,730,112 365,798

Fund 11, Resource 1110 - Bookstore (contractor operated) (250,000)

Total General Operating Resource Support

\$2,980,112

- 4. NEW DISTRICT AND COLLEGE PROGRAMS AND INITIATIVES - There are no new District and college programs and initiatives funded for FY 2012-13.
- 5. **SET ASIDE FOR NEW POSITIONS** - The following new position has been provided:

Moreno Valley

Spanish Instructor \$ 136,682

BUDGET ALLOCATION MODEL

(continued)

- **6. SMALL COLLEGE FACTOR** There is no Small College Factor to allocate in FY 2012-13.
- 7. **ENROLLMENT EFFICIENCY INCENTIVE** Enrollment Efficiency Incentives for prior years have been calculated, but have not been funded due to current adverse economic conditions.
- 8. OPERATING COSTS FOR NEW FACILITIES

Norco College Network Operations Center

Custodial Supplies	\$ 10,000
Maintenance Supplies	20,000
Utilities	90,000

Total Norco College Network Operations Center

120,000

9. REMAINING ALLOCATION INCREMENT/DISTRICT OFFICE/DISTRICT SUPPORT SERVICES - There is no Remaining Allocation Increment or District Office/District Support Services allocation in fiscal '13.

BUDGET ALLOCATION MODEL (continued)

10. BASE EXPENDITURE BUDGET ADJUSTMENTS - The following adjustments have been made to the colleges, District Support Services (DSS), and District Office (DO) base expenditure budgets:

Description	Moreno Valley	Norco	Riverside	DSS	DO	Total
Position reclassifications, professional growth, reassignments to/from other Resources, etc.	\$ (76,755)	\$ 121,100	\$ (487,446)	\$ (637,995)	\$ 43,853	\$ (1,037,243)
Position step and column adjustments	148,182	151,733	363,092	72,142	701	735,850
Employee benefit adjustments	42,968	89,496	147,641	223,336	(2,477)	500,964
Board of Trustees election cost	-	-	-	-	300,000	300,000
Adjustments for use of facilities, veterans services, certification fees, Return to Title IV, etc.	83,466	14,044	290,964	(60,099)	(6,682)	321,693
Budget reallocation between entities	226,912	285,866	621,980	(638,048)	(496,710)	-
Budget reduction strategy	(2,018,791)	(870,656)	(2,088,194)	11,919	4,414	(4,961,308)
Utilities	-	-	60,837	-	-	60,837
Frozen position adjustments	26,969	-	(142,685)	(71,467)	-	(187,183)
Associate Faculty / Overload / Large Lecture Budget Augmentation	315,179	(23,369)	922,853	-	-	1,214,663
Golden Handshake savings	(392,449)	(371,171)	(919,468)	(695,879)	(411,689)	(2,790,656)
Adjustments for new and existing contracts	38,237	30,622	147,972	127,077	(138,131)	205,777
TOTALS	\$ <u>(1,606,082)</u>	\$ <u>(572,335</u>)	\$ <u>(1,082,454</u>)	\$ <u>(1,669,014</u>)	\$ <u>(706,721)</u>	\$ <u>(5,636,606)</u>

Riverside Community College District Budget Allocation Model - Final Budget FY 2012-2013

Revenue

November		
Contingency from 2011-2012	\$ 5,840,447	
Decrease in Budgeted 2011-2012 Revenue	(4,320,720)	
Unspent DO 2011-2012 Expenditure Budget	1,759,969	
Unspent DSS 2011-2012 Expenditure Budget	1,737,532	
Unspent Riverside City College 2011-2012 Expenditure Budget	321,945	
Unspent Norco College 2011-2012 Expenditure Budget Unspent Moreno Valley College 2011-2012 Expenditure Budget	 935,667 531,079	
Unaudited Beginning Balance, July 1, 2012		\$ 6,805,919
Projected 2012-2013 Revenue		134,376,561
Total Available Funds (TAF)	•	141,182,480
Less, Contingency Reserve (Board Authorized at 3% or more)	(4,560,030)	
Less, District Interfund/Intrafund Transfers	(2,980,112)	
Less, New District/College Program/Initiatives	-	
Less, Operating Costs for New Facilities	(120,000)	
Set-Aside for New Positions/PT Faculty Growth	(136,682)	
		(7,796,824)
Total Available Funds for Allocation (TAFA)	:	\$ 133,385,656
Allocation Increment		
2011-2012 Base Expenditure Budget		\$ 139,022,262
2012-2013 TAFA		133,385,656
Allocation Increment	•	(5,636,606)
Less, Base Budget Adjustments	5,636,606	
Less, Small College Factor	-	
Less, Enrollment Efficiency Incentive	-	
Less, District Office/District Support Services	 -	
Less, BAM Components		5,636,606
Remaining Allocation Increment/Base Expenditure Reductions	:	\$ -

Expenditures

nditures	Moreno Valley	Norco	Riverside	DSS	DO	Total
FY 2011-2012 Base Expenditure Budget	\$ 27,212,083 \$	21,984,738 \$	64,052,059 \$	21,376,575 \$	4,396,807 \$	139,022,262
Base Budget Adjustments	(1,606,082)	(572,335)	(1,082,454)	(1,669,014)	(706,721)	(5,636,606)
New Facilities	-	120,000	-	-	-	120,000
New District/College Program/Initiatives	-	-	-	-	-	-
New Positions/PT Faculty Growth	136,682	-	-	-	-	136,682
District Office/District Support Services	-	-	-	-	-	-
Small College Factor	-	-	-	-	-	-
Enrollment Efficiency Incentive		-	-	-	-	-
Base Expenditure Budget FY 2012-2013	\$ 25,742,683 \$	21,532,403 \$	62,969,605 \$	19,707,561 \$	3,690,086 \$	133,642,338
% of Base Budget	19.26%	16.11%	47.12%	14.75%	2.76%	100.00%
\$ Increase (Decrease) to PY Base Budget	\$ (1,469,400) \$	(452,335) \$	(1,082,454) \$	(1,669,014) \$	(706,721) \$	(5,379,924)
% Increase/-Decrease to PY Base Budget	-5.40%	-2.06%	-1.69%	-7.81%	-16.07%	-3.87%

OTHER DISTRICT RESOURCES

OTHER RESOURCES

Other District "Resources" reflected in the budget are:

- 1050 Parking Restricted
- 1070 Student Health Restricted
- 1080 Community Education
- 1090 Performance Riverside
- 1110 Bookstore (Contractor Operated)
- 1120 Center for Social Justice and Civil Liberties Restricted
- 1170 Customized Solutions
- 1180 Redevelopment Pass-Thru Restricted
- 1190 Grants and Categorical Programs Restricted
- 3200 Food Services
- 3300 Child Care
- 4100 State Construction and Scheduled Maintenance
- 4130 La Sierra Capital
- 4160 General Obligation Bond Funded Capital Outlay Projects
- 4170 2010D Capital Appreciation Bonds
- 4180 2010D Build America Bonds
- 6100 Health and Liability Self-Insurance
- 6110 Workers' Compensation Self-Insured Student Federal Grants State of California Student Grants ASRCCD

Additionally, the following should be observed as regards Other District Resources:

- 1. Resource 1050, Parking The Parking Resource receives revenues from the sale of parking permits, metered parking, and parking citation fines. These revenues are used to support parking operations, maintain parking lots and support the College Safety and Police department, which receives funding from both this Resource as well as Resource 1000. The budget reflects a fee increase of \$10 per permit, per term and \$5 per permit for the summer intersession. For FY 2012-2013, personnel costs were realigned to reflect how services are delivered based on a study conducted by the Chief of Police. The proposed budget shows current year expenditures exceeding current year revenues by \$.40 million, thus reflecting an encroachment upon the reserve balance that may not be sustainable moving into fiscal '14.
- 2. Resource 1070, Student Health The Student Health Resource continues to maintain a substantial contingency reserve, reflecting total available funds of \$3.29 million and a projected ending balance of \$1.56 million, while providing increased services to students. However, additional operating costs have been added resulting in an increase of current year expenditures over current year income, thus encroaching upon the reserve balance by approximately \$.40 million. An approved increase in the Health Service fee of \$1 per unit will be assessed to students in FY 12-13. Revenue from the fee increase has been included in the budget.

OTHER DISTRICT RESOURCES

(continued)

- 3. Resource 1080, Community Education The Community Education Resource is intended to be self-supporting. It provides not-for-credit courses on a fee basis. Community Education begins the year with an accumulated deficit of \$.049 million and is anticipated to end fiscal '13 with an accumulated deficit of \$.017 million. Staff will need to monitor this Resource closely throughout fiscal '13, to ensure revenue projections are realized.
- 4. Resource 1090, Performance Riverside Performance Riverside ended fiscal '12 with a current year deficit of \$.27 million, due primarily to a precipitous decline in revenues of approximately \$.30 million versus what was planned for the year. Riverside City College staff will continue to monitor this fund closely throughout fiscal '13, as it remains under an express order that operational expenditures must remain within the resources generated.
- 5. Resource 1110, Bookstore (Contractor Operated) Resource 1110 was established to account for the bookstore operations at all three colleges. These bookstores are operated through a contract with Barnes & Noble Co. which expires in November 2012. The District conducted a request for proposal process to select a bookstore operator effective December 2012. A vendor recommendation is scheduled to go to the September Board of Trustees meeting. The budget proposal includes an interfund transfer of \$.44 million to Food Services (Resource 3200), and an intrafund transfer of \$.25 million to Resource 1000.
- 6. Resource 1120, Center for Social Justice and Civil Liberties Resource 1120 was established to account for the activities associated with operating the Center for Social Justice and Civil Liberties and is intended to be self-supporting through private donations and contributions from governmental and private grants.
- 7. **Resource 1170, Customized Solutions -** This Resource was established to isolate the financial activities of the District's Customized Solutions program. This program provides customized training for local businesses, government agencies, and non-profit organizations. The budget proposal provides for total available funds of \$.30 million and an ending balance of \$.09 million.
- 8. Resource 1180, Redevelopment Pass-Thru The Resource 1180 expenditure budget provides: consulting services relative to existing redevelopment agreements; utilities at the Riverside Community College System Office temporarily located on Alessandro Blvd.; funds to complete the Center for Social Justice and Civil Liberties facility; and funds for the Coil School for the Arts building project. In FY '12, redevelopment agencies were dissolved in the State of California thus creating uncertainty about the level of future revenues to be generated in this Resource.
- 9. Fund 1190, Grants and Categorical Programs Resource 1190 is used to record the financial activity of restricted categorical and grant funds received by the District. These funds are used to assist the District in the pursuit of objectives established in strategic planning processes.

In 2009-2010, the State reduced funding for categorical programs by 32% to 62% depending on the program. The District has provided backfill funding to the categorical

OTHER DISTRICT RESOURCES

(continued)

programs by making annual transfers from Resource 1000. In FY 2012-2013 the transfer included in the budget is \$.70 million.

- 10. Resource 3200, Food Services The Food Services Resource accounts for food service and catering activities for all three colleges. This Resource ended FY 2011-2012 with an ending reserve balance of \$9,632. The budget strategies for Moreno Valley College and Norco College included Food Service staff layoffs and a reduction in staff work hours to address the continuing financial deficits experienced at both locations. The effect of the aforementioned staffing decisions, in addition to reallocation of management staff, has been reflected in the budget proposal. Beverage products are provided by an exclusive contract with Pepsi, Inc. which expires in November 2012. The District conducted a request for proposal process to select a beverage provider effective December 1, 2012. A vendor recommendation is scheduled to go to the September Board of Trustees meeting. As mentioned previously, an interfund transfer in the amount of \$.44 million from the Bookstore (Resource 1110) is provided, up from \$.32 million in the prior year.
- 11. Resource 3300, Child Care The District operates childcare programs at Riverside City College, Moreno Valley College and the Stokoe Innovative Learning Center. A third party child care provider operates at the Stoke Innovative Learning Center. Declining Child Care enfrollment and revenues, and increasing costs at the Riverside City College location have created fiscal pressures that will require close monitoring of this resource throughout the year.
- 12. Resource 4100, State Construction and Scheduled Maintenance Historically, Resource 4100 has included the State Construction, Scheduled Maintenance and Hazardous Substances budgets. The State eliminated Scheduled Maintenance and Hazardous Substances funding for fiscal years 2009-2010 through 2012-2013. The budget proposal includes \$.14 million and \$12.7 million for completion of the RCC Nursing Sciences Building and for the MVC Student Services and Administration Building, respectively.
- 13. Resource 4130, La Sierra Capital This Resource has loaned the general fund a total of \$7.01 million over the past several years to pre-fund savings resulting from an early retirement offer; forgive the Major Gifts Campaign debt owed by the RCCD Foundation; fund Performance Riverside's accumulated deficit; and to provide budget assistance to the general fund. A total of \$.68 million has been repaid to date, leaving a remaining balance owed from the general fund of \$6.3 million. The remaining balance is anticipated to be repaid in the future.
- 14. Resource 4160, General Obligation Bond Funded Capital Outlay Projects This Resource was established to account for funds derived from the issuance of Measure C general obligation bonds and the expenditure of funds related to Board approved Measure C capital outlay projects (see Exhibit F).
- 15. Resource 4170, 2010D Capital Appreciation Bonds This fund was established to account for the capital appreciation bond proceeds derived from the Series 2010D issuance of

OTHER DISTRICT RESOURCES

(continued)

Measure C general obligation bonds and the expenditure of funds related to Board approved Measure C capital outlay projects (see Exhibit F).

- 16. Resource 4180, 2010D Build America Bonds This fund was established to account for the Build America Bonds proceeds derived from the Series 2010D issuance of Measure C general obligation bonds and the expenditure of funds related to Board approved Measure C capital outlay projects (see Exhibit F). Build America Bonds were authorized as part of the American Recovery and Reinvestment Act of 2009. The District receives cash subsidies from the United States Treasury equal to 35% of the annual interest payable on these bonds, effectively lowering the cost of borrowing.
- 17. Resource 6100, Health and Liability Self-Insurance This Resource is used to account for the District's self-insured indemnity health and liability programs. The indemnity program continues to experience increases in claims. As mentioned earlier in this narrative, a benefits analysis was performed by Keenan and Associates to evaluate claims liabilities and recommend a sufficient funding to provide coverage for the claims. As a result of the analysis, Keenan and Associates recommended increasing our provision for estimated claims as well as an increase to the rate assessed for each participating employee from \$18,543 to \$20,905, an increase of 12.67%. The increased estimated claims liability and increased health plan rates have been included in the budget proposal.

Also as mentioned earlier in this narrative, the District engaged an actuary to perform an actuarial valuation of general and employment liabilities. The results of the actuarial valuation indicate that the District's exposure to general and employment liabilities has increased and recommend an increase to the provision for estimated claims. An increased interfund transfer in the amount of \$1.5 million from the general fund has been included in the budget to provide coverage for the increased claims.

An adequate contingency reserve has been provided to meet unexpected future self-insured health and liability claims.

18. Resource 6110, Workers' Compensation Self-Insurance - This Resource is used to account for the District's self-insured workers' compensation program. As previously mentioned in this narrative, the District engaged an actuary to perform an actuarial valuation of workers' compensation liabilities. The results of the actuarial valuation indicate that the District's exposure to workers' compensation liabilities has increased and recommend an increase to the provision for estimated claims which necessitates an increase in the workers' compensation rate charged to all budgets with salary accounts. The workers' compensation rate has increased from 1.57% to 2.29% for fiscal '13.

An adequate contingency reserve has been provided to meet unexpected future self-insured workers' compensation claims.

19. Student Federal Grants and State of California Student Grants - These funds are used to report the receipt and distribution of various student grant programs.

Exhibit F

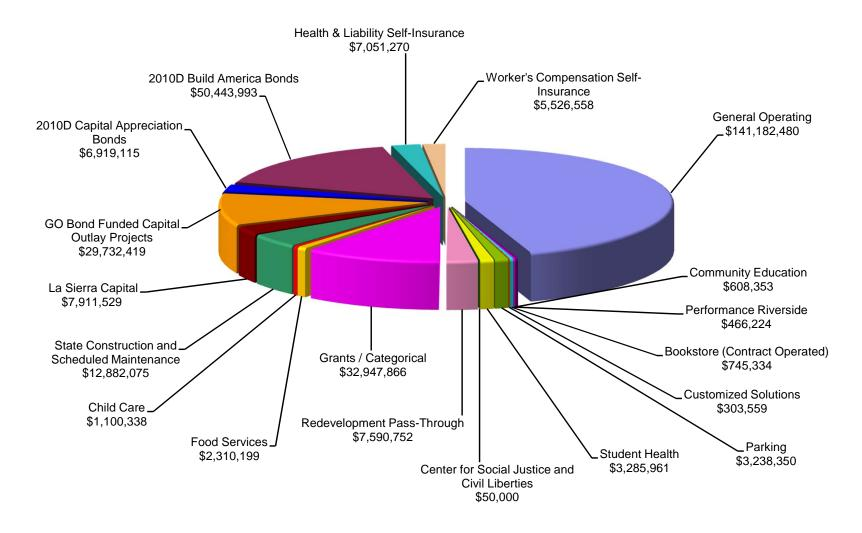
Riverside Community College District 2012-2013 Final Budget Measure C Projects - (Resources 4160, 4170 and 4180)

Project Description	District	Riverside	Norco	Moreno Valley	Total
Future Projects - Feasibility/Planning/Mgmt	\$ 66,651	\$ 595,336	\$ 229,323	\$ 238,360	\$ 1,129,670
District Network Upgrades	7,887	-	-	-	7,887
Nursing/Sciences Building	-	2,256,501	-	-	2,256,501
Scheduled Maintenance	141,237	676,672	178,447	531,720	1,528,076
Student Acadmic Services	-	-	-	2,926,449	2,926,449
Wheelock Gym Seismic Retrofit	-	425,006	-	-	425,006
Food Services Remodel Project	-	-	-	4,729	4,729
Learning Gateway Building	-	-	-	176,219	176,219
Student Support Center	-	-	41,001	-	41,001
Network Operations Centers	-	-	9,667,728	2,928,449	12,596,177
Aquatics Project	-	209,806	-	-	209,806
Soccer Field	-	-	25,659	-	25,659
Quad Basement Remodel	-	114,559	-	-	114,559
March Dental Education Center	-	-	-	53,899	53,899
ADA Transition Plan	5,417,030	-	-	-	5,417,030
Norco Secondary Effects	-	-	2,091,399	-	2,091,399
Utility Infrastructure	5,481,051	-	-	-	5,481,051
Moreno Valley Science Laboratories Remodel	-	-	-	312,240	312,240
Ben Clark Public Safety Training Center Status Project	-	-	-	31,375	31,375
Alumni Carriage House	35,771	-	-	-	35,771
IT Audit	4,371,514	-	-	-	4,371,514
Culinary Arts / District Office Building	15,173,934	15,173,933	-	-	30,347,867
Electronic Contract Document Storage	2,950	26,350	10,150	10,550	50,000
2010 IPP / FPP	20,650	184,450	71,050	73,850	350,000
District Design Standards	55,021	-	-	-	55,021
Student Services Workforce Building	-	27,730,875	-	-	27,730,875
Master Plan Update	-	-	130,000	82,425	212,425
Swing Space Market Street	229,433	-	-	-	229,433
Ground Water Monitoring Wells	-	-	35,076	-	35,076
Project Contingency	6,953,946	-	-	-	6,953,946
Program Reserve	4,310,463	-	-	-	4,310,463
Emergency Phones	-	-	-	169,621	169,621
Visual and Performing Arts	-	-	17,100	-	17,100
Physicians Assistant Remodel	-	-	-	112,280	112,280
Audio Visual	-	-	-	200,000	200,000
Mechanical Upgrades	-	-	-	875,000	875,000
Coil School for the Arts	25,736,076	-	-	· -	25,736,076
Lovekin Parking/Tennis Project	· · · · · · · · · · · · · · · · · · ·	3,378,125	-	-	3,378,125
West Side Food Services	-	891,000	-	-	891,000
Energy Self Generation Incentive Program			1,000		1,000
Totals	\$ 68,003,614	\$ 51,662,613	\$ 12,497,933	\$ 8,727,166	\$ 140,891,326
Amount to be Funded from Future Measure C Issuance					(54,583,984)
Total Expenditure Budget					\$ 86,307,342

BUDGET SUMMARY

Exhibit G presents the total RCCD budget proposal for FY 2012-13 in graphical and schematic formats to provide the reader with a good sense of the scale and scope of the District's total budget for fiscal '13.

Exhibit G Riverside Community College District 2012-2013 Proposed Budget Total Available Funds



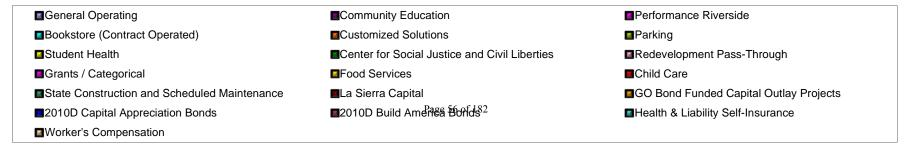
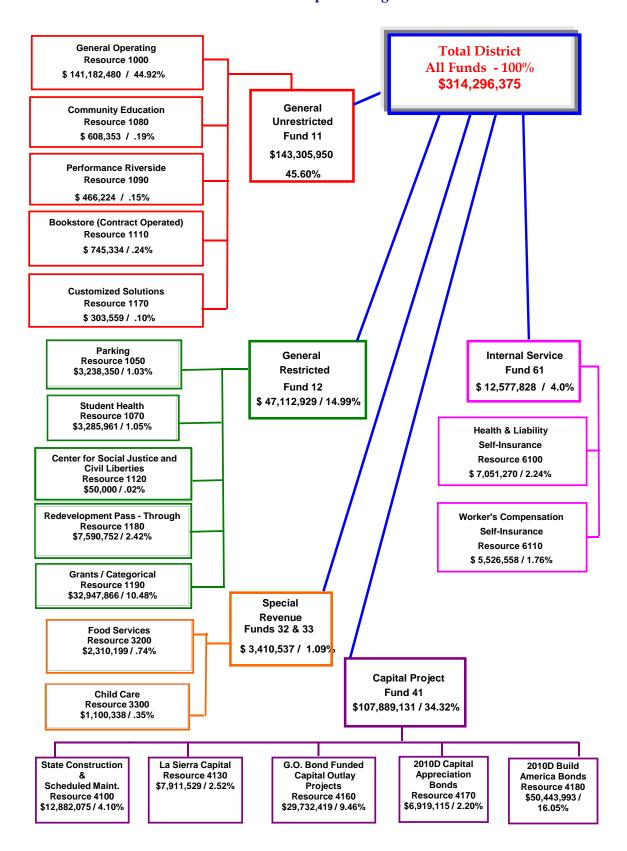


Exhibit G (continued)

Riverside Community College District Fund Schematic - Total Available Funds 2012-2013 Proposed Budget



RIVERSIDE COMMUNITY COLLEGE DISTRICT FUND / ACCOUNT SUMMARY - TOTAL AVAILABLE FUNDS 2012-2013

Fund / Resource		lopted Budget 2011-2012	Final Budget <u>2012-2013</u>	
General F	unds			
<u>Unrestri</u>	cted - Fund 11			
Resour	<u>ce</u>			
1000	General Operating	\$ 148,323,577	\$	141,182,480
1080	Community Education	783,077		608,353
1090	Performance Riverside	846,666		466,224
1110	Bookstore (Contract-Operated)	543,128		745,334
1170	Customized Solutions	 273,949		303,559
	Total Unrestricted General Funds	 150,770,397		143,305,950
Restricte Resour	<u>ed - Fund 12</u> <u>ce</u>			
1050	Parking	2,916,824		3,238,350
1070	Student Health	3,689,522		3,285,961
1120	Center for Social Justice and Civil Liberties	-		50,000
1180	Redevelopment Pass-Through	10,847,665		7,590,752
1190	Grants and Categorical Programs	 28,179,849		32,947,866
	Total Restricted General Funds	 45,633,860		47,112,929
	Total General Funds	 196,404,257		190,418,879
<u>Special Ro</u> <u>Resour</u>	evenue - Funds 32 & 33 ce			
3200	Food Services	2,245,980		2,310,199
3300	Child Care	 1,153,083		1,100,338
	Total Special Revenue Funds	 3,399,063		3,410,537

RIVERSIDE COMMUNITY COLLEGE DISTRICT FUND / ACCOUNT SUMMARY - TOTAL AVAILABLE FUNDS 2012-2013

Fund / Resourc	<u>e</u>	Adopted Budget 2011-2012	Final Budget 2012-2013
Capital Pro	ojects - Fund 41 ce		
4100	State Construction & Scheduled Maintenance	9,905,601	12,882,075
4120	Non-State Funded Capital Outlay Projects	559	-
4130	La Sierra Capital	9,620,713	7,911,529
4160	General Obligation Bond Funded Capital Outlay	32,888,389	29,732,419
4170	2010D Capital Appreciation Bonds	7,410,458	6,919,115
4180	2010D Build America Bonds	83,453,092	50,443,993
	Total Capital Projects Funds	143,278,812	107,889,131
Internal Se Resoure	ervice - Fund 61 ce		
6100	Health and Liability Self-Insurance	7,083,132	7,051,270
6110	Workers Compensation Self Insurance	4,906,198	5,526,558
	Total Internal Service Funds	11,989,330	12,577,828
	Total District Funds	\$ 355,071,462	\$ 314,296,37 <u>5</u>
	Expendable Trust and Agency		
Student Fi	nancial Aid Accounts		
	Student Federal Grants	\$ 49,337,725	\$ 51,739,010
	State of California Student Grants	2,000,000	2,030,000
	Total Student Financial Aid Accounts	51,337,725	53,769,010
Other Acc	<u>ount</u>		
	Associated Students of RCCD	1,694,561	1,498,614
	Total Expendable Trust and Agency	\$ 53,032,286	\$ 55,267,624
	Grand Total	\$ 408,103,748	\$ 369,563,999

As the annual budget is critical to the achievement of the missions, long-range goals and objectives of RCCD and its three colleges, it is imperative that the budget process provide a glimpse of the financial future. Each year we do this by closing our budget narrative with a section entitled "Looking Ahead.

We are now entering the fifth year of significant economic decline. It has left the private sector and all levels of government battered and bruised. The economy, globally, is like a slow moving train wreck, and there is little evidence that it is being brought to a halt. In particular, the California State Budget is in serious disrepair. In fact, one has to wonder just what it will take to effect repair, since the foundation thereof is now composed of a wall of debt, a diminishing set of one-time solutions, and a never-ending stream of specious assumptions, as well as a fair measure of smoke and mirrors. The near term outlook in that regard is decidedly gloomy, and economic recovery seems at least three-to-five years off, if not until the next decade.

The FY 2012-2013 State Budget presents the District with a complex budget, and the complexities are still coming to light. Unfortunately, a wide variety of scenarios are emerging, and they will play out over the course of the fiscal year, thus making it virtually impossible to predict the outcome. The major variables are:

- 1. Redevelopment \$341 million in redevelopment funds has replaced State general fund money in the CCC budget for fiscal 2013. For RCCD, the share is a little over \$8 million. The question is will these funds actually materialize? There may be an optimist out there somewhere, but most do not believe redevelopment funds will be realized at the level budgeted by the State. Fortunately, the State has promised to backfill any shortfalls. However, one has to be concerned about the State's ability to fulfill that promise given its precarious revenue outlook.
- 2. Student Enrollment Fees There was a substantial shortfall in this revenue category in fiscal 2012 due to an under-estimation of student utilization of BOG waivers. The State has made a significant move to address this matter for FY 2012-2013, but whether that will be sufficient remains to be seen. And, if a shortfall materializes, the State is unlikely to have the ability to backfill, as was the case last year.
- 3. **Property Tax Revenue -** Not much needs to be said here. The amount budgeted by the State for the CCC seems reasonable, but a shortfall could occur. The greater risk could be in 2013-2014 should there be a substantial release of foreclosed properties by the banks which in turn might further depress the real estate market.
- 4. State Revenue Picture Revenue projections embedded in the State budget appear cautiously optimistic. A significant revenue item capital gains revenue from the Facebook IPO has proven to be a disappointment, and perhaps a significant one. With an economy that could...along with those of the U.S., Europe and Japan...move into a recession, State tax revenue projections in general could become an even bigger problem.
- 5. Tax Proposals Last, but certainly not least, are the tax proposals which will appear on the November ballot. Proposition 30 proposed by the Governor. If it fails, RCCD will be looking at a mid-year "base" cut of some \$8 million if budget reduction triggers, which are part of the State Budget, are actually pulled. And, even if the tax proposal passes, budgetary relief is uncertain. In FY 2012-2013, most of the additional revenue would be used to buy down deferrals, with \$50 million set aside for growth. However, with respect to this growth funding, at

the time of this writing, some "strings" relative to use of the revenues have appeared, though their meaning is not yet known. Of even greater concern is that the Legislative Analyst's Office (LAO) has projected that revenues budgeted for the Education Protection Account, in which revenues from increased tax rates would be deposited, may be over-estimated by as much as 25%. If the LAO is right, then we could see a budget cut nearly as high as that which would be experienced if the tax proposal fails...but in this instance, we would not be apprised of this reduction until the last two months of the fiscal year. Finally, we don't know how the State will choose to allocate any additional funds in future years. Will some or all be used to buy down deferrals? Will some be restricted to the Student Success Initiative? Will COLA and/or growth be provided? Will there even be money to allocate? We simply don't know. However, we do know that these funds would be of limited duration (see Exhibit H). Thus, in this regard we would have to be concerned about whether the State Budget problem has been fixed by the time the increased tax rates have run their course. In essence, should one treat these funds as one-time monies occurring on an annual basis for a brief period of time, or as base revenues? That is clearly an important but difficult choice.

Making the situation more complex is the inclusion of another tax initiative on the November ballot, Proposition 38. This initiative is also discussed in Exhibit H. Simply stated, if it passes, it would benefit K-12 education, but community colleges would be left on the outside looking in. And, if both Propositions pass, the one with the higher approval will prevail. If that is Proposition 38, then the CCC would face the same budget trigger as though Proposition 30 failed.

Against this environment, RCCD confronts several internal constraints. They include the following:

- a. We have already had to address some \$60 million in the way of budget problems on a budget base in our major operating fund (i.e., Resource 1000) that sat at about \$150 million when the Great Recession began. That's 40%. That's huge! Thus, most of those budget solutions available to us have already been deployed. We have for the first time engaged in budget-related layoffs. We are, in a sense, painted into a budget corner, which is made more difficult by the fact that some 85% of our Resource 1000 expenditure budget is directed towards compensation, with the remaining 15% much more fixed in nature than the non-compensation component of budgets in the past. Thus, we are increasingly losing, if we haven't already lost, our budget flexibility. The erosion here has been chronicled in prior "editions of" "Looking Ahead" over the past few years (See Exhibit I).
- **b.** Other Resources Resource 1000, our major operating fund, is not the only Resource under severe financial pressure. We're facing emerging constraints in all other areas, due to direct and indirect factors...and problems here have an insidious way of bouncing back to the detriment of Resource 1000.
- c. The District budget plan provides for a 3.0% reserve at year end. This level is not only 60% of the desired level, it is of little comfort when considering the magnitude of prevailing conditions.

- d. The District has created its own version of a wall of debt, something that must be addressed in the future. Drawing down reserves below the prescribed 5.0% level means that funding (\$3-\$4 million) must be targeted in that direction as reserve restoration at some future point. Loans (\$6.33 million from Resource 4130, the La Sierra Fund) must be repaid. And, a lingering structural deficit must be addressed and eventually eliminated.
- e. The District will confront a \$7-\$8 million budget problem, regardless of how the Governor's tax proposal fares, as it looks into fiscal 2014. Part of this relates to coverage of base expenditures supported by one-time funds in FY 2012-2013. The remainder is derived from the so-called "automatic" pilots (e.g., State unemployment, employer contributions to pensions, etcetera). This is not a pleasant thought given the stormy budget seas we must traverse in the 2012-2013 fiscal year.

To close this year's edition of "Looking Ahead," we repeat a modestly revised version of the words written last year for they remain pertinent:

"Obviously, this is not pleasant reading. Obviously, none of us are engaged in this great undertaking of community college education to tear it down through negative budget actions year after year. As we proceed, we must thus keep three things in mind. First, we must not engage in internal budget warfare...and needless and harmful skirmishing is now evident.

Second, we must look down the road. What's our plan? Do we remain in reactive mode, trying to withstand the slam of each year's budgetary storm to then merely fight again from an increasingly inferior position in the following year? Or do we engage in bold deliberation about where we are headed and what kind of organization we wish to become? In essence, here, we must address how we can best serve our students and communities over the next five-to-ten years given prevailing conditions, and conditions over which, at the moment, we seemingly have little control.

Finally and directly related to the deliberation mentioned above, we must look the future squarely in the face and ask whether our mission will be fundamentally altered. We're seeing discussions at the State level about who we will serve, what courses we will offer, higher enrollment fees and more. The State wants more from us (e.g., the Student Success Initiative), while it

concurrently obliterates the CCC budget, which was already one of the worst funded community college systems in the U.S. when the Great Recession began.

Will we now become emaciated versions of our former selves? Will we become "State-assisted" institutions, as we've already seen in the UC and CSU? Will we at RCCD and/or the CCC experience significant restructuring, voluntarily or otherwise, where our colleges bear little resemblance to what they once were? How do we become masters of our destiny in this kind of environment? The State is bringing up questions in a reactive mode, spurred on by its effort to resolve its never-ending budget crisis. Little thought seems to be given to what the true role of the community colleges should be in terms of workforce and community development and the

education of our young people who are coming out in droves from our high schools underprepared.

The State tends to go with "one size fits all" solutions. That's not good enough. That doesn't ensure that community college districts can be responsive to the needs of their communities. So, how do we seize the high ground to ensure that the residents of our District have the kind of community college education that they truly need and want? That may soon become THE question."

In this regard, we must recognize that the State will do whatever it must to survive. And here we speak of State government, not of the State as a people. One only has to look at the elimination of redevelopment, the funding of community colleges and the threat of three week closures in K-12 to see the kinds of choices the State is making. And perhaps better than most, California is becoming highly skilled at kicking the proverbial can down the road. Unfortunately, sooner or later, what must end will end, and at the rate the State is going, it may end badly.

For RCCD, our only recourse is to grab onto our destiny and define our future. Strategies henceforth cannot simply be designed to yield the institution of 2008 once the economic dust settles. The world will have passed by that institution. What we must define is the institution of the 2020's, and that's not easily done. As one example, technological change is moving at an ever faster pace. How will that affect what we will do in the next decade? How will we be financed...and at what level? Will we face more or less State control? There are many such questions where the answers are not only presently unknown, but where perhaps we don't even know how to frame the questions; nonetheless, we must chart our course, carefully and wisely, for RCCD will be exceedingly important to the residents and economy of our District in coming years. Failure, here, is simply not an option.

To this end, RCCD is undertaking a strategic planning initiative through which it will reassess its assumptions about external conditions through an environmental scan. Our previous plan involved a multi-campus college, whereas we are now a multi-college district. The future looked bright in terms of growth and funding, but these conditions have changed, significantly so, and in ways that exceed what then would have been our worst nightmares. This planning initiative will peer into the future to grapple with the threats and opportunities before us. Concurrently, it will force us to look inward at our strengths and weaknesses. We will look at all of this in FY 2012-2013 so that we can determine the best path to follow in meeting our ultimate objective, transforming people with knowledge. When the community college came on the scene, it represented something brand new in terms of educational opportunity. It was an innovative and bold initiative. RCCD, with its storied history, was a leader in showing the way. We need to again assume the mantle of leadership in showing the way to the next stage of the evolution of community college education.



Date: August 27, 2012 (version 3.0)

To: Interested Parties

From: Scott Lay, President and CEO

Re: Propositions 30 and 38

As our colleges reconvene for another year of providing our citizens the skills and knowledge necessary for a strong California, our office is receiving a lot of questions about the impact of Proposition 30 and Proposition 38 on community colleges. There remains a great deal of confusion and the campaign season will likely only heighten it.

The League has taken a support position on Prop. 30 and is neutral on Prop. 38.

As with all state ballot measures, both measures require a simple majority (50% + 1 vote) for voter approval. However, under the California Constitution and language in the measures, only the one with the greatest number of votes will take effect, even if both receive a majority.

In this analysis, I use revenue estimates of the Legislative Analyst's Office available at: http://www.lao.ca.gov/handouts/state admin/2012/Prop 30 31 38 39 Aug 8 12.pdf

Proposition 30: Temporary Taxes to Fund Education. Guaranteed Local Public Safety Funding. Initiative Constitutional Amendment.

Sponsor: Governor Jerry Brown

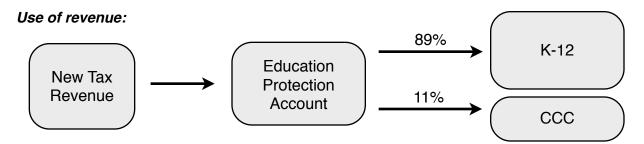
Tax provision(s):

- Raises the state's sales tax by 0.25% (one-quarter cent) from January 1, 2013-December 31, 2016.
- Raises marginal personal income tax rates on filers making over \$250,000 (joint filers earning \$500,000) in a progressive manner by 1% to 3% for tax years 2012 through 2018.

Revenue estimate (in millions):

- 2011-12: \$2,816
- 2012-13: \$4,872
- 2013-14: \$5,671
- 2014-15: \$6,098
- 2015-16: \$6,402
- 2016-17: \$5,977
- 2017-18: \$5,434
- 2018-19: \$2,216

The revenue projections from the increase in marginal rates of personal income could deviate significantly due to underlying economic factors and particularly the earnings of high-income individuals.



Effect on Proposition 98:

All of the money generated by Proposition 30's temporary tax increase <u>would count</u> toward the Proposition 98 guarantee. This has two effects:

- the new tax revenue increases the existing Prop. 98 funding guarantee for schools and community colleges over the duration of the taxes; and
- the revenue distributed through the Education Protection Account is attributable to the state's required funding to Prop. 98, "freeing up" state general funds for other state programs and debt retirement.

In 2012-13, the budget provides \$2.9 billion in additional Proposition 98 funding as a result of the revenue raised by Proposition 30.

The "Triggers"

The budget adopted by the Legislature provides that, if Proposition 30 fails, both the new funding provided by the measure and an additional amount ("the trigger") will be cut from both K-12 and community colleges for a total of \$5.4 billion. This deeper cut is made possible by shifting \$2.6 billion in general obligation bond payments into the calculation for the existing Prop. 98 funding guarantee, which has the effect of underfunding the guarantee without a suspension that requires a two-thirds vote.

For more information on the measure's impact on community colleges, see the side-by-side chart at the end of this memo.

Proposition 38: Tax to Fund Education and Early Childhood Programs. Initiative Statute.

Sponsor: Molly Munger

Tax provision(s):

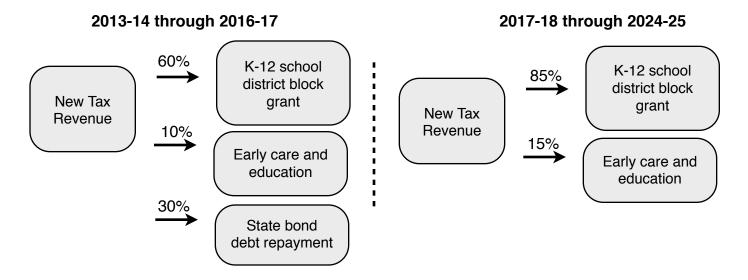
• Increases marginal personal income tax rates on filers making over \$7,316 (\$14,642 for joint filers) in a progressive manner by 0.4% - 2.2% for tax years 2013 through 2024.

Revenue estimate (in millions):

- 2012-13: \$5,596
- 2013-14: \$9,903
- 2014-15: \$10,663
- 2015-16: \$11,256
- 2016-17: \$11,817
- · 2017-18: \$12.414
- 2018-19 through 2024-25: increasing amounts, depending on economic factors

As with Proposition 30, the revenue projections from the increase in marginal rates of personal income could deviate significantly due to underlying economic factors and particularly the earnings of high-income individuals.

Use of revenue:



Effect on Proposition 98:

Proposition 38's new revenues <u>would not</u> count toward the Proposition 98 guarantee. This has two effects:

- the new tax revenue does not affect the Proposition 98 guarantee, meaning that the funding is "on top of" the existing guarantee for the programs that receive money through Proposition 38; and
- the state may not "count" the revenue that K-12 districts receive through Proposition 38 toward the Proposition 98 minimum funding guarantee; consequently, community colleges will not be able to receive our usual 11% share because the Prop. 38 K-12 funds are technically not Proposition 98 funds.

Proposition 38 would provide \$3 billion in state budgetary relief from 2013-14 through 2016-17 by funding state general obligation bond payments otherwise payable by the general fund. However, unless the Legislature votes to suspend Proposition 98, the state will likely need to seek additional budget cuts or tax revenues to close the state's structural budget shortfall. While the size of the out-year budget deficits are in dispute and are highly variable based on the state's economic recovery, they likely would exceed the \$3 billion provided by Proposition 38 in each of the operative years of the debt payment backfill.

Direct Funding Impact on Community Colleges of Proposition 30 and Proposition 38

	With No Ballot Measure	Proposition 30	Proposition 38
2012-13	-\$338.6 million (base)*	\$209.9 million (base)	-\$338.6 million (base)***
2013-14 and beyond	likely at least -\$338.6 million**	at least \$209.9 million (base)	likely at least -\$338.6 million**

^{*} In addition to the \$338.6 million base reduction, \$209.9 million in new funds provided in the 2012-13 budget would be eliminated for a total "trigger cut" of \$548.5 million.

District-specific information on the impact of the ballot measures passing is available at:

www.ccleague.org/budget

For questions, contact Scott Lay (scottlay@ccleague.org) or Theresa Tena (ttena@ccleague.org) at (916) 444-8641.

^{**} Because the Proposition 98 guarantee for 2012-13 would be reduced by the trigger cuts, the 2013-14 future community college budgets would be built on this lower amount unless the Legislature overappropriates Proposition 98 or provides a significantly larger share of the K-14 guarantee to community colleges.

^{***} Although Proposition 38 has no direct impact on community colleges, if it passes with more votes than Proposition 30, then the trigger cuts for community colleges (and K-12, UC and CSU) take effect pursuant to the 2012-13 budget act.

As the annual budget is critical to the achievement of the District's mission and long-range goals and objectives, it is important that the budget process provide a glimpse of the District's financial future. At this point, although'07 prospects seem relatively bright, the fiscal horizon thereafter is somewhat clouded. This is primarily due to the State's continuing structural deficit, systemwide enrollment difficulties and Prop 98 projections which indicate that community college funding will be significantly below levels necessary to meet enrollment demand over both the short and long term.

In terms of the District's internal operating environment, a number of potential issues are in the offing for the 2007-2008 fiscal year. They include:

- The financial condition of STRS and the implications thereof for required employer contributions.
- Rising energy costs.
- Funding requirements associated with our evolution to a 3-college district.
- Resource competition which is leading to projections that it will be difficult for the CCC to be funded beyond COLA and Growth.
- Enrollment uncertainty which could result in the District receiving at best only a COLA augmentation.

Additionally, 2006-07 will again be a critical year in terms of the District's strategic planning efforts, especially as regards Measure C. Facility projects on the proverbial table now have been in the queue for some time. Thus, "what comes next" will require significant attention. Critical, here, will be the vote on the State capital outlay bond in November. This question must also be addressed in a very dynamic environment where such matters as assessed valuations, interest rates, State capital outlay funding, growth and equalization funding, enrollment demand, institutional capacity and Prop 39 general obligation bond requirements all have an effect. It will be exceedingly important, then, that we ensure that our expenditure base is aligned with our revenue outlook both now and in the future.

As the annual budget is critical to the achievement of the District's mission and long-range goals and objectives, it is important that the budget process provide a glimpse of the District's financial future. At this point, although '08 seems relatively stable, the fiscal horizon thereafter is somewhat clouded. This is primarily due to the State's continuing structural deficit, systemwide enrollment uncertainties and Prop 98 projections which indicate that community college funding will be significantly below levels necessary to meet enrollment demand over both the short and long term.

In terms of the District's internal operating environment, a number of potential issues are in the offing for the 2008-2009 fiscal year. They include:

- The financial condition of STRS and the implications thereof for required employer contributions.
- Rising energy costs.
- Economic uncertainties surrounding the collapse of the housing market and subprime lending industry.
- Funding requirements associated with our evolution to a 3-college district.
- Impact of bargaining unit negotiations.
- Resource competition which is leading to projections that it will be difficult for the CCC to be funded beyond COLA and Growth.
- Funding softness as we emerge from "stability".

Fiscal 2007-08 will again be an important year in terms of the District's strategic planning efforts as we transition to three separate colleges. Critical to this effort will be the completion of the Educational and Facilities Masterplans and their integration into planning processes. Also, a number of significant facility projects are at crucial stages of development ... Alvord Learning Center, RSA, Moreno Valley Health Sciences, Ben Clark Training Center, Moreno Valley Phase III, Norco Student Success Building, Aquatics Complex... and will require substantial attention... to assure a successful outcome, both programmatically and financially. Additionally, we will devote significant effort developing a new budget allocation model and a mid-range financial model, integrated with our strategic planning efforts, to ensure that resources are distributed in a manner that best serves the needs of our students in a three-college District. Critical in these efforts will be ensuring that our expenditure base is aligned with our revenue outlook both now and in the future.

As the annual budget is critical to the achievement of the District's mission and long-range goals and objectives, it is important that the budget process provides a glimpse of the District's financial future. At the time of this writing, the fiscal horizon is quite clouded.

Whereas the District has had excellent financial stewardship in the past, it would appear that we are about to be severely tested. Our resources at present allow the District to enter this period of economic uncertainty in a reasonably strong position. However, as we have noted for over a year, fiscal 2008-09 would be tight in a financial sense. Moreover, we have warned that 2009-10 would likely be quite difficult and that it was the year about which we should be most concerned. We've also noted that in the current budget development process, we're effectively budgeting FY 2009-10.

As noted earlier in the budget narrative, we are budgeting a \$12.6 million ending balance for fiscal '09. While this figure exceeds the Board's 5% requirement of \$8.9 million, it is important to observe that it might spare significant reductions in fiscal '10. Even at that, we confront several substantial risks;

- A possible property tax shortfall in FY '09 and possibly for a year or two thereafter. We estimate the District risk at \$.7 \$1.2 million for this fiscal year.
- We could see an increase in employer and/or employee contributions to STRS and PERS to offset stock market losses. STRS was already having some difficulty prior to the recent market crash.
- There very well could be a current year budget cut of as much as 5%. Should this occur, it would effectively eliminate 70% of our projected ending balance, thus putting significant pressure on the 2009-10 budget. This would also place us on the State Chancellor's "watch list," although we might be in good company.
- The 2009-10 State budget outlook is rather grim. The one time solutions and gimmicks used for 2008-09 must be replaced by other funding. Current year revenues are already below projections. This will cause current year problems some of which will likely carry over into 2009-10. And the 2009-10 State revenue picture also seems rather grim. For those who were around, the budgets allocated in the early 90s might serve as a guide for what we'll see in the immediate future ... no COLAs, reductions in funded FTES, no instructional equipment and scheduled maintenance funding and we had to deal with annual property tax shortfalls.
- We very well could see a substantial hike in the enrollment fee. Such action has been commonplace in difficult budget times. It generates some revenue while reducing demand for State resources.

• The longer the economic and structural State budget issues persist, the more difficult the financial outlook. We already know that we will have facilities coming on line (Student Success at Norco and Nursing/Science at Riverside). There is a need for enrollment growth at Ben Clark. The compressed calendar will be phased out. We must address GASB 45 requirements. And there will be additional issues which will have a financial impact.

In sum, the above is not pleasant reading. However, the District got through Proposition 13. It got through the early 90s. It will get through this period as well. We'll continue to align our expenditure base with our revenue outlook, and in so doing, we will, as in the past, move forward with strategic thinking so that we are well prepared for the challenges that most assuredly will come as we move into the next decade of this still new century.

As the annual budget is critical to the achievement of the District's mission and longrange goals and objectives, it is important that the budget process provides a glimpse of the District's financial future. At the time of this writing, the fiscal horizon is quite clouded.

Whereas the District has had excellent financial stewardship in the past, we are now being severely tested. The District entered this period of economic uncertainty in a reasonably strong position. However, as we had observed for over a year, fiscal 2008-09 would be tight in a financial sense. Moreover, we knew that 2009-10 would likely be quite difficult. All of this has come to pass. From the beginning, the 2008-09 State Budget was in a state of flux, with deficit projections increasing rapidly and substantially from one point in time to another. The 2009-10 State Budget was enacted in February 2009, the first time in years that the budget was in place prior to the advent of the new fiscal year. However, it too had ran aground within weeks, with substantive revision enacted in July.

Now, we have a State Budget that's built on a shaky foundation, with some 15% derived from one-time revenue sources and budget gimmickry. And that assumes that the State's revenue projections will be realized. Furthermore, the prognosis for both the State and national economies remains exceedingly uncertain. By most accounts, if there is a recovery looming on the horizon, it will range from barely perceptible to exceedingly modest in comparison to recoveries over the past several decades.

Some fiscal threats which must be recognized relative to 2009-10 and 2010-11 are:

- **Restoration:** The CCC has accounted for \$26 million of a possible \$37 million in outstanding restoration. If restoration occurs beyond the \$26 million figure, we will be forced into a systemwide deficit (i.e. revenue reduction).
- **Revenues:** Actual Property Tax and Student Enrollment Fee Revenue collections could fall below budget estimates, thus yielding a systemwide deficit. Further, Property Tax revenues may be problematic for some time to come.
- **Mid-Year Cuts:** State revenues could continue to decline, forcing further cuts to CCC general fund revenues that support the general apportionment.
- **Basic Allocation Growth:** There are no growth funds available to accommodate expansion within the CCC budget. Thus, if a new center is approved in 2009-10, a college grows larger in size, or a center becomes a college, then the CCC will be forced into a deficit.
- **Federal ARRA Funding:** These funds are one-time in nature. Thus, the State must find replacement funding or additional State Budget cuts will likely ensue.
- **Structural Imbalance:** Even in the best case scenarios, there will continue to be a substantial structural imbalance in the State Budget…likely into at least 2013-14.
- Workload Reduction/Enrollment Fees: It is quite likely that the CCC will see an additional reduction to workload (i.e. funded FTES) and another increase in the student enrollment fee in FY 2010-11. Regarding the former, the CCC believes that 3.4% enrollment growth should be funded as Q724f least theoretically, enrollment demand is

expected to remain strong. However, given supply and demand factors and a severely constrained budget, it is possible that an enrollment fee increase could be quite substantial. Many students will likely be unserved or underserved.

- **COLA:** For community college districts, the cumulative effect of not receiving a Cost of Living Adjustment (COLA) for the two prior years is substantial. The statutory COLA for 2008-09 was 4.94%, and for 2009-10 was 4.25%. Not receiving these adjustments has eroded district funding as mandatory expenses continued to rise.
- **Restoration of Categorical Funding:** The system will request restoration of categorical funding that was cut dramatically in the 2009-10 State Budget. Full restoration of all categorical programs to 2008-09 funding levels will be sought. However, the outlook is not bright.
- **PERS and STRS:** The PERS employer rate will go from 9.7% to 11.3% in FY 2010-11, a cost of about \$.5 million to the RCCD budget. PERS will likely increase again in 2011-12 and 2012-13. Additionally, STRS face a similar predicament. However, increases to employer and employee rates require legislation. Increased costs here will likely be similar to those in PERS. The question here is not one of if it will occur, but when it will occur...in 2010-11 or 2011-12, etcetera.
- General: The longer economic and structural State budget issues persist, the more difficult the financial outlook. We already know we will have facilities coming on line (Student Success at Norco, the Aquatics Center and Nursing/Science at Riverside). The compressed calendar will be phased out. We must address GASB 45 requirements. And there will be additional issues which will have a financial impact. All things considered, we could be looking at a budget problem of \$7-10 million in fiscal '11, or more if additional State cuts are levied.

In sum, the above is not pleasant reading. However, the District got through Proposition 13. It got through the early 90s. It will get through this period as well. We'll continue to align our expenditure base with our revenue outlook, and in so doing, we will, as in the past, move forward with strategic thinking so that we are well prepared for the challenges that most assuredly will come as we move into the next decade of this still new century.

- National Economy ... not especially bright –
 7-10 year time horizon?
- State Budget Structural Imbalance ... to 2015.
- Mid-Year Budget Actions?
- Property Tax Revenues?
- Pension Plans ... and other benefit costs
- COLA and budget erosion
- More cuts possible, if not likely, over next 3-4 years.
- Pent up demand ... equipment replacement, operating budgets, compensation

As the annual budget is critical to the achievement of the missions, long-range goals and objectives of RCCD and its three colleges, it is important that the budget process provide a glimpse of the financial future. Each year we do this by closing our budget narrative with this section entitled "Looking Ahead."

We are now entering the fourth year of significant economic decline. It has left the private sector and all levels of government battered and bruised. In particular, the California State Budget is in serious disrepair. The near term outlook in that regard is decidedly gloomy, and economic recovery seems at least three years off, if not until the next decade.

In an immediate sense, we are looking at the very real possibility of negative budget actions on the part of the State. We have been forewarned about what will happen if up to \$4.0 billion in State revenue (let's call this "11th hour revenues" since this sum was added to the State budget at the last minute) does not materialize... a 28% mid-year increase in the student enrollment fee and up to \$102 million in additional system-wide budget reductions along with further reductions in funded FTES. While it is possible that some or all of this proverbial "budget can" will be kicked down the road, such action would merely buy another six months or so of relief. December, when the State assesses this situation... and the build up to that reckoning... bear watching.

Unfortunately, that's not the worst of it. There's another \$6.6 billion in projected State revenue at risk. \$3.6 billion was added to 2011-2012 revenues in the State's May Revise budget to reflect an unanticipated bump in 2010-2011 revenues. Okay, fair enough to extend this sum forward into the following year, but the State went above and beyond that by adding another \$3.0 billion in projected revenue, as though the \$3.6 billion will somehow nearly double in 2011-2012. All-in-all, it is suggested here that the State's true revenue risk is \$10.6 billion, the \$6.6 billion mentioned above plus the \$4.0 billion in "11th hour revenues". That's a mighty big "budget can" to kick down the road. It makes one's foot hurt even thinking about it.

In fighting through this budgetary morass, RCCD, on the heels of becoming a three-college district, has had to accommodate some \$46 million in budget problems during the three-year period FY 2009-2010 through FY 2011-2012. How has this been accomplished? Through increasingly tight operating budgets, reductions in class sections, significant cuts in equipment replacement... and the list could go on. Hourly teaching and support budgets have been cut. Fifty-three (53) positions have been frozen since July 1, 2009. Three-three (33) faculty and staff members left via last year's early retirement incentive offering. Another thirty-two (32) faculty and staff members left as of June 30, 2011, by accepting the current early retirement incentive, and we may see as many as another twenty (20) accepting the mid-year offer. That's one-hundred thirty-eight (138) permanent employees over a three-year period... and with a hiring freeze continuing in effect.

How do we hold on? That is a fundamental question. We are also seeing a concomitant deterioration of our budget in Resources other than the major operating fund, Resource 1000. Bookstore revenues are down substantially, in large part due to changes in the industry (think Borders). We're trying to expand food service operations in the eye of this fiscal hurricane, when food services, especially in community colleges, is always a dicey proposition. Enrollment

reductions negatively affect these Resources as well as others such as Parking and the Child Centers. Additionally, whereas we continue to do well in securing grants, grant funding does not fully cover indirect costs which reside in the District's budgetary core... and as this core becomes ever smaller, the levels of grant activity we have attained may be difficult to sustain. In that regard, it should also be observed that the availability of grant funding may lessen in coming years at both the State and Federal levels as they grapple with their own budgetary and debt issues.

Additionally, the prospects for FY 2012-2013 are not good. As suggested herein, the State's budget situation is likely to deteriorate. Further, our budgetary problems are three fold. We must confront decreasing budgets from the State. We must confront built-in cost escalation in our expenditure budgets, most of which were introduced in better times. And, we must redress a budgetary imbalance whereby ongoing budget issues are being addressed by one-time budget solutions.

A "Solutions Sustainability Analysis" (Exhibit H) was prepared several months ago to assist the District in assessing this situation. Some \$8.30 million of our \$18.41 million budget problem for FY 2011-2012 was solved via the use of one-time funding. Additionally, interfund borrowing... which is essentially a one-time solution, since the loan must be repaid... was used to solve one-time budget problems for fiscal '12 and another \$3.9 million was used in the previous fiscal year (i.e. front loading golden handshake savings). When one looks at the combination of one-time solutions, interfund loan repayments, annual State budget cutting and cost escalation factors (e.g. new space to maintain, contractual agreements, etcetera), it is easy to surmise that the overall budget problem confronting RCCD is not the annual problem upon which we typically focus our attention. Rather, it should be the budgetary hole into which we have fallen, that accumulation of annual budget problems, which must be recognized, acknowledged and addressed.

Obviously, this is not pleasant reading. Obviously, none of us are engaged in this great undertaking of community college education to tear it down through negative budget actions year after year. As we proceed, we must thus keep three things in mind. First, we must not engage in internal budget warfare.

Second, we must look down the road. What's our plan? Do we remain in reactive mode, trying to withstand each year's budgetary storm to then merely fight again from an increasingly inferior position in the following year? Or do we engage in bold deliberation about where we are headed and what kind of organization we wish to become? At essence, here, we must address how we can best serve our students and communities over the next five-to-ten years given prevailing conditions, and conditions over which, at the moment, we seemingly have little control.

Finally and directly related to the deliberation mentioned above, we must look the future squarely in the face and ask whether our mission will be fundamentally altered. We're already seeing discussions at the State level about who we will serve, what courses we will offer, higher enrollment fees and more.

Will we become emaciated versions of our former selves? Will we become "State-assisted" institutions as we've already seen in the UC and CSU? Will we experience significant restructuring, voluntarily or involuntarily, where we bear little resemblance to what we once were? How do we become masters of our destiny in this kind of environment? The State is bringing up these questions in a reactive mode, spurred on by its effort to resolve its budget crisis. Little thought seems to be given to what the true role of the community colleges should be in terms of workforce and community development and the education of our young people who are coming out in droves from our high schools underprepared.

The State tends to go with "one size fits all" solutions. That's not good enough. That doesn't ensure that we can be responsive to the needs of our communities. So, how do we seize the high ground here to ensure that the residents of our District have the kind of community college education that they truly need and want? That may soon become the question.

RIVERSIDE COMMUNITY COLLEGE DISTRICT FUND 11, RESOURCE 1000 - UNRESTRICTED GENERAL OPERATING

FINAL BUDGET 2012-2013

INCOME

Unaudite	d Beginning Balance, July 1			\$ 6,805,919
Federa	Income	\$	199,313	
State In	ncome		94,080,630	
Local Ir	ncome		37,583,618	
Other In	ncome		513,000	
Interfun	d Transfers		2,000,000	
	Total Income			134,376,561
Total Ava	ilable Funds (TAF)			\$ 141,182,480
	<u>EXPENDITURES</u>			
Object Code				
1000	Academic Salaries			\$ 59,364,311
2000	Classified Salaries			27,651,295
3000	Employee Benefits			29,152,842
4000	Books and Supplies			2,385,958
5000	Services and Operating Expenses			14,351,442
6000	Capital Outlay			736,490
7300	Interfund Transfers			1,500,000
8999	Intrafund Transfers			 1,480,112
	Total Expenditures			136,622,450
7900	* Contingency / Reserves			 4,560,030
	Total Resource 1000 Including Contingency / Reserv	ves		\$ 141,182,480

^{*} The Resource 1000 Contingency was calculated by taking into account the TAF for all Resources comprising Unrestricted Fund 11 (1000, 1080, 1090, 1110, 1117).

Riverside Community College District 2012-2013 Final Budget Resource 1000 - Unrestricted General Operating Income

	Account Description	Audited Actuals 2009-2010	Audited Actuals <u>2010-2011</u>	Unaudited Actuals 2011-2012	Final Budget Proposal 2012-2013
1.0 Federal	Income				
8160	Veterans Education Administration	\$ 6,419	\$ 5,649	\$ 7,560	\$ 9,035
8150	Student Financial Aid Administration	138,844	158,627	123,119	190,278
8130	Workforce Investment Act	904	-	-	-
8190	Other Federal Revenue / ARRA Stimulus	515,937	58,361	54	
	Total 1.0	662,104	222,637	130,733	199,313
2.0 State Inc	come				
8611	State General Apportionment	92,887,217	99,393,406	87,886,268	88,822,867
8615	Enrollment Fee Waiver Administration	107,798	164,710	191,449	451,525
8619	Part Time Faculty Insurance & Office Hours	22,307	61,177	62,063	61,700
8619	Part Time Faculty Compensation	568,878	568,878	568,878	568,878
8671	Homeowner Property Tax Relief	459,634	468,039	469,145	480,000
8681	State Lottery	3,745,860	3,388,628	3,412,066	3,000,000
8685	State Mandated Cost Reimb/Block Grant		548,390		695,660
	Total 2.0	97,791,693	104,593,228	92,589,869	94,080,630
3.0 Local In	come				
881x	Property Taxes	28,277,296	25,544,667	25,030,616	25,767,815
8820	Donations	73,561	27,022	10,885	23,181
8844	Food Sales / Commissions	107,351	84,794	82,890	83,000
8849	Cosmetology / Dental Hygiene / Other Sales	93,063	105,937	93,712	96,000
8850	Lease / Rental Income	107,722	156,577	354,390	531,562
8860	Interest Income	212,138	85,283	103,560	150,000
8874	Student Enrollment Fees	8,525,348	7,434,877	7,855,743	8,663,849
8879	Transcript / Late Application Fees	92,622	106,575	109,003	109,000
8880	Non Resident Tuition	1,711,692	1,818,347	1,695,024	1,800,000
8889	Other Student Fees	92,728	364,872	126,091	151,540
8890	Other Local Revenue	106,738	140,615	44,852	50,000
	Staledated Checks (Resource 0800)	51,863	62,485	76,255	52,000
	Norco City Redevelopment pass-thru	56,295	49,046	31,699	35,000
	ASRCC / Foundation	11,707	-	-	-
	Bad Check Fees / Returned Items	2,314	1,631	1,314	1,500
	Wells Fargo Bank ID Cards	69,837	43,500	23,329	50,171
	Library Fines	11,932	11,410	2,958	5,000
	Moving Violations	234	20,525	13,263	14,000
	Culinary Academy		218	-	
	Total 3.0	39,604,438	36,058,381	35,655,585	37,583,618
4.0 Other In	come				
8912	Sales - Obsolete Equipment	2,519	13,669	15,027	13,000
8897	Indirect Cost Recovery	476,934	481,937	517,478	500,000
	Total 4.0	479,453	495,607	532,505	513,000

Riverside Community College District 2012-2013 Final Budget Resource 1000 - Unrestricted General Operating Income

Account Description		Audited Actuals 2009-2010	Audited Actuals <u>2010-2011</u>	Unaudited Actuals 2011-2012	Final Budget Proposal <u>2012-2013</u>
5.0 Incoming Interfund Transfers 8980 From Resource 4130	-	<u>-</u>	3,390,000	1,615,982	2,000,000
	Total 5.0	<u>-</u>	3,390,000	1,615,982	2,000,000
Total Resource 1000 Income	-	138,537,689	144,759,853	130,524,673	134,376,561
6.0 Unaudited Beginning Fund Balance July 1		13,903,627	11,172,448	13,342,484	6,805,919
3	Total 6.0	13,903,627	11,172,448	13,342,484	6,805,919
Total Available Funds	<u> </u>	152,441,316	\$ 155,932,301	\$ 143,867,157	\$ 141,182,480

<u>Object</u>	Account Description		Audited Actuals 2009-2010		Audited Actuals 2010-2011		Unaudited Actuals 2011-2012	F	inal Budget Proposal <u>2012-2013</u>
Academic Sa	<u>alaries</u>								
1110	Regular Full Time Teaching	\$	26,780,842	\$	26,628,856	\$	25,561,338	\$	26,092,117
1170	Instructional Release Time		394,235		400,002		379,462		336,420
1180	Regular Sabbatical Teaching		99,797		102,016				<u> </u>
	TOTAL 1100	_	27,274,874	_	27,130,874	_	25,940,800	_	26,428,537
1218	Regular Full Time Administrator		6,647,078		6,542,874		5,985,727		5,815,869
1219	Counselors/Librarians/Release Time		5,709,845		5,603,981		5,876,837		5,673,088
	TOTAL 1200		12,356,923	_	12,146,855		11,862,563		11,488,957
1330	Part-Time Teaching Fall		7,017,627		7,332,088		6,574,379		6,113,939
1331	Part-Time Teaching Summer (Odd years)		1,480,326		593,540		758,190		661,527
1332	Part-Time Teaching Winter		1,343,852		1,477,171		789,230		1,263,572
1333	Part-Time Teaching Spring		6,835,950		7,099,960		6,449,932		4,905,739
1334	Part-Time Teaching Summer (Even years)		598,048		978,827		462,830		1,452,590
1335	Regular - Overload Fall		1,432,781		1,371,518		1,422,034		1,100,534
1336	Regular - Overload Summer (Even years)		980,510		1,207,720		835,487		702,962
1337	Regular - Overload Winter		1,381,910		1,476,204		1,261,326		1,140,647
1338	Regular - Overload Spring		1,392,018		1,482,592		1,418,730		1,160,543
1339	Regular - Overload Summer (Odd years)		1,301,801		848,354		980,934		898,211
1360	Substitute Instructional		300,029		275,161		191,365		191,637
1370	Instructional Stipends		138,280		149,182		142,681		161,659
1371	Large Lecture Stipends		278,739		395,216		314,743		254,053
1390	Other Teaching Unspecified		(212)						<u> </u>
	TOTAL 1300	_	24,481,660	_	24,687,533		21,601,861	_	20,007,613
1439	Part Time - Counselors/Librarians/Overload		1,043,638		994,636		905,164		903,917
1469	Substitute Non-Instructional		77,436		9,482		2,930		12,667
1479	Department Chair Stipends		289,118		259,066		256,808		252,356
1490	Special Assignments		123,111		166,744		152,743		270,264
	TOTAL 1400		1,533,303		1,429,928		1,317,645		1,439,204
	TOTAL 1000 Series		65,646,760	_	65,395,190	_	60,722,870		59,364,311
Classified Sa	alaries_								
2117	Full-Time Supervisor		589,320		497,788		413,406		394,306
2118	Full-Time Administrator		4,597,623		4,605,536		4,413,593		4,272,505
2119	Full-Time Regular / Confidential		20,301,474		20,118,179		18,751,103		17,622,973
2129	Permanent Part-Time		325,582		1,038,557		1,508,076		1,591,930
2139	Classified Hourly		1,723,780		737,356		139,959		493,092
2169	Substitutes		227,793		253,535		331,352		232,032
2190	Special Projects		24,020	_	18,342	_	36,707		14,239
	TOTAL 2100	_	27,789,593	_	27,269,292	_	25,594,195	_	24,621,077

<u>Object</u>	Account Description	Audited Actuals 2009-2010	Audited Actuals 2010-2011	Unaudited Actuals 2011-2012	Final Budget Proposal 2012-2013
2210	Full-Time Instructional Aides	1,621,480	1,616,994	1,580,102	1,397,426
2220	Permanent Part-Time Instructional Aides	201,996	278,444	395,027	523,276
2230	Part-Time Hourly Instructional Aides	466,005	255,015	77,426	153,506
2231	Coaches - Summer	61,501	49,086	42,289	49,218
2260	Substitute Instructional Aides	3,155	9,514	76,550	11,339
	TOTAL 2200	2,354,137	2,209,053	2,171,393	2,134,765
2330	Instructional Aide - Hrly			36	15,000
2330	-	205 105	266 E 40		
	Student Help Non-Instructional	295,195	366,549	420,558	368,095
2349 2399	Overtime Other Nep Teaching	439,310 26,080	251,698 24,000	351,319 24,000	271,207 24,000
2399	Other Non-Teaching TOTAL 2300	760,585	642,247	795,913	678,302
	1017/2 2000		· .		
2430	Student Help Instructional	150,185	229,278	226,041	214,149
2440	Overtime - Instructional Aides	17,946	16,613	16,344	3,002
	TOTAL 2400	168,131	245,891	242,385	217,151
	TOTAL 2000 Series	31,072,446	30,366,484	28,803,886	27,651,295
Employee Be	anafits				
3110	STRS - Teachers & Aides	3,912,187	3,906,048	3,659,405	3,537,603
3120	STRS - Classified	23,042	22,988	16,044	8,408
3130	STRS - Academic Non-Teaching	1,049,786	990,612	953,235	972,818
	TOTAL 3100	4,985,016	4,919,648	4,628,685	4,518,829
3210	PERS - Teachers & Aides	199,990	226,057	212,356	212,326
3220	PERS - Classified	2,443,657	2,705,510	2,586,888	2,618,065
3230	PERS - Academic Non-Teaching	91,367	120,635	115,932	123,916
	TOTAL 3200	2,735,014	3,052,202	2,915,176	2,954,307
3310	OASDI - Teachers & Aides	142,892	141,065	121,895	113,376
3315	Medicare - Teachers & Aides	745,363	747,553	694,500	685,224
3320	OASDI - Classified	1,564,452	1,558,111	1,459,383	1,416,188
3325	Medicare - Classified	404,310	396,949	373,012	360,437
3330	OASDI - Academic Non-Teaching	53,200	72,494	58,934	57,820
3335	Medicare - Academic Non-Teaching	180,995	180,384	179,843	183,015
	TOTAL 3300	3,091,213	3,096,556	2,887,566	2,816,060
2440	LI 9 M/ Tagghara 9 Aidea	E 044 070	E E00 464	E 407 700	E 464 004
3410	H & W - Teachers & Aides	5,211,976	5,589,164	5,487,703	5,461,324
3420	H & W - Classified	5,890,523	6,441,865	6,077,000	5,971,021
3430	H & W - Academic Non-Teaching	1,722,867	1,731,523 577,224	1,782,248 1,199,115	1,809,657
3440	H & W - Retired Employees TOTAL 3400	767,289 13,592,656	577,224 14,339,777	14,546,067	1,193,643 14,435,645
	101AL 3400	. 5,552,555	,,	,5 .0,001	, 100,010

<u>Object</u>	Account Description	Audited Actuals <u>2009-2010</u>	Audited Actuals 2010-2011	Unaudited Actuals 2011-2012	Final Budget Proposal 2012-2013
3510	SUI - Teachers & Aides	222,433	488,082	874,490	557,082
3520	SUI - Classified	120,258	260,095	479,406	391,682
3530	SUI - Academic Non-Teaching	58,603	127,180	239,220	201,711
	TOTAL 3500	401,294	875,357	1,593,116	1,150,475
3610	WC - Teachers & Aides	729,659	852,339	784,159	1,117,250
3620	WC - Classified	370,745	439,413	413,170	579,363
3630	WC - Academic Non-Teaching	181,240	214,030	205,513	296,057
	TOTAL 3600	1,281,644	1,505,782	1,402,842	1,992,670
3900	Other - Retired Emp. Holding Acct	11,835	(3,882)	1,865	-
3910	Other - Teachers & Aides	5,607	15	(2,153)	-
3920	Other - Classified	67,958	(5,756)	26,775	-
3930	Other - Academic Non-Teaching	460,511	795,486	1,745,632	1,284,856
	TOTAL 3900	545,912	785,864	1,772,119	1,284,856
	TOTAL 3000 Series	26,632,749	28,575,184	29,745,571	29,152,842
Books and St	upplies				
4210/4230	Reference and Other Books	21,200	73,377	5,801	33,185
	TOTAL 4200	21,200	73,377	5,801	33,185
4320	Instructional Supplies	109,665	66,032	77,963	70,391
4330	Periodicals/Magazines	132,620	193,022	96,368	126,344
4350/4351	Instructional Media Materials	20,106	13,109	2,539	59,354
4360	Tests	19,431	12,795	85,294	16,975
4370	Commencement Supplies	187	1,894	2,352	925
	TOTAL 4300	282,009	286,852	264,516	273,989
4510	Maintenance Supplies	3,488	67,984	56,943	96,883
4520	Custodial Supplies	255,729	268,559	277,151	282,305
4530	Grounds Supplies	95,947	70,922	83,511	86,792
4540	Health Supplies	6,250	16,622	16,994	20,300
4555	Copying & Printing	194,875	172,004	157,308	247,121
4575	Software < \$200	13,262	11,615	5,882	35,591
4580	Theater Supplies	22,384	38,541	13,371	33,678
4590	Office & Other Supplies	586,020	582,005	545,526	815,206
4591	Purchase / Cost of Goods Sold	(39,313)	(44,543)	(947)	
	TOTAL 4500	1,138,642	1,183,710	1,155,738	1,617,876
4630	Tires and Tubes	563	350	1,116	378
4644	Repair Parts	200,559	225,911	247,806	276,702
4690	Transportation Supplies	97,243	101,024	114,810	91,178
	TOTAL 4600	298,365	327,284	363,732	368,258

<u>Object</u>	Account Description	Audited Actuals <u>2009-2010</u>	Audited Actuals 2010-2011	Unaudited Actuals 2011-2012	Final Budget Proposal 2012-2013
4710	Food	91,461	85,396	78,178	76,900
4791	Paper Products	10,937	6,138	9,664	8,338
4792	Cleaning Supplies	10,943	12,282	6,401	6,486
4793	Kitchen Expendables	1,021	1,440	875	926
	TOTAL 4700	114,362	105,256	95,117	92,650
	TOTAL 4000 Series	1,854,578	1,976,479	1,884,903	2,385,958
Services and	Operating Expenditures				
5045	Postage	259,262	169,405	147,514	188,965
	TOTAL 5000	259,262	169,405	147,514	188,965
5110	Consultants	372,552	487,752	543,906	889,557
5120	Lecturers	6,646	4,875	7,700	11,556
5130	Doctors/Nurses	2,950	-	-	6,162
5151	Temporary Services	30,040	1,500	14,534	9,445
5192	Scouting	21,408	12,864	4,839	25,422
5195	Entry Fees	28,996	19,267	20,812	10,663
5198	Professional Services	849,746	853,356	867,456	510,716
	TOTAL 5100	1,312,338	1,379,615	1,459,246	1,463,521
5210	Mileage	59,023	60,812	55,860	68,126
5211	Meeting Expense	12,839	17,493	14,822	17,331
5219	Other Travel Expenses	164,098	163,216	125,047	121,951
5220	Conference Expenses	141,402	122,438	138,595	318,530
5250	Travel Expense - Candidates	· -	6,285	7,964	10,400
	TOTAL 5200	377,362	370,244	342,288	536,338
5310/5320	Memberships / Dues	206,920	220,374	181,255	218,600
	TOTAL 5300	206,920	220,374	181,255	218,600
5410	Fire & Theft Insurance	105,770	-	108,909	109,696
5420	Liability and Claims	609,200	19,598	14,827	21,374
5430	Fidelity Bond Premiums	-	-	-	529
5440	Student Insurance	27,475	41,070	72,817	72,817
	TOTAL 5400	742,445	60,668	196,553	204,416
5510	Natural Gas	134,888	154,559	156,856	174,898
5520	Electricity	2,156,504	2,265,414	2,398,329	2,582,671
5530	Water	306,963	300,905	334,610	343,748
5540	Telephone	236,285	173,506	174,725	192,979
5541	Cellular Telephone	199,910	161,632	142,920	134,000
5550	Laundry & Cleaning	13,852	9,352	8,990	12,815
5560	Towel Service	7,699	9,158	9,055	10,249
5570	Waste Disposal TOTAL 5500	153,137 3,209,237	145,359 3,219,884	136,163 3,361,649	161,571 3,612,931

<u>Object</u>	Account Description	Audited Actuals 2009-2010	Audited Actuals 2010-2011	Unaudited Actuals 2011-2012	Final Budget Proposal 2012-2013
5610	County and Other Contracts	184,325	201,834	163,860	204,000
5621	Printing - Catalog	11,152	(2,363)	314	1,500
5622	Printing - Class Schedule	98,627	61,414	9,773	38,005
5630	Rents and Leases	1,484,802	1,573,578	1,413,896	1,293,471
5633	Scenery and Costume Rentals	1,277	2,670	4,210	5,000
5644	Repairs	1,119,869	1,210,233	1,254,628	1,362,820
5649	Computer Software Maintenance/Lic	1,382,007	1,413,958	1,380,531	1,565,461
5650	Transportation Contracts	44,583	332,302	37,371	56,619
	TOTAL 5600	4,326,642	4,793,625	4,264,582	4,526,876
5710	Audit	91,792	92,496	78,680	82,491
5720	Elections	-	589,333	-	300,000
5730	Legal	368,034	331,897	291,620	369,625
5740	Advertising	111,358	133,482	128,881	197,814
5790	Licenses, Permits, and Other Fees	261,265	378,470	428,402	455,690
	TOTAL 5700	832,449	1,525,679	927,583	1,405,620
5820	Interest/TRAN Expense	36,109	164,595	176,667	35,364
5830	Surveys	8,300	-	408	-
5840	Physicals	11,597	9,058	6,572	11,158
5850	Fingerprints	17,124	17,368	13,287	32,024
5855	Pre-employment Testing	425	250	125	581
5890	Outside Services and Operating Costs	344,554	1,437,963	542,315	961,288
5892	Bank Charges	199,632	189,144	171,770	190,850
5899	Budget Augmentation Holding	(1,284)	<u>-</u> .		962,910
	TOTAL 5800	616,458	1,818,378	911,144	2,194,175
	TOTAL 5000 Series	11,883,114	13,557,871	11,791,813	14,351,442
Capital Outla	ay				
Site and Site	Improvement				
6122	Engineering	15,086	=	-	14,660
6123	Architect's Fee	1,213	500	-	4,658
6124	Testing	-	=	-	18,000
6126	Construction Contract	22,939	52,547	-	-
6127	Fixtures and Fixed Equipment	20,517	13,366	23,426	5,369
6128	Inspection	=	167	-	=
6129	Other Site Improvement	35,713	131	2,700	131
	TOTAL 6100	95,468	66,711	26,126	42,818
Buildings					
6213	Architect's Fee	75,500	-	3,930	-
6217	Fixtures & Fixed Equipment	133	-	-	-
6223	Architects Fee	22,078	(750)	-	43,891
6224	Testing	-	4,400	-	31,800
6226	Remodel Projects	245,805	44,568	24,423	96,594
6227	Fixtures & Fixed Equipment	93,762	47,340	43,052	-
6229	Other	2,612		389	
	TOTAL 6200	439,890	95,558	71,794	172,285

<u>Object</u>	Account Description	Audited Actuals 2009-2010	Audited Actuals 2010-2011	Unaudited Actuals 2011-2012	Final Budget Proposal 2012-2013
Library Book	(S				
6310	Library Collection-Books & Materials	28,499	44,655	15,096	21,213
	TOTAL 6300	28,499	44,655	15,096	21,213
Equipment					
6481	Equipment Addt'l \$200 to \$4,999	119,697	199,645	207,040	315,384
6482	Equipment Addt'l > \$5,000	79,147	92,004	255,674	73,530
6483/6491	Equipment Replc \$200 to \$4,999	19,704	1,400	3,227	16,422
6484/6492	Equipment Replc > \$5,000	40,104	-	- -	11,016
6485	Comp Equip Addt'l \$200 to \$4,999	108,015	256,089	211,235	17,146
6486	Comp Equip Addt'l > \$5,000	15,814	89,084	12,587	12,368
6487/6495	Comp Equip Replc \$200 to \$4,999	25,889	2,999	3,568	54,308
6488/6496	Comp Equip Replc > \$5,000	-	-	-	-
0100/0100	TOTAL 6400	408,369	641,221	693,331	500,174
	TOTAL 6000 Series	972,227	848,145	806,346	736,490
Interfund Tra	<u>nsfers</u>				
7300	Interfund Transfers				
	To Resource 3300	372,761	-	-	-
	To Resource 4130	-	-	678,000	-
	To Resource 6100	250,000	250,000	250,000	1,500,000
	TOTAL 7300	622,761	250,000	928,000	1,500,000
	TOTAL 7000 Series	622,761	250,000	928,000	1,500,000
	nsfers Out / (In)	400.057		700 000	
8999	To Resource 1090 - Performance Riverside	193,257	- (0.47.0.40)	730,982	(0=0.00)
	From Resource 1110 - Bookstore	(303,000)	(247,943)	(160,165)	(250,000)
	To (From) Resource 1190:				
	DSP&S SPP 180	654,220	665,157	665,157	665,157
	Instructional Equipment Match SPP 075	9,002	13,002	-	-
	Fed Wrk Stdy - SPP 300/304	175,303	188,189	197,302	365,798
	ARRA Federal Stimulus Backfill	454,608	58,361	-	-
	General Fund Backfill	1,319,977	1,068,932	944,573	699,157
	TOTAL 8999	2,503,367	1,745,699	2,377,849	1,480,112
	TOTAL 8900 Series	2,503,367	1,745,699	2,377,849	1,480,112
	Resource 1000 Expenditures	141,188,000	142,715,052	137,061,239	136,622,450
Contingons	/Fund Balance				
Contingency	Unrestricted Reserve	10,353,316	12,317,249	5,905,919	3,660,030
	General Reserve	900,000	900,000	900,000	900,000
	TOTAL	11,253,316	13,217,249	6,805,919	4,560,030
	TOTAL	,200,010	.0,211,270	3,300,013	.,555,556
Total Resou	rce 1000				
	es/Contingency/Fund Balance	<u>\$ 152,441,316</u>	\$ 155,932,301	\$ 143,867,157	<u>\$ 141,182,480</u>

Riverside Community College District 2012 - 2013 Final Budget Resource 1000 - Summary by Location

Account Description	M	oreno Valley College		Norco College	R	iverside City College	District Support Srvcs			District Office		Totals
		<u>oonogo</u>		<u>oonogo</u>		<u>oonogo</u>	<u> </u>	pport or voc		<u> </u>		<u>rotaro</u>
Academic Salaries												
Total 1100	\$	5,143,662	\$	4,996,789	\$		\$	-	\$	-	\$	26,428,537
Total 1200		2,263,347		2,341,168		4,807,251		1,197,211		879,980		11,488,957
Total 1300		5,929,927		3,685,333		10,392,353		-		-		20,007,613
Total 1400	_	347,462	_	371,650	_	622,893	_	61,714		35,485	_	1,439,204
Total 1000 Series	\$	13,684,398	\$	11,394,940	\$	32,110,583	\$	1,258,925	\$	915,465	\$	59,364,311
Classified Salaries												
Total 2100	\$	3,616,193	\$	2,918,707	\$	8,783,180	\$	8,838,316	\$	464,681	\$	24,621,077
Total 2200	Ψ	277,504	Ψ	341,732	۳	1,515,529	Ψ	-	Ψ	.0.,00.	٠	2,134,765
Total 2300		57,954		83,530		393,150		117,321		26,347		678,302
Total 2400		35,243		22,796		159,112		- 117,021		20,047		217,151
Total 2000 Series	\$	3,986,894	\$	3,366,765	\$		\$	8,955,637	\$	491,028	\$	27,651,295
Total 2000 Genes	<u>*</u>	0,000,00	<u>*</u>	3,000,100	<u>*</u>	,,	<u>*</u>	0,000,00.	<u>*</u> _	101,020	Ψ_	27,000,1200
Employee Benefits												
Total 3100	\$	1,062,491	\$	845,324	\$	2,456,881	\$	93,590	\$	60,543	\$	4,518,829
Total 3200		405,173		396,825		1,097,688		985,893		68,728		2,954,307
Total 3300		474,015		427,045		1,193,378		669,701		51,921		2,816,060
Total 3400		2,427,234		2,369,281		6,746,538		2,660,847		231,745		14,435,645
Total 3500		234,434		195,856		565,347		136,434		18,404		1,150,475
Total 3600		404,677		338,043		983,828		233,912		32,210		1,992,670
Total 3900		145,557	_	199,077		660,481		279,741				1,284,856
Total 3000 Series	\$	5,153,581	\$	4,771,451	\$	13,704,141	\$	5,060,118	\$	463,551	\$	29,152,842
D 1 10 11												
Books and Supplies	Φ.	0.050	Φ	7.000	Φ	44.050	Φ	7 000	Φ	4 000	Φ	00.405
Total 4200	\$	2,250	\$	7,396	Þ	14,253	\$	7,896	\$	1,390	\$	33,185
Total 4300		128,555		39,884		95,206		7,366		2,978		273,989
Total 4500		183,861		211,158		839,157		330,294		53,406		1,617,876
Total 4600		49,630		47,246		255,511		15,871		-		368,258
Total 4700	_	-	Φ.		Φ.	92,650		- 004 407		<u>-</u>	Φ.	92,650
Total 4000 Series	\$	364,296	\$	305,684	\$	1,296,777	\$	361,427	\$	57,774	\$	2,385,958
Services and Operating Expe	ndi	tures										
Total 5000	\$	492	\$	422	\$	17,720	\$	168,171	\$	2,160	\$	188,965
Total 5100		410,478		92,931		222,804		478,056		259,252		1,463,521
Total 5200		48,967		20,614		266,754		128,897		71,106		536,338
Total 5300		42,027		17,896		67,500		10,558		80,619		218,600
Total 5400		13,671		-		81,049		109,696		-		204,416
Total 5500		586,077		664,577		2,148,044		138,599		75,634		3,612,931
Total 5600		1,036,045		307,056		1,067,568		2,092,224		23,983		4,526,876
Total 5700		121,188		5,630		92,951		463,285		722,566		1,405,620
Total 5800		292,209		511,127	_	1,006,723		250,241		133,875		2,194,175
Total 5000 Series	\$	2,551,154	\$	1,620,253	\$	4,971,113	\$	3,839,727	\$	1,369,195	\$	14,351,442
Capital Outlay												
	Ф	_	\$	5,500	¢	_	\$	27 210	Ф		\$	/2 919
Total 6100	\$	-	φ		Φ	-	φ	37,318 75,601	φ	02 525	φ	42,818
Total 6200		-		4,069 21,213		-		75,691		92,525		172,285
Total 6300 Total 6400		2,360		42,528		36,020		- 118,718		300,548		21,213 500,174
Total 6000 Series	\$	2,360	\$	73,310	\$		\$	231,727	\$	393,073	\$	736,490
Resource 1000 Expenditures		25,742,683	_	21,532,403	_	62,969,605	-		\$		_	133,642,338
Mesource 1000 Experiorares	φ	20,142,003	Φ	21,002,400	φ	02,303,003	φ	19,707,561	φ	3,690,086	φ	100,042,000

RIVERSIDE COMMUNITY COLLEGE DISTRICT FUND 12, RESOURCE 1050 - PARKING

FINAL BUDGET 2012-2013

INCOME

Unaudited Beginning Balance, July 1	\$ 644,289
Local Income	 2,594,061
Total Available Funds (TAF)	\$ 3,238,350

EXPENDITURES

Object Code

2000	Classified Salaries	\$ 1,532,626
3000	Employee Benefits	588,815
4000	Books and Supplies	49,000
5000	Services and Operating Expenses	631,040
6000	Capital Outlay	196,000
	Total Expenditures	2,997,481
7900	* Contingency / Reserves	240,869
	Total Resource 1050 Including Contingency / Reserves	\$ 3,238,350

^{* 5%} Contingency reserve calculated from TAF equals \$161,918

Riverside Community College District 2012-2013 Final Budget Resource 1050 - Parking Income

	Account Description		2	Audited Actuals 2009-2010	4	Audited Actuals 2010-2011	Jnaudited Actuals 2011-2012	nal Budget Proposal 2012-2013
1.0 Local Inc	come							
8881/8890	Parking Permits, Meters &	Fines	\$	2,115,728	\$	2,143,262	\$ 2,284,758	\$ 2,581,256
8850	Rents & Leases			4,207		1,718	7,321	7,321
8860	Interest			10,708		7,700	5,484	5,484
		Total 1.0		2,130,642		2,152,680	 2,297,564	2,594,061
2.0 Beginning Fund Balance July 1			306,710		627,305	749,233	644,289	
J	,	Total 2.0		306,710		627,305	 749,233	644,289
Total Availal	ble Funds		\$	2,437,352	\$	2,779,985	\$ 3,046,797	\$ 3,238,350

Riverside Community College District 2012-2013 Final Budget Resource 1050 - Parking Expenditures

<u>Object</u>	Account Description	Audited Actuals 2009-2010	Audited Actuals 2010-2011	Unaudited Actuals 2011-2012	Final Budget Proposal 2012-2013
Classified S					
2117	Full Time Supervisor	\$ 97,194	\$ 101,551	\$ 147,043	\$ 201,038
2118	Full-Time Administrator	59,713	63,199	64,789	92,215
2119	Full-Time Classified	579,347	571,052	594,430	904,777
2129	Permanent Part-Time	33,794	36,477	86,956	104,596
2139	Part-Time Hourly as Needed	190,511	172,835	70,027	100,000
2169	Substitutes		5,819	20,088	
	Total 2100	960,558	950,934	983,333	1,402,626
2331	Student Help Non-Instructional	11,272	2,580	-	-
2349	Classified Overtime	100,394	125,313	148,191	130,000
	Total 2300	111,666	127,893	148,191	130,000
	Total 2000 Series	1,072,224	1,078,827	1,131,524	1,532,626
Employee B	Benefits .				
3220	PERS - Classified	75,617	82,001	92,418	140,117
	Total 3200	75,617	82,001	92,418	140,117
3310	OASDI - Teachers & Aides	-	4	-	-
3315	Medicare - Teachers & Aides	-	1	-	-
3320	OASDHI - Classified	53,964	54,436	60,370	83,211
3325	Medicare - Classified	15,321	15,536	16,475	22,224
	Total 3300	69,285	69,977	76,846	105,435
3420	H&W Classified	171,761	185,091	205,924	291,308
	Total 3400	171,761	185,091	205,924	291,308
3510	SUI - Teachers & Aides	-	1	-	-
3520	SUI - Classified	3,249	7,923	18,281	16,858
	Total 3500	3,249	7,924	18,281	16,858
3610	WC - Teachers & Aides	-	1	-	-
3620	WC - Classified	13,828	16,522	17,494	35,097
	Total 3600	13,828	16,523	17,494	35,097
3920	Other - Classified	1,504	690	852	
	Total 3900	1,504	690	852	
	Total 3000 Series	335,245	362,206	411,814	588,815
Books and	Supplies				
4555	Copying & Printing	3,726	5,620	2,684	3,000
4575	Software < \$200	-	-	54	-
4590	Office & Other Supplies	21,726	21,331	20,611	21,000
	Total 4500	25,452	26,951	23,348	24,000
4644	Repair Supplies	2,181	3,589	441	2,200

Riverside Community College District 2012-2013 Final Budget Resource 1050 - Parking Expenditures

<u>Object</u>	Account Description	Audited Actuals 2009-2010	Audited Actuals 2010-2011	Unaudited Actuals 2011-2012	Final Budget Proposal 2012-2013
4690	Transportation Supplies	11,669	17,603	21,546	22,800
	Total 4600	13,850	21,192	21,987	25,000
	Total 4000 Series	39,302	48,143	45,336	49,000
Services an	nd Operating Expenditures				
5045	Postage	444	223	1,000	650
	Total 5000	444	223	1,000	650
5210	Mileage	122	7	_	50
5211	Meeting Expenses	250	-	-	_
5220	Conferences	184	748	1,085	1,000
	Total 5200	556	754	1,085	1,050
5310	Memberships	300	180	50	100
	Total 5300	300	180	50	100
5520	Electricty	115,200	115,200	115,200	115,200
5540	Telephone	4,780	3,221	4,309	4,470
5541	Cellular Telephone	19,244	19,984	11,155	15,000
5550	Laundry & Cleaning	1,935	1,699	2,450	2,000
	Total 5500	141,159	140,104	133,114	136,670
5630	Rents and Leases	539	839	1,520	865
5644	Repairs	18,189	34,119	37,785	29,470
5649	Computer Software Maintenance/Lic	375	4,130	4,229	500
5650	Transportation Contracts	-	-	263,164	262,000
5691	Governmental Fees	98,032	86,702	78,226	85,000
	Total 5600	117,135	125,790	384,923	377,835
5730	Legal	1,200	1,400	<u>-</u>	1,000
5740	Advertising	-,====	121	36	-,000
5790	Other Legal Expense	9,493	644	609	2,000
0.00	Total 5700	10,693	2,165	645	3,000
EOEN	Fingerprinte	G.C			
5850 5855	Fingerprints Pre-employment Testing	66 425	250	- 125	500
	Outside Services and Operating Costs	425 25,530	250 52,137	157,852	107,735
5890 5892		25,530 2,829	2,973	3,373	3,500
3032	Bank Charges Total 5800	28,850	55,360	161,350	111,735
	Total 5000 Series	299,137	324,576	682,168	631,040
	i otal 3000 Series			552,.50	30.,010

Riverside Community College District 2012-2013 Final Budget Resource 1050 - Parking Expenditures

<u>Object</u>	Account Description	Audited Actuals 2009-2010	Audited Actuals 2010-2011	Unaudited Actuals 2011-2012	Final Budget Proposal 2012-2013
Capital Outle	<u>ay</u>				
Site and Site	e Improvements				
6123	Architect's Fee	-	963	-	-
6126	Construction Contract	56,804	118,005	74,586	176,000
6127	Fixtures and Fixed Equipment	-	-	4,136	-
6129	Other Site Improvement	1,649		3,345	
	Total 6100	58,453	118,967	82,067	176,000
Buildings					
6227	Fixtures & Fixed Equipment	-	1,370	-	-
	Total 6200		1,370		
Equipment		2 202	40 507	2.574	20,000
6481 6482	Equipment Addt'l \$200 to \$4,999	3,292	16,597	3,574	20,000
	Equipment Addt'l > \$5,000	4 077	63,654	36,254	-
6483/6491	Equipment Replc \$200 to \$4,999	1,877	16 414	0.770	-
6485	Comp Equip Addt'l \$200 to \$4,999	518 5,686	16,414	9,770	20,000
	TOTAL 6400		96,665	49,599	20,000
	Total 6000 Series	64,139	217,002	131,666	196,000
	Total Expenditures	1,810,048	2,030,752	2,402,508	2,997,481
Contingency	y/Fund Balance				
7925	Restricted	627,305	749,233	644,289	240,869
	Total 7900	627,305	749,233	644,289	240,869
	Total 7000 Series	627,305	749,233	644,289	240,869
Total Reso	urce 1050				
Expenditur	es/Contingency/Fund Balance	\$ 2,437,352	\$ 2,779,985	\$ 3,046,797	\$ 3,238,350

RIVERSIDE COMMUNITY COLLEGE DISTRICT FUND 12, RESOURCE 1070 - STUDENT HEALTH

FINAL BUDGET 2012-2013

INCOME

Unaudited Beginning Balance, July 1	\$	1,960,089
Local Income	_	1,325,872
Total Available Funds (TAF)	\$	3,285,961

EXPENDITURES

|--|

1000	Academic Salaries	\$	332,035
2000	Classified Salaries		681,894
3000	Employee Benefits		235,167
4000	Books and Supplies		106,305
5000	Services and Operating Expenses		328,309
6000	Capital Outlay		46,786
	Total Expenditures		1,730,496
7900	* Contingency / Reserves	_	1,555,465
	Total Resource 1070 Including Contingency / Reserves	\$	3,285,961

^{* 5%} Contingency reserve calculated from TAF equals \$164,298

Riverside Community College District 2012-2013 Final Budget Resource 1070 - Student Health Income

	Account Description			Audited Actuals 2009-2010	Audited Actuals 2010-2011		Jnaudited Actuals 2011-2012	nal Budget Proposal 2012-2013
1.0 Local In	come							
8876	Health Fees		\$	1,490,402	\$ 1,390,769	\$	1,141,461	\$ 1,209,949
8890	Lab Tests / Rx			126,115	118,297		101,923	101,923
8860	Interest			39,530	 19,943		14,311	 14,000
		Total 1.0	_	1,656,047	1,529,009	_	1,257,695	1,325,872
2.0 Beginning Fund Balance July 1				1,673,008	2,022,740		2,170,456	1,960,089
3	3 ,	Total 2.0		1,673,008	2,022,740		2,170,456	1,960,089
Total Availa	able Funds		\$	3,329,056	\$ 3,551,749	\$	3,428,151	\$ 3,285,961

Riverside Community College District 2012-2013 Final Budget Resource 1070 - Student Health Expenditures

<u>Object</u>	Account Description	Audited Actuals 2009-2010	Audited Actuals 2010-2011	Unaudited Actuals 2011-2012	Final Budget Proposal 2012-2013
Academic S	<u>Salaries</u>				
1218	Regular Full Time Administrator	\$ 193,490	\$ 301,839	\$ 288,146	\$ 329,035
	Total 1200	193,490	301,839	288,146	329,035
1439	Part-Time Non-Instructional	63,566	19,675	1,730	3,000
	Total 1400	63,566	19,675	1,730	3,000
	Total 1000 Series	257,056	321,514	289,876	332,035
Classified S	<u>Salaries</u>				
2117	Full-Time Supervisor	178,368	82,511	88,725	89,350
2118	Full-Time Classified Administrator	-	53,333	78,000	85,000
2119	Full-Time Classified	119,378	90,172	97,941	148,054
2129	Permanent Part-Time	-	7,876	62,896	65,944
2139	Part-Time Hourly as Needed	242,726	209,362	233,097	280,546
2169	Substitutes			3,437	4,000
	Total 2100	540,472	443,255	564,096	672,894
2331	Student Help Non-Instructional	5,588	405	1,948	8,000
2349	Overtime	65	150	879	1,000
	Total 2300	5,653	555	2,827	9,000
	Total 2000 Series	546,126	443,810	566,923	681,894
Employee E	Benefits				
3120	STRS - Classified	7,339	-	-	-
3130	STRS - Academic Non-Teaching	21,213	26,256	24,168	27,393
	Total 3100	28,553	26,256	24,168	27,393
3220	PERS - Classified	20,604	20,094	24,578	29,215
	Total 3200	20,604	20,094	24,578	29,215
3320	OASDHI - Classified	13,172	11,606	13,930	15,927
3325	Medicare - Classified	7,840	6,463	8,174	9,772
3335	Medicare - Academic Non-Teaching	3,728	4,617	4,246	4,815
	Total 3300	24,740	22,686	26,350	30,514
3420	H&W - Classified	66,443	45,233	41,415	62,082
3430	H&W - Academic Non-Teaching	29,732	46,044	48,703	51,679
	Total 3400	96,175	91,277	90,119	113,761
3520	SUI - Classified	1,755	3,321	8,950	7,412
3530	SUI - Academic Non-Teaching	804	2,294	4,714	3,652
3.00	Total 3500	2,559	5,615	13,664	11,064
3620	WC - Classified	7,221	7,017	8,911	15,616
3630	WC - Academic Non-Teaching	3,373	4,999	4,597	7,604
2000	Total 3600	10,594	12,016	13,508	23,220

Riverside Community College District 2012-2013 Final Budget Resource 1070 - Student Health Expenditures

<u>Object</u>	Account Description	Audited Actuals 2009-2010	Audited Actuals 2010-2011	Unaudited Actuals 2011-2012	Final Budget Proposal 2012-2013
3920	Other - Classified	34	(580)	134	-
3930	Other - Academic Non-Teaching	(8)	402	(377)	-
	Total 3900	26	(179)	(243)	
	Total 3000 Series	183,250	177,765	192,143	235,167
Books and	Sunnlies				
4230	Reference Books	349	688	-	-
	Total 4200	349	688		
4330	Periodicals/Magazines	_	88	1,002	1,210
4351	Instructional Media	436	163	1,002	1,210
4551	Total 4300	436	251	1,002	1,210
4540	Health Supplies	76,234	95 350	62 544	70,000
4540 4555	Copying and Printing	1,255	85,250 1,299	62,544 803	1,500
4555 4590	Office & Other Supplies	22,748	32,817	27,744	31,795
4550	Total 4500	100,236	119,366	91,090	103,295
4644	Repair Parts	_	254	274	300
4044	Total 4600		254	274	300
	10(a) 4000				
4710	Food	499	302	1,478	1,500
	Total 4700	499	302	1,478	1,500
	Total 4000 Series	101,521	120,862	93,844	106,305
Services an	nd Operating Expenses				
5045	Postage	208	287	201	300
	Total 5000	208	287	201	300
5130	Doctors/Nurses	45,906	71,969	51,031	70,000
5198	Professional Services	33,091	20,709	19,151	39,305
	Total 5100	78,997	92,678	70,182	109,305
5210	Mileage	223	242	138	300
5220	Conferences	5,132	6,019	3,902	5,000
	Total 5200	5,355	6,261	4,040	5,300
5310	Memberships	1,874	2,334	675	707
	Total 5300	1,874	2,334	675	707
5440	Student Insurance	46,783	69,680	116,347	116,347
	Total 5400	46,783	69,680	116,347	116,347
5510	Gas	300	300	300	300
5520	Electricity	2,400	2,400	2,400	2,400
5541	Cellular Telephone	2,536	4,201	3,156	4,000
5550	Laundry and Cleaning	-	-	36	300
5570	Waste Disposal	3,488	5,868	1,225	3,700
	Total 5500	8,724	12,768	7,118	10,700
5644	Repairs/Repair Supplies	1,098	467	55	500

Riverside Community College District 2012-2013 Final Budget Resource 1070 - Student Health Expenditures

<u>Object</u>	Account Description	Audited Actuals 2009-2010	Audited Actuals 2010-2011	Unaudited Actuals 2011-2012	Final Budget Proposal 2012-2013
5649	Computer Software Maintenance/Lic	7,695	8,255	7,708	9,000
	Total 5600	8,793	8,722	7,763	9,500
	70141 0000				
5790	Other Legal Expense	-	250	150	150
	Total 5700		250	150	150
5890	Outside Services and Operating Costs	20,306	44,946	35,875	51,000
5892	Bank Charges	23,749	25,972	24,781	25,000
	Total 5800 Other Services	44,055	70,918	60,656	76,000
	Total 5000 Series	194,789	263,898	267,132	328,309
Capital Out Buildings 6223	Architect's Fees	12.526			
		12,526	4 400	-	-
6226	Remodel Projects	1 750	1,138	9 292	-
6227	Fixtures and Fixed Equipment	1,750	3,687 4,825	8,282 8,282	
	Total 6200	14,276	4,023	0,202	
Equipment					
6481	Equipment Addt'l \$200 to \$4,999	7,051	18,992	19,382	28,786
6482	Equipment Addt'l > \$5,000	7,001	15,615	17,238	20,700
6485	Comp Equip Addt'l \$200 to \$4,999	2,247	6,685	13,242	18,000
6486	Computer Equip Add'l >\$5,000	2,247	7,326	10,242	10,000
0400	TOTAL 6400	9,298	48,619	49,863	46,786
	Total 6000 Series	23,574	53,444	58,145	46,786
	Total 6000 Series				
	Total Expenditures	1,306,315	1,381,293	1,468,062	1,730,496
Contingenc	y/Fund Balance				
7924	Restricted	2,022,740	2,170,456	1,960,089	1,555,465
	Total 7900	2,022,740	2,170,456	1,960,089	1,555,465
	Total 7000 Series	2,022,740	2,170,456	1,960,089	1,555,465
Total Reso	urce 1070				
	res/Contingency/Fund Balance	\$ 3,329,056	\$ 3,551,749	\$ 3,428,151	\$ 3,285,961

RIVERSIDE COMMUNITY COLLEGE DISTRICT FUND 11, RESOURCE 1080 - COMMUNITY EDUCATION

FINAL BUDGET 2012-2013

INCOME

Unaudited Beginning Balance, July 1	\$	(49,063)
Local Income		657,416
Total Available Funds (TAF)	<u>\$</u>	608,353

EXPENDITURES

Object Code		
1000	Academic Salaries	\$ 4,272
2000	Classified Salaries	229,313
3000	Employee Benefits	58,594
4000	Books and Supplies	2,300
5000	Services and Operating Expenses	 330,775
	Total Expenditures	625,254
7900	* Contingency / Reserves / (Deficit)	 (16,901)
	Total Resource 1080 Including Contingency / Reserves	\$ 608,353

Riverside Community College District 2012-2013 Final Budget Resource 1080 - Community Education Income

	Account Description		4	Audited Actuals 009-2010	2	Audited Actuals 2010-2011	A	naudited Actuals 111-2012	P	al Budget roposal 012-2013
1.0 Local In	come									
8860	Interest Income		\$	837	\$	231	\$	38	\$	100
8872	Community Activities Prog	ram Fees		765,544		901,696		581,377		657,316
8890	Other Local Revenue				_			1,971		
		Total 1.0		766,381		901,927		583,386		657,416
2.0 Beginni	ng Fund Balance July 1			(61,340)		(90,690)		(47,023)		(49,063)
J	,	Total 2.0	_	(61,340)		(90,690)		(47,023)		(49,063)
Total Availa	able Funds		\$	705,041	\$	811,237	\$	536,362	\$	608,353

Riverside Community College District 2012-2013 Final Budget Resource 1080 - Community Education Expenditures

Pacing P	<u>Object</u>	Account Description	Audited Actuals 2009-2010	Audited Actuals 2010-2011	Unaudited Actuals 2011-2012	Final Budget Proposal 2012-2013
Total 1200	Academic S	<u>Salaries</u>				
Classified Salaries	1218	Regular FT Administrator				
Classified Salaries 2117 Classified Salary F/T Supervisor 55,632 62,850 61,546 65,385 2119 Classified Salary F/T 86,561 73,695 41,790 38,928 2139 Classified Salary Hourly 153		Total 1200				
2117 Classified Salary F/T Supervisor 55,632 62,850 61,546 65,885 2119 Classified Salary F/T 86,561 73,695 41,790 38,928 2139 Classified Salary Hourly 153 - - - 2169 Substitutes - 3,235 - - Total 2100 142,345 139,779 103,336 104,313 2331 Student Help - - 2,05 96 - 2349 Classified Salary Non-teaching Hrly 159,156 214,574 125,640 125,000 Total 2000 590 159,156 216,779 125,846 125,000 Total 2000 Series 301,501 356,558 229,182 229,313 Employee Benefits 3120 STRS Classified Employees (723) 549 (549) - 3130 STRS Other Academic Employees 352 352 352 352 352 3220 PERS - Classified Employees 13,579 15,270 11,133 11,909 </th <th></th> <th>Total 1000 Series</th> <th>4,300</th> <th>4,169</th> <th>4,197</th> <th>4,272</th>		Total 1000 Series	4,300	4,169	4,197	4,272
2117 Classified Salary F/T Supervisor 55,632 62,850 61,546 65,885 2119 Classified Salary F/T 86,561 73,695 41,790 38,928 2139 Classified Salary Hourly 153 - - - 2169 Substitutes - 3,235 - - Total 2100 142,345 139,779 103,336 104,313 2331 Student Help - - 2,05 96 - 2349 Classified Salary Non-teaching Hrly 159,156 214,574 125,640 125,000 Total 2000 590 159,156 216,779 125,846 125,000 Total 2000 Series 301,501 356,558 229,182 229,313 Employee Benefits 3120 STRS Classified Employees (723) 549 (549) - 3130 STRS Other Academic Employees 352 352 352 352 352 3220 PERS - Classified Employees 13,579 15,270 11,133 11,909 </td <th>Classified S</th> <td>Salaries</td> <td></td> <td></td> <td></td> <td></td>	Classified S	Salaries				
Classified Salary Hourly			55,632	62,850	61,546	65,385
Classified Salary Hourly	2119	Classified Salary F/T	86,561	73,695	41,790	38,928
Total 2100	2139	Classified Salary Hourly	153	-	-	-
Student Help	2169	Substitutes	-	3,235	-	-
Classified Salary OT Other 159,156 214,574 125,640 125,000 159,156 214,574 125,640 125,000 159,156 216,779 125,846 125,000 159,156 216,779 125,846 125,000 159,156 216,779 125,846 125,000 159,156 216,779 125,846 125,000 159,156 216,779 125,846 125,000 159,156 216,779 125,846 125,000 159,156 216,779 125,846 125,000 131,000 132,000 133,0		Total 2100	142,345	139,779	103,336	104,313
Classified Salary OT Other 159,156 214,574 125,640 125,000 159,156 214,574 125,640 125,000 159,156 216,779 125,846 125,000 159,156 216,779 125,846 125,000 159,156 216,779 125,846 125,000 159,156 216,779 125,846 125,000 159,156 216,779 125,846 125,000 159,156 216,779 125,846 125,000 159,156 216,779 125,846 125,000 131,000 132,000 133,0	2331	Student Help	_	_	110	_
Classified Salary Non-teaching Hrly 159,156 214,574 125,640 125,000 159,156 216,779 125,846 125,000 301,501 356,558 229,182 229,313		·	_	2 205	_	_
Total 2300		•	159 156	,		125 000
Employee Benefits 301,501 356,558 229,182 229,313 3120 STRS Classified Employees (723) 549 (549) - 3130 STRS Other Academic Employees 352 352 345 352 Total 3100 (370) 901 (204) 352 3220 PERS - Classified Employee 13,579 15,270 11,133 11,909 Total 3200 13,579 15,270 11,133 11,909 3325 Medicare Classified Employees 8,967 8,218 6,354 6,467 3325 Medicare Classified Employees 4,308 5,059 3,309 3,325 3335 Medicare Non-teaching Academic 62 62 61 62 Total 3300 13,337 13,340 9,724 9,854 3420 H&W Classified Employees 41,464 42,705 26,236 28,078 3430 H&W Non-teaching Academic 417 455 494 483 Total 3400 41,881 <td< td=""><th>2333</th><td>, ,</td><td></td><td></td><td></td><td></td></td<>	2333	, ,				
3120 STRS Classified Employees (723) 549 (549) - 3130 STRS Other Academic Employees 352 352 345 352 Total 3100 (370) 901 (204) 352 3220 PERS - Classified Employee 13,579 15,270 11,133 11,909 Total 3200 13,579 15,270 11,133 11,909 3320 OASDHI - Classified Employees 8,967 8,218 6,354 6,467 3325 Medicare Classified Employees 4,308 5,059 3,309 3,325 3335 Medicare Non-teaching Academic 62 62 61 62 Total 3300 13,337 13,340 9,724 9,854 3420 H&W Classified Employees 41,464 42,705 26,236 28,078 3430 H&W Non-teaching Academic 417 455 494 483 Total 3400 41,881 43,160 26,730 28,561 3520 SUI Classified Employees <t< td=""><th></th><td></td><td></td><td></td><td></td><td></td></t<>						
3120 STRS Classified Employees (723) 549 (549) - 3130 STRS Other Academic Employees 352 352 345 352 Total 3100 (370) 901 (204) 352 3220 PERS - Classified Employee 13,579 15,270 11,133 11,909 Total 3200 13,579 15,270 11,133 11,909 3320 OASDHI - Classified Employees 8,967 8,218 6,354 6,467 3325 Medicare Classified Employees 4,308 5,059 3,309 3,325 3335 Medicare Non-teaching Academic 62 62 61 62 Total 3300 13,337 13,340 9,724 9,854 3420 H&W Classified Employees 41,464 42,705 26,236 28,078 3430 H&W Non-teaching Academic 417 455 494 483 Total 3400 41,881 43,160 26,730 28,561 3520 SUI Classified Employees <t< td=""><th></th><td></td><td></td><td></td><td></td><td></td></t<>						
3130 STRS Other Academic Employees 352 352 345 352 Total 3100 (370) 901 (204) 352 3220 PERS - Classified Employee 13,579 15,270 11,133 11,909 3320 OASDHI - Classified Employees 8,967 8,218 6,354 6,467 3325 Medicare Classified Employees 4,308 5,059 3,309 3,325 3335 Medicare Non-teaching Academic 62 62 61 62 Total 3300 13,337 13,340 9,724 9,854 3420 H&W Classified Employees 41,464 42,705 26,236 28,078 3430 H&W Non-teaching Academic 417 455 494 483 Total 3400 41,881 43,160 26,730 28,561 3520 SUI Classified Employees 1,048 3,183 3,608 2,522 3530 SUI Non-teaching Academic 13 31 67 47 Total 3500 1,061 <th></th> <td></td> <td></td> <td></td> <td>(= 4.5)</td> <td></td>					(= 4.5)	
Total 3100 (370) 901 (204) 352 3220 PERS - Classified Employee 13,579 15,270 11,133 11,909 Total 3200 13,579 15,270 11,133 11,909 3320 OASDHI - Classified Employees 8,967 8,218 6,354 6,467 3325 Medicare Classified Employees 4,308 5,059 3,309 3,325 3335 Medicare Non-teaching Academic 62 62 61 62 Total 3300 13,337 13,340 9,724 9,854 3420 H&W Classified Employees 41,464 42,705 26,236 28,078 3430 H&W Non-teaching Academic 417 455 494 483 Total 3400 41,881 43,160 26,730 28,561 3520 SUI Classified Employees 1,048 3,183 3,608 2,522 3530 SUI Non-teaching Academic 13 31 67 47 Total 3500 1,061 3,214					` '	-
3220 PERS - Classified Employee 13,579 15,270 11,133 11,909 3320 OASDHI - Classified Employees 8,967 8,218 6,354 6,467 3325 Medicare Classified Employees 4,308 5,059 3,309 3,325 3335 Medicare Non-teaching Academic 62 62 61 62 Total 3300 13,337 13,340 9,724 9,854 3420 H&W Classified Employees 41,464 42,705 26,236 28,078 3430 H&W Non-teaching Academic 417 455 494 483 Total 3400 41,881 43,160 26,730 28,561 3520 SUI Classified Employees 1,048 3,183 3,608 2,522 3530 SUI Non-teaching Academic 13 31 67 47 Total 3500 1,061 3,214 3,605 5,251 3620 Work Comp Classified Employees 4,007 5,741 3,605 5,251 3630 W	3130	• •				
Total 3200 13,579 15,270 11,133 11,909 3320 OASDHI - Classified Employees 8,967 8,218 6,354 6,467 3325 Medicare Classified Employees 4,308 5,059 3,309 3,325 3335 Medicare Non-teaching Academic 62 62 61 62 Total 3300 13,337 13,340 9,724 9,854 3420 H&W Classified Employees 41,464 42,705 26,236 28,078 3430 H&W Non-teaching Academic 417 455 494 483 Total 3400 41,881 43,160 26,730 28,561 3520 SUI Classified Employees 1,048 3,183 3,608 2,522 3530 SUI Non-teaching Academic 13 31 67 47 Total 3500 1,061 3,214 3,675 2,569 3620 Work Comp Classified Employees 4,007 5,741 3,605 5,251 3630 Work Comp Non-teching Academic		Total 3100	(370)	901	(204)	332
Total 3200 13,579 15,270 11,133 11,909 3320 OASDHI - Classified Employees 8,967 8,218 6,354 6,467 3325 Medicare Classified Employees 4,308 5,059 3,309 3,325 3335 Medicare Non-teaching Academic 62 62 61 62 Total 3300 13,337 13,340 9,724 9,854 3420 H&W Classified Employees 41,464 42,705 26,236 28,078 3430 H&W Non-teaching Academic 417 455 494 483 Total 3400 41,881 43,160 26,730 28,561 3520 SUI Classified Employees 1,048 3,183 3,608 2,522 3530 SUI Non-teaching Academic 13 31 67 47 Total 3500 1,061 3,214 3,675 2,569 3620 Work Comp Classified Employees 4,007 5,741 3,605 5,251 3630 Work Comp Non-teching Academic	3220	PERS - Classified Employee	13,579	15,270	11,133	11,909
3320 OASDHI - Classified Employees 8,967 8,218 6,354 6,467 3325 Medicare Classified Employees 4,308 5,059 3,309 3,325 3335 Medicare Non-teaching Academic 62 62 61 62 Total 3300 13,337 13,340 9,724 9,854 3420 H&W Classified Employees 41,464 42,705 26,236 28,078 3430 H&W Non-teaching Academic 417 455 494 483 Total 3400 41,881 43,160 26,730 28,561 3520 SUI Classified Employees 1,048 3,183 3,608 2,522 3530 SUI Non-teaching Academic 13 31 67 47 Total 3500 1,061 3,214 3,675 2,569 3620 Work Comp Classified Employees 4,007 5,741 3,605 5,251 3630 Work Comp Non-tching Academic 56 67 66 98 Total 3600 4,063 5,808 3,671 5,349 3930 Othr Benefits Cla				15,270		11,909
3325 Medicare Classified Employees 4,308 5,059 3,309 3,325 3335 Medicare Non-teaching Academic 62 62 61 62 Total 3300 13,337 13,340 9,724 9,854 3420 H&W Classified Employees 41,464 42,705 26,236 28,078 3430 H&W Non-teaching Academic 417 455 494 483 Total 3400 41,881 43,160 26,730 28,561 3520 SUI Classified Employees 1,048 3,183 3,608 2,522 3530 SUI Non-teaching Academic 13 31 67 47 Total 3500 1,061 3,214 3,675 2,569 3620 Work Comp Classified Employees 4,007 5,741 3,605 5,251 3630 Work Comp Non-tching Academic 56 67 66 98 Total 3600 4,063 5,808 3,671 5,349 3920 Othr Benefits Academic Employees 4 <th></th> <td></td> <td></td> <td></td> <td></td> <td></td>						
3335 Medicare Non-teaching Academic 62 62 61 62 Total 3300 13,337 13,340 9,724 9,854 3420 H&W Classified Employees 41,464 42,705 26,236 28,078 3430 H&W Non-teaching Academic 417 455 494 483 Total 3400 41,881 43,160 26,730 28,561 3520 SUI Classified Employees 1,048 3,183 3,608 2,522 3530 SUI Non-teaching Academic 13 31 67 47 Total 3500 1,061 3,214 3,675 2,569 3620 Work Comp Classified Employees 4,007 5,741 3,605 5,251 3630 Work Comp Non-tching Academic 56 67 66 98 Total 3600 4,063 5,808 3,671 5,349 3920 Othr Benefits Classified Employees 534 (168) (98) - 3930 Othr Benefits Academic Employees 4	3320	OASDHI - Classified Employees	8,967	8,218	6,354	6,467
Total 3300 13,337 13,340 9,724 9,854 3420 H&W Classified Employees 41,464 42,705 26,236 28,078 3430 H&W Non-teaching Academic 417 455 494 483 Total 3400 41,881 43,160 26,730 28,561 3520 SUI Classified Employees 1,048 3,183 3,608 2,522 3530 SUI Non-teaching Academic 13 31 67 47 Total 3500 1,061 3,214 3,605 5,251 3620 Work Comp Classified Employees 4,007 5,741 3,605 5,251 3630 Work Comp Non-tching Academic 56 67 66 98 Total 3600 4,063 5,808 3,671 5,349 3920 Othr Benefits Classified Employees 534 (168) (98) - 3930 Othr Benefits Academic Employees 4 (12) 1 -	3325	Medicare Classified Employees	4,308	5,059	3,309	3,325
3420 H&W Classified Employees 41,464 42,705 26,236 28,078 3430 H&W Non-teaching Academic 417 455 494 483 Total 3400 41,881 43,160 26,730 28,561 3520 SUI Classified Employees 1,048 3,183 3,608 2,522 3530 SUI Non-teaching Academic 13 31 67 47 Total 3500 1,061 3,214 3,675 2,569 3620 Work Comp Classified Employees 4,007 5,741 3,605 5,251 3630 Work Comp Non-tching Academic 56 67 66 98 Total 3600 4,063 5,808 3,671 5,349 3920 Othr Benefits Classified Employees 534 (168) (98) - 3930 Othr Benefits Academic Employees 4 (12) 1 -	3335	Medicare Non-teaching Academic	62	62	61	62
3430 H&W Non-teaching Academic Total 3400 417 455 494 483 Total 3400 41,881 43,160 26,730 28,561 3520 SUI Classified Employees 1,048 3,183 3,608 2,522 3530 SUI Non-teaching Academic Total 3500 13 31 67 47 Total 3500 1,061 3,214 3,675 2,569 3620 Work Comp Classified Employees 4,007 5,741 3,605 5,251 3630 Work Comp Non-tching Academic 56 67 66 98 Total 3600 4,063 5,808 3,671 5,349 3920 Othr Benefits Classified Employees 534 (168) (98) - 3930 Othr Benefits Academic Employees 4 (12) 1 -		Total 3300	13,337	13,340	9,724	9,854
3430 H&W Non-teaching Academic Total 3400 417 455 494 483 Total 3400 41,881 43,160 26,730 28,561 3520 SUI Classified Employees 1,048 3,183 3,608 2,522 3530 SUI Non-teaching Academic Total 3500 13 31 67 47 Total 3500 1,061 3,214 3,675 2,569 3620 Work Comp Classified Employees 4,007 5,741 3,605 5,251 3630 Work Comp Non-tching Academic 56 67 66 98 Total 3600 4,063 5,808 3,671 5,349 3920 Othr Benefits Classified Employees 534 (168) (98) - 3930 Othr Benefits Academic Employees 4 (12) 1 -	3420	H&W Classified Employees	41,464	42,705	26,236	28,078
Total 3400 41,881 43,160 26,730 28,561 3520 SUI Classified Employees 1,048 3,183 3,608 2,522 3530 SUI Non-teaching Academic 13 31 67 47 Total 3500 1,061 3,214 3,675 2,569 3620 Work Comp Classified Employees 4,007 5,741 3,605 5,251 3630 Work Comp Non-tching Academic 56 67 66 98 Total 3600 4,063 5,808 3,671 5,349 3920 Othr Benefits Classified Employees 534 (168) (98) - 3930 Othr Benefits Academic Employees 4 (12) 1 -						
3530 SUI Non-teaching Academic 13 31 67 47 Total 3500 1,061 3,214 3,675 2,569 3620 Work Comp Classified Employees 4,007 5,741 3,605 5,251 3630 Work Comp Non-tching Academic 56 67 66 98 Total 3600 4,063 5,808 3,671 5,349 3920 Othr Benefits Classified Employees 534 (168) (98) - 3930 Othr Benefits Academic Employees 4 (12) 1 -		_	41,881	43,160	26,730	
3530 SUI Non-teaching Academic 13 31 67 47 Total 3500 1,061 3,214 3,675 2,569 3620 Work Comp Classified Employees 4,007 5,741 3,605 5,251 3630 Work Comp Non-tching Academic 56 67 66 98 Total 3600 4,063 5,808 3,671 5,349 3920 Othr Benefits Classified Employees 534 (168) (98) - 3930 Othr Benefits Academic Employees 4 (12) 1 -	3520	SUI Classified Employees	1 0/18	3 183	3 608	2 522
Total 3500 1,061 3,214 3,675 2,569 3620 Work Comp Classified Employees 4,007 5,741 3,605 5,251 3630 Work Comp Non-tching Academic 56 67 66 98 Total 3600 4,063 5,808 3,671 5,349 3920 Othr Benefits Classified Employees 534 (168) (98) - 3930 Othr Benefits Academic Employees 4 (12) 1 -				•		
3620 Work Comp Classified Employees 4,007 5,741 3,605 5,251 3630 Work Comp Non-tching Academic 56 67 66 98 Total 3600 4,063 5,808 3,671 5,349 3920 Othr Benefits Classified Employees 534 (168) (98) - 3930 Othr Benefits Academic Employees 4 (12) 1 -	0000	_				
3630 Work Comp Non-tching Academic 56 67 66 98 Total 3600 4,063 5,808 3,671 5,349 3920 Othr Benefits Classified Employees 534 (168) (98) - 3930 Othr Benefits Academic Employees 4 (12) 1 -						
3630 Work Comp Non-tching Academic 56 67 66 98 Total 3600 4,063 5,808 3,671 5,349 3920 Othr Benefits Classified Employees 534 (168) (98) - 3930 Othr Benefits Academic Employees 4 (12) 1 -	3620	Work Comp Classified Employees	4,007	5,741	3.605	5,251
Total 3600 4,063 5,808 3,671 5,349 3920 Othr Benefits Classified Employees 534 (168) (98) - 3930 Othr Benefits Academic Employees 4 (12) 1 -				•		
3930 Othr Benefits Academic Employees 4 (12) 1						
3930 Othr Benefits Academic Employees 4 (12) 1	2020	Other Panafita Classified Employees	E0.4	(400)	(00)	
· · · · · · · · · · · · · · · · · · ·		· ·				-

Riverside Community College District 2012-2013 Final Budget Resource 1080 - Community Education Expenditures

<u>Object</u>	Account Description	Audited Actuals 2009-2010	Audited Actuals 2010-2011	Unaudited Actuals 2011-2012	Final Budget Proposal 2012-2013
	Total 3000 Series	74,089	81,513	54,632	58,594
De also and	Complian				
Books and 4320	Instructional Supplies	940	-	-	-
	Total 4300	940			
4555	Copying and Printing	799	187	120	200
4590	Office/Other Supplies	2,957	4,791	1,515	1,900
	Total 4500	3,756	4,978	1,635	2,100
4644	Repair Parts		184		200
	Total 4600	-	184	<u>-</u>	200
	Total 4000 Series	4,696	5,162	1,635	2,300
Services an	nd Operating Expenses Postage	19,809	19,775	25,007	32,400
5045	Total 5000	19,809	19,775	25,007	32,400
	Total 3000	10,000	10,110	20,007	02,400
5198	Professional Services	289,662	301,124	191,393	195,000
	Total 5100	289,662	301,124	191,393	195,000
5310	Memberships	655	706	655	655
	Total 5300	655	706	655	655
5510	Natural Gas	1,400	1,400	1,100	1,200
5520	Electricity	600	1,664	2,191	2,191
5530 5570	Water	-	431	203	203
5570	Waste Disposal	2,000	121	126	126
	Total 5500	2,000	3,617	3,620	3,720
5622	Class Schedule Printing	56,893	40,465	39,401	48,666
5630	Rents & Leases	5,000	13,559	4,105	7,000
5649	Computer Software Maintenance/Lic	9,000	10,036	10,000	11,334
	Total 5600	70,893	64,060	53,506	67,000
5740	Advertising	2,048	1,598	-	10,000
	Total 5700	2,048	1,598	<u>-</u>	10,000
F	Outside Comisses at 10 cm.	45 500	10.100	4.4.400	44.400
5890	Outside Services and Operating Costs	15,520	10,400	14,400	14,400
5892	Bank Card Charges	10,557	9,579	7,198	7,600
	Total 5800	26,077	19,979	21,598	22,000
	Total 5000 Series	411,145	410,859	295,779	330,775
	Total Expenditures	795,731	858,260	585,425	625,254

Contingency/Fund Balance

Riverside Community College District 2012-2013 Final Budget Resource 1080 - Community Education Expenditures

<u>Object</u>	Account Description	A	udited ctuals 09-2010	A	audited actuals 10-2011	Unaudited Actuals 2011-2012	Pro	Budget posal 2-2013
7910	Unrestricted Total 7900 Total 7000 Series		(90,690) (90,690) (90,690)		(47,023) (47,023) (47,023)	(49,063) (49,063) (49,063)		(16,901) (16,901) (16,901)
	ource 1080 res/Contingency/Fund Balance	\$	705,041	\$	811,237	\$ 536,362	\$	608,353

RIVERSIDE COMMUNITY COLLEGE DISTRICT FUND 11, RESOURCE 1090 - PERFORMANCE RIVERSIDE

FINAL BUDGET 2012-2013

INCOME

Unaudited Beginning Balance, July 1	\$	(269,707)
Local Income	_	735,931
Total Available Funds (TAF)	\$	466,224

EXPENDITURES

Object Code

2000	Classified Salaries	\$ 262,398
3000	Employee Benefits	110,605
4000	Books and Supplies	18,749
5000	Services and Operating Expenses	 343,600
	Total Expenditures	735,352
7900	Contingency / Reserves / (Deficit)	 (269,128)
	Total Resource 1090 Including Contingency / Reserves	\$ 466,224

Riverside Community College District 2012-2013 Final Budget Resource 1090 - Performance Riverside Income

	Account Description		Audited Actuals 2009-2010	Audited Actuals <u>2010-2011</u>	Unaudited Actuals 2011-2012	Final Budget Proposal 2012-2013
1.0 Federal	Income					
8190	Other Federal Revenue		\$ 10,000	\$ -	\$ -	\$ -
		Total 1.0	10,000			<u> </u>
2.0 Local In	come					
8820	Donations		50,000	184,000	5,250	125,901
8848	Box Office Receipts		593,753	640,113	578,838	595,000
8860	Interest Income		79	88	29	30
8890	Other Local Income		26,057	21,872	10,963	15,000
		Total 2.0	669,889	846,073	595,080	735,931
3.0 Incomin	a Transfer					
8999	From Resource 1000		193,257	-	730,982	-
		Total 3.0	193,257		730,982	
4 0 Beginni	ng Balance July 1		(768,842)	(755,982)	(784,316)	(269,707)
4.0 Degillilli	ng balance July 1	Total 4.0	(768,842)	(755,982)	(784,316)	(269,707)
Total Availa	ıble Funds		\$ 104,304	\$ 90,091	<u>\$ 541,746</u>	\$ 466,224

Riverside Community College District 2012-2013 Final Budget Resource 1090 - Performance Riverside Expenditures

<u>Object</u>	Account Description	Audited Actuals 2009-2010	Audited Actuals 2010-2011	Unaudited Actuals 2011-2012	Final Budget Proposal 2012-2013
Classified S	<u>Salaries</u>				
2118	Full Time Administrator	\$ 62,372	\$ 64,058	\$ 69,261	\$ 74,518
2119	Classified Full Time	186,353	191,604	165,471	125,400
2129	Permanent Part-Time	-	-	32,169	31,980
2139	Classified Hourly	43,287	40,334	28,264	30,000
2190	Special Projects	19,434	18,374	11,400	
	Total 2100	311,446	314,369	306,565	261,898
2349	Classified Overtime	916	5,103	11,448	500
	Total 2300	916	5,103	11,448	500
	Total 2000 Series	312,362	319,472	318,013	262,398
Employee E	Benefits				
3220	PERS Classified Employee	23,911	27,483	26,513	26,318
	Total 3200	23,911	27,483	26,513	26,318
3320	OASDHI Classified Employee	16,489	17,069	16,079	14,409
3325	Medicare Classified Employee	4,475	4,565	4,444	3,805
	Total 3300	20,964	21,634	20,523	18,214
3420	H&W Classified Employee	61,224	66,114	71,981	57,178
5.25	Total 3400	61,224	66,114	71,981	57,178
3520	SUI Classified Employee	954	2,295	4,957	2,886
0020	Total 3500	954	2,295	4,957	2,886
		4.070	4.000	4.040	0.000
3620	Work Comp Classified Employee	4,070	4,968	4,843	6,009
	Total 3600	4,070	4,968	4,843	6,009
3920	Other Benefits Classified Employee	1,401	275	1,149	
	Total 3900	1,401	275	1,149	
	Total 3000 Series	112,526	122,770	129,966	110,605
Books and	Supplies				
4555	Copying and Printing	13,816	14,966	11,392	12,000
4580	Theater Supplies	8,954	13,078	6,309	6,000
4590	Office/Other Supplies	2,318	1,087	1,320	749
	Total 4500	25,088	29,131	19,021	18,749
	Total 4000 Series	25,088	29,131	19,021	18,749
Services an	nd Operating Expenses				
5045	Postage	1,465	2,711	1,607	1,500
	Total 5000	1,465	2,711	1,607	1,500
5194	Filming	1,225	1,125	-	-
5198	Professional Services	163,795	172,540	130,817	214,000

Riverside Community College District 2012-2013 Final Budget Resource 1090 - Performance Riverside Expenditures

<u>Object</u>	Account Description	Audited Actuals 2009-2010	Audited Actuals <u>2010-2011</u>	Unaudited Actuals 2011-2012	Final Budget Proposal 2012-2013
	Total 5100	165,020	173,665	130,817	214,000
5210	Mileage	1,565	692	30	-
5219	Other Travel Expense	739	1,020	693	-
5220	Conference Attendance	-	586	-	-
	Total 5200	2,304	2,298	723	
5520	Electricity	700	700	700	700
5541	Cellular Telephone	2,069	1,906	841	-
5550	Laundry & Cleaning	<u> </u>	100	142	
	Total 5500	2,769	2,706	1,683	700
5630	Rents & Leases	31,782	78,612	52,164	58,400
5632	Scenic Rentals	22,975	9,863	10,609	11,000
5633	Costume Rentals	24,297	12,116	20,298	14,000
5644	Repairs	-	235	-	-
5649	Computer Software Maintenance/Lic	-	40	-	-
5650	Transportation Contracts	9,666	7,706	11,378	8,500
	Total 5600	88,720	108,572	94,449	91,900
5740	Advertising	8,150	7,207	6,045	30,000
5790	Other Legal Fees	500		150	<u>=</u>
	Total 5700	8,650	7,207	6,195	30,000
5890	Outside Svcs. and Operating Costs	109,843	97,293	103,427	-
5892	Bank Card Charges	6,540	8,583	5,552	5,500
	Total 5800	116,382	105,876	108,979	5,500
	Total 5000 Series	385,311	403,035	344,453	343,600
	Total Expenditures	835,287	874,407	811,453	735,352
Contingenc	y/Fund Balance				
7910	Unrestricted	(730,983)	(784,316)	(269,707)	(269,128)
	Total 7900	(730,983)	(784,316)	(269,707)	(269,128)
	Total 7000 Series	(730,983)	(784,316)	(269,707)	(269,128)
Total Reso	ource 1090				
Expenditu	res/Contingency/Fund Balance	\$ 104,304	\$ 90,091	\$ 541,746	\$ 466,224

RIVERSIDE COMMUNITY COLLEGE DISTRICT FUND 11, RESOURCE 1110 - BOOKSTORE (CONTRACTOR-OPERATED)

FINAL BUDGET 2012-2013

INCOME

Unaudited Beginning Balance, July 1	\$ 56,242
Local Income	 689,092
Total Available Funds (TAF)	\$ 745,334

EXPENDITURES

Object Code		
5000	Services and Operating Expenses	\$ 43,920
7390	Interfund Transfer to Resource 3200	441,414

8999 Intrafund Transfer to Resource 1000 _____250,000

Total Expenditures 735,334

7900 * Contingency / Reserves 10,000

Total Resource 1110 Including Contingency / Reserves \$ 745,334

Riverside Community College District 2012-2013 Final Budget Resource 1110 - Bookstore Contractor-Operated Income

	Account Description		Audited Actuals 009-2010		Audited Actuals <u>2010-2011</u>	naudited Actuals 011-2012	ı	nal Budget Proposal <u>012-2013</u>
1.0 Local Ir	ncome							
8847	Bookstore Commissions		\$ 818,862	\$	636,787	\$ 572,998	\$	688,824
8860	Interest		2,634		1,230	268		268
8890	Reimbursable Expenses		5,000			 		_
	•	Total 1.0	 826,496	_	638,018	 573,266		689,092
2.0 Beginning Balance July 1			96,799		46,735	 10,190		56,242
•		Total 2.0	 96,799	_	46,735	 10,190		56,242
Total Availa	able Funds		\$ 923,295	\$	684,753	\$ 583,456	\$	745,334

Riverside Community College District 2012-2013 Final Budget Resource 1110 - Bookstore Contractor - Operated Expenditures

<u>Object</u>	Account Description	Audited Actuals 2009-2010	Audited Actuals 2010-2011	Unaudited Actuals 2011-2012	Final Budget Proposal 2012-2013
Services an	d Operating Expenses				
5045	Postage	<u>\$ 151</u>	\$ 230	\$ 320	\$ 320
	Total 5000	151	230	320	320
5510	Natural Gas	2,200	2,200	2,200	2,200
5520	Electricity	41,400	41,400	41,400	41,400
	Total 5500	43,600	43,600	43,600	43,600
	Total 5000 Series	43,751	43,830	43,920	43,920
Interfund Tr	ransfer				
7390	To Resource 3200	529,809	382,790	323,129	441,414
	Total 7300	529,809	382,790	323,129	441,414
Intrafund Tr	ransfer				
8999	To Resource 1000	303,000	247,943	160,165	250,000
	Total 8999	303,000	247,943	160,165	250,000
	Total Expenditures	876,560	674,563	527,214	735,334
Contingenc	y/Fund Balance				
7910	Unrestricted	46,735	10,190	56,242	10,000
	Total 7900	46,735	10,190	56,242	10,000
	Total 7000 Series	576,544	392,980	379,371	451,414
Total Reso	ource 1110				
Expenditu	res/Contingency/Fund Balance	\$ 923,295	<u>\$ 684,753</u>	<u>\$ 583,456</u>	\$ 745,334

RIVERSIDE COMMUNITY COLLEGE DISTRICT FUND 12, RESOURCE 1120 - CENTER FOR SOCIAL JUSTICE AND CIVIL LIBERTIES

FINAL BUDGET 2012-2013

INCOME

Unaudited Beginning Balance, July 1	\$ -
Local Income	 50,000
Total Available Funds (TAF)	\$ 50,000

EXPENDITURES

Object Code

1000	Academic Salaries	\$ 11,000
3000	Employee Benefits	533
4000	Books and Supplies	2,500
5000	Services and Operating Expenses	 35,967
	Total Expenditures	 50,000
7900	* Contingency / Reserves	
	Total Resource 1120 Including Contingency / Reserves	\$ 50,000

Riverside Community College District 2012-2013 Final Budget Resource 1120 - Center for Social Justice and Civil Liberties Income

	Account Description		Audited Actuals 2009-2010	Audited Actuals 2010-2011	Unaudited Actuals 2011-2012	Final Budget Proposal 2012-2013
1.0 Local In	come					
8890	City of Riverside		\$ -	\$ -	\$ -	\$ 50,000
		Total 1.0			. <u> </u>	50,000
2.0 Beginnii	ng Balance July 1				<u> </u>	
		Total 2.0				
Total Availa	ıble Funds		\$ -	\$ -	\$ -	\$ 50,000

Riverside Community College District 2012-2013 Final Budget

Resource 1120 - Center for Social Justice and Civil Liberties Expenditures

<u>Object</u>	Account Description	Audited Actuals 2009-2010	Audited Actuals <u>2010-2011</u>	Unaudited Actuals 2011-2012	Final Budget Proposal <u>2012-2013</u>
Academic S	Salaries				
1219	Counselors/Librarians/Release Time	\$ -	\$ -	\$ -	\$ 11,000
	Total 1200				11,000
	Total 1000 Series				11,000
Employee E	Benefits				
3335	Medicare - Academic Non-Teaching				160
	Total 3300				160
3530	SUI - Academic Non-Teaching				121
	Total 3500				121
3620	Work Comp - Academic Non-Teaching				252
	Total 3600				252
	Total 3000 Series				533
Books and	Supplies				
4590	Office/Other Supplies				2,500
	Total 4500				2,500
	Total 4000 Series				2,500
Services an	d Operating Expenses				
5198	Professional Services				22,467
	Total 5100			-	22,467
5310	Memberships				3,500
	Total 5300				3,500
5510	Natural Gas	-	-	-	2,040
5520	Electricity	-	-	-	3,960
5530	Water				1,500
	Total 5500				7,500
5740	Advertising				
	Total 5700				2,500
	Total 5000 Series				35,967
	Total Expenditures				50,000
Contingenc	y/Fund Balance				
7910	Unrestricted				
	Total 7900				
	Total 7000 Series				

Backup September 18, 2012 Page 113 of 182

Riverside Community College District 2012-2013 Final Budget

Resource 1120 - Center for Social Justice and Civil Liberties Expenditures

<u>Object</u>	Account Description	Audited Actuals 2009-2010		Audited Actuals 2010-2011	Ac	udited tuals 1-2012	inal Budget Proposal 2012-2013
Total Resource	e 1120						
Expenditures/	Contingency/Fund Balance	\$	- 5	\$	- \$	-	\$ 50,000

RIVERSIDE COMMUNITY COLLEGE DISTRICT FUND 11, RESOURCE 1170 - CUSTOMIZED SOLUTIONS

FINAL BUDGET 2012-2013

INCOME

Unaudited Beginning Balance, July 1	\$	73,559
Local Income	-	230,000
Total Available Income (TAF)	\$	303,559

EXPENDITURES

Object Code

2000	Classified Salaries	\$ 59,603
3000	Employee Benefits	26,175
4000	Books and Supplies	9,600
5000	Services and Operating Expenses	 116,401
	Total Expenditures	211,779
7900	* Contingency / Reserves	 91,780
	Total Resource 1170 Including Contingency / Reserves	\$ 303,559

^{* 5%} Contingency reserve calculated from TAF equals \$15,178

Riverside Community College District 2012-2013 Final Budget Resource 1170 - Customized Solutions Income

	Account Description	Audited Actuals 2009-2010	Audited Actuals 2010-2011	Unaudited Actuals 2011-2012	Final Budget Proposal 2012-2013
1.0 Local Inc	come				
8831	2 Sisters Food Group SPP 429	\$ 6,550	\$ (2,400)	\$ -	\$ -
8831	American Electrical Supply SPP 447	-	-	200	-
8831	Butte-Glenn CCD SPP 483	21,081	-	(3,440)	-
8831	Circor Aerospace, Inc. SPP 420	-	10,800	-	-
8831	City of Moreno Valley SPP 439	8,375	3,864	-	-
8831	City of M.V. Block Grant SPP 479	66,443	12,107	-	-
8831	City of Rvrsd Human Resrc SPP 484	16,608	4,607	20,093	22,000
8831	CMTC 2004 ETP Subcontract SPP 437	45,000	-	-	-
8831	College of the Desert SPP 460	9,606	-	-	-
8831	El Camino Community College Dist SPP 423	-	16,200	23,065	150,000
8831	First Nations Employment Society SPP 421	14,178	-	-	-
8831	LACC - Kaiser Permanente SPP 472	-	14,392	24,754	-
8831	McClane Company SPP 433	22,750	6,250	-	-
8831	REVIT SPP 489	-	-	4,500	-
8831	Riverside Community Hospital SPP 440	-	-	2,000	2,000
8831	Riverside County Office of Education SPP 45	-	-	3,074	5,000
8831	Estimated Future Contracts SPP 481	-	-	-	50,800
8860	Interest	904	290	243	200
	Total 1.0	211,495	66,111	74,489	230,000
2.0 Beginnir	ng Balance July 1	83,605	71,173	54,549	73,559
-	Total 2.0	83,605	71,173	54,549	73,559
Total Availa	ble Funds	\$ 295,100	\$ 137,284	\$ 129,038	\$ 303,559

Riverside Community College District 2012-2013 Final Budget Resource 1170 - Customized Solutions Expenditures

<u>Object</u>	Account Description	Audited Actuals 2009-2010	Audited Actuals 2010-2011	Unaudited Actuals 2011-2012	Final Budget Proposal 2012-2013
Academic S	Salaries				
1330	Part-Time Teaching Fall	\$ -	\$ -	\$ 4,036	\$ -
1331	Part-Time Teaching Summer	-	1,345	2,691	-
1333	Part-Time Teaching Spring	-	2,691	-	-
1335	Regular - Overload Fall	-	-	2,595	-
1337	Regular - Overload Winter			865	
	Total 1300		4,036	10,187	
1490	Academic Special Project			7,250	
	Total 1400			7,250	
	Total 1000 Series		4,036	17,437	
Classified S	Salaries .				
2118	Full Time Administrator	38,066	13,803	1,880	39,258
2119	Full Time Regular	28,352	18,372	2,058	20,345
	Total 2100	66,419	32,175	3,938	59,603
2230	Part-time Hourly Instructional Aides			384	
	Total 2200			384	
	Total 2000 Series	66,419	32,175	4,322	59,603
Employee E	<u>Senefits</u>				
3110	STRS - Teachers & Aides	-	333	840	-
3130	STRS - Academic Non-Teaching			599	
	Total 3100		333	1,439	
3220	PERS Classified	6,278	3,669	544	6,805
	Total 3200	6,278	3,669	544	6,805
3315	Medicare - Teachers & Aides	-	59	153	-
3320	OASDHI Classified	4,009	2,125	309	3,695
3325	Medicare Classified	938	497	72	864
3335	Medicare - Academic Non-Teaching			105	<u> </u>
	Total 3300	4,947	2,680	639	4,559
3420	H&W Classified	10,282	6,190	948	12,790
	Total 3400	10,282	6,190	948	12,790
3510	SUI - Teachers & Aides	-	49	170	-
3520	SUI Classified	194	247	80	656
3530	SUI - Academic Non-Teaching			117	
	Total 3500	194	296	367	656
3610	WC - Teachers & Aides	-	63	166	_
3620	Work Comp Classified	847	538	78	1,365

Riverside Community College District 2012-2013 Final Budget Resource 1170 - Customized Solutions Expenditures

<u>Object</u>	Account Description	Audited Actuals 2009-2010	Audited Actuals 2010-2011	Unaudited Actuals 2011-2012	Final Budget Proposal 2012-2013
3630	WC - Academic Non-Teaching	_	_	114	-
0000	Total 3600	847	601	358	1,365
3920/30	Other Benefits	389	(419)	(226)	<u>-</u>
	Total 3900	389	(419)	(226)	
	Total 3000 Series	22,936	13,351	4,069	26,175
Books and	<u>Supplies</u>				
4555	Copying and Printing	632	182	11	200
4590	Other Supplies	311	117	250	250
4599	Cont Ed Instr Suppl	2,897	2,264	1,604	9,150
	Total 4500	3,840	2,563	1,865	9,600
	Total 4000 Series	3,840	2,563	1,865	9,600
Services an 5045	d Operating Expenses Postage	47	10	125	260
3043	Total 5000	47	10	125	260
	10tai 3000				
5210	Mileage	_	119	250	1,050
	Total 5200		119	250	1,050
	. 5 5				<u> </u>
5310	Memberships and Dues	500	<u>-</u>	<u>-</u>	<u>-</u>
	Total 5300	500	<u>-</u>		
5520	Electricity	1,647	2,427	2,238	3,000
5530	Water	873	709	254	1,000
5540	Telephone	790	627	-	1,000
5541	Cellular Telephone	2,033	1,846	1,267	2,000
5570	Waste Disposal	96	197	158	200
	Total 5500	5,438	5,806	3,917	7,200
5622	Printing - Class Schedule	_	_	_	2,000
5630	Rents and Leases	6,587	1,976	_	2,000
5644	Repairs	390	-	_	_
	Total 5600	6,977	1,976	-	2,000
5740	Advertising	-	-	-	500
5790	Licenses, Permits, and Other Fees	11	<u>-</u>	_	
	Total 5700	11	<u>-</u> .		500
5890	Outside Services and Operating Costs	117,758	22,698	23,496	105,391
	Total 5800	117,758	22,698	23,496	105,391
	Total 5000 Series	130,731	30,609	27,788	116,401
	Total Expenditures	223,926	82,735	55,481	211,779

Riverside Community College District 2012-2013 Final Budget Resource 1170 - Customized Solutions Expenditures

<u>Object</u>	Account Description	Audited Actuals 2009-2010	Audited Actuals 2010-2011	Unaudited Actuals 2011-2012	Final Budget Proposal 2012-2013
Contingend	cy/Fund Balance				
7910	Unrestricted	71,173	54,549	73,559	91,780
	Total 7900	71,173	54,549	73,559	91,780
	ource 1170 ires/Contingency/Fund Balance	\$ 295,100	\$ 137,284	\$ 129,040	\$ 303,559

RIVERSIDE COMMUNITY COLLEGE DISTRICT FUND 12, RESOURCE 1180 - REDEVELOPMENT PASS - THROUGH

FINAL BUDGET 2012-2013

INCOME

Unaudited Beginning Balance, July 1	\$	6,167,452
Local Income	_	1,423,300
Total Available Income (TAF)	\$	7,590,752

EXPENDITURES

\sim		~ .
()r	いロヘナ	Code
\mathbf{v}	ハロし	COUC

5000	Services and Operating Expenses	\$ 350,604
6000	Capital Outlay	 3,321,363
	Total Expenditures	3,671,967
7900	* Contingency / Reserves	 3,918,785
	Total Resource 1180 Including Contingency / Reserves	\$ 7,590,752

^{* 5%} Contingency reserve calculated from TAF equals \$379,538

Riverside Community College District 2012-2013 Final Budget Resource 1180 - Redevelopment Pass-Through Income

	Account Description		Audited Actuals 2009-2010		Audited Actuals 2010-2011		Unaudited Actuals 2011-2012		Final Budget Proposal 2012-2013
1.0 Local Ir	ncome								
8850	Rents & Leases	\$	-	\$	-	\$	6,707	\$	6,700
8890	Redevelopment Agency Pass-Thru		1,613,435		1,387,953		1,297,251		1,365,000
8860	Interest		145,473		75,722		51,155		51,600
	Total 1.0		1,758,909		1,463,675		1,355,113	_	1,423,300
2.0 Beginni	ing Balance July 1		7,564,112		9,042,422		9,407,665		6,167,452
•	Total 2.0	_	7,564,112	_	9,042,422	_	9,407,665	_	6,167,452
Total Avail	able Funds	\$	9,323,021	\$	10,506,097	\$	10,762,778	\$	7,590,752

Riverside Community College District 2012-2013 Final Budget Resource 1180 - Redevelopment Pass-Through Expenditures

<u>Object</u>	Account Description	Audited Actuals 2009-2010	Audited Actuals 2010-2011	Unaudited Actuals 2011-2012	Final Budget Proposal 2012-2013
Services an	d Operating Expenses				
5110	Consultants	\$ 77,713	\$ 114,600	\$ 363,889	\$ 141,804
	Total 5100	77,713	114,600	363,889	141,804
5510	Natural Gas	1,807	1,657	6,533	7,500
5520	Electricity	49,971	52,702	60,254	62,000
5530	Water	1,741	1,712	2,031	2,300
5540	Telephone	-	3,886	-	-
5570	Waste Disposal	2,302	2,955	5,404	2,600
	Total 5500	55,821	62,912	74,222	74,400
5630	Rents & Leases				134,400
	Total 5600				134,400
5790	Licenses, Permits, and Other Fees	<u> </u>	246		
	Total 5700		246		
5890	Other Services	<u> </u>	15,367	139,682	
	Total 5800		15,367	139,682	
	Total 5000 Series	133,533	193,125	577,793	350,604
Capital Out	lav.				
Buildings	<u>ay</u>				
6216	Construction	_	_	_	3,151,924
6219	Other	-	77,118	14,684	-
6221	Advertising / Legal	-	2,853	- 1,001	_
6222	Engineering	-	-,	1,232	_
6223	Architect's Fees	-	417,456	104,309	19,000
6224	Testing	-	8,900	27,218	18,000
6225	Demolition/Grading	-	79,118	76,338	, -
6226	Remodel	147,066	19,849	3,046,674	27,300
6227	Fixtures/Fixed Equipment	-	42,369	-	27,590
6229	Other		159,667	495,976	37,031
	Total 6200	147,066	807,330	3,766,431	3,280,845
Equipment					
6481	Equip Add'l <\$5000	-	6,849	99,489	25,849
6482	Equip Add'l >\$5000	-	-	149,151	14,669
6485	Computer Equip Add'l <\$4999	-	-	5,460	-
6486	Computer Equip Add'l >5000		91,128		
	Total 6400		97,977	254,100	40,518
	Total 6000 Series	147,066	905,307	4,020,531	3,321,363
	Total Expenditures	280,599	1,098,432	4,598,324	3,671,967

Riverside Community College District 2012-2013 Final Budget Resource 1180 - Redevelopment Pass-Through Expenditures

<u>Object</u>	Account Description	Audited Actuals 2009-2010	Audited Actuals 2010-2011	Unaudited Actuals 2011-2012	Final Budget Proposal 2012-2013
Contingend	cy/Fund Balance				
7920	Restricted	9,042,422	9,407,665	6,164,454	3,918,785
	Total 7900	9,042,422	9,407,665	6,164,454	3,918,785
	ource 1180 ires/Contingency/Fund Balance	\$ 9,323,021	\$ 10,506,097	\$ 10,762,778	\$ 7,590,752

RIVERSIDE COMMUNITY COLLEGE DISTRICT FUND 12, RESOURCE 1190 - GRANTS AND CATEGORICAL PROGRAMS

FINAL BUDGET 2012-2013

INCOME

Unaudited Beginning Balance, July 1		\$ -
Federal Income	\$ 17,267,940	
State Income	9,867,839	
Local Income	4,081,975	
Intrafund Transfers	1,730,112	
Total Income		32,947,866
Total Available Funds (TAF)		\$ 32,947,866

EXPENDITURES

Object Code			
1000	Academic Salaries	\$	4,258,878
2000	Classified Salaries		7,860,093
3000	Employee Benefits		3,759,939
4000	Books and Supplies		2,983,784
5000	Services and Operating Expenses		8,143,549
6000	Capital Outlay		3,780,936
7600	Student Grants / Bus Passes		2,160,687
	Total Expenditures		32,947,866
7900	Contingency / Reserves	_	<u>-</u>
	Total Resource 1190 Including Contingency / Reserves	\$	32,947,866

Riverside Community College District 2012-2013 Final Budget Resource 1190 - Grants and Categorical Program Income

	Account Description	Audited Actuals 2009-2010	Audited Actuals 2010-2011	Unaudited Actuals 2011-2012	Final Budget Proposal 2012-2013
1 0 Fodovol	Umaama				
1.0 Federal 8190	Social Innovation Student Leadership SPP 027	\$ -	\$ 4,878	\$ 4,117	\$ -
8120	Upward Bound TRIO Riverside SPP 039	301,460	316,226	254,169	298,982
8190	Comm College Initiative for Egypt SPP 093	205,573	-	201,100	200,002
8190	Comm College Initiative for Egypt, Phase II SPP 094	17,705	15,038	_	_
8190	Foster and Kinshipcare SPP 098	65,240	49,421	54,537	66,718
8190	Foster and Kinship Provider Training SPP 099	67,264	67,772	-	-
8170	VTEA Tech Prep SPP 101	201,814	335,129	_	-
8170	Tech Prep Regional Coord Project SPP 102	233,300	-	-	-
8120	SSS Trio - Moreno Valley 10/15 SPP 104	-	180,925	180,494	291,180
8120	SSS Rise - Norco 10/15 SPP 105	-	76,485	280,088	289,787
8120	SSS Trio - Riverside 10/15 SPP 106	-	70,903	260,529	314,928
8190	Tri-Tech Small Bus Development SPP 109	165,366	72,608	257,392	300,000
8190	Tri-Tech Small Bus Development SPP 111	27,634	-	-	-
8190	Tri-Tech Small Business Jobs Act SPP 113	-	-	61,724	281,522
8190	Tri-Tech Small Bus Development SPP 131	126,120	192,080	223,892	76,108
8120	Title VI Global Logistics Program SPP 133	-	235,496	-	-
8190	ARRA So Calif Logistics Tech Collaborative SPP 140	41,863	-	284,618	191,459
8130	Calif. Transportation & Logistics Inst. SPP 141	15,359	-	-	, -
8120	Upward Bound TRIO Norco CNUSD2 SPP 143	292,570	252,528	273,499	132,988
8120	Upward Bound TRIO Norco Norte Vista SPP 144	227,131	200,332	186,715	-
8190	Procurement Assistance SPP 145	249,418	109,416	143,025	154,507
8190	Procurement Assistance SPP 147	-	129,075	129,508	-
8120	Title V Riverside SPP 150	37,492	-	-	-
8120	Title V Moreno Valley SPP 152	14,693	-	-	-
8120	Title V Chaffey CC SPP 153	67,378	-	-	-
8120	Title V HSI Coop MV/UCR SPP 154	558,000	485,355	69,547	41,778
8120	Title V HSI Coop MV/Norco SPP 155	280,715	256,010	6,354	-
8120	Title V Norco Campus 09/14 SPP 156	296,484	691,022	492,247	812,865
8190	RCOE Foster Youth Indep. Lvg. Pgm. SPP 157	63,520	80,144	92,478	94,236
8190	ARRA Equip to Enhance Trng for Health Prof SPP 179	-	215,461	39,980	-
8190	Workability Grant SPP 183	275,380	230,409	197,234	290,060
8190	ARRA Dept of Rehab - Workability SPP 184	5,617	37,327	-	-
8120	Title V Moreno Valley Campus 09/14 SPP 194	481,171	421,934	548,767	848,111
8120	Title V HSI Coop Program Norco CSUSB SPP 195	-	447,049	783,140	1,055,469
8120	Title V HSI Pathways to Excellence SPP 196	-	-	138,661	1,083,757
8120	Title V HSI Stem and Articulation Programs SPP 199	-	-	150,859	1,580,980
8130	WIA Allied Health Prog Expansion FP2 SPP 204	-	198,476	304,097	-
8130	WIA Allied Health Prog Expansion SPP 206	172,386	313,611	-	-
8190	Allied Health - Health Care and Facilities SPP 207	188,543	19,720	120,775	-
8190	Allied Health - Health Care and Facilities SPP 208	-	-	75,806	72,694
8190	California State Trade Export Program SPP 209	-	-	170,812	169,090
8130	ARRA Allied Hlth Prog Stimls Exp Proj, Phs II SPP 210	107,675	247,810	-	-
8190	Affordable Care Act - Expansion of PA Trng SPP 213	-	-	196,376	1,921,432
8190	Pre-Emancipation Services (2011-2012) SPP 218	124,781	124,773	108,971	68,380

	Account Description	Audited Actuals 2009-2010	Audited Actuals 2010-2011	Unaudited Actuals 2011-2012	Final Budget Proposal 2012-2013
9400	Post Empreination Continue (2011, 2012) CRR 210	00 224	04 000	102 417	62 120
8190 8100	Post-Emancipation Services (2011-2012) SPP 219 Bit Ctt Emancipation Spr. (2011-2012) SPP 230	88,331	84,823	102,417	63,120
8190 8120	Riv Cty Emancipation Srvc (2011-2012) SPP 220	886,450	887,292	653,990	268,975
8120	Child Care Access (ECS) SPP 229	19,585	47.475	47.400	47.500
8190	ECS Consortium Grant SPP 230	17,499	17,475	17,400	17,500
8190	Nursing Scholarships for Disadvtged Stdnts SPP 233	-	176,179	(4,538)	-
8190	ARRA Nursing Schol for Disadvtged Stdnts SPP 234	-	114,352	-	-
8190	PA Scholarships for Disadvtged Stdnts SPP 235	-	24,072	-	-
8190	ARRA PA Scholarships for Disadvtged Stdnts SPP 236	-	10,766	10.274	-
8190	PA Scholarships for Disadvtged Stdnts 11/12 SPP 237	-	4 400	10,374	-
8190 8100	Youth Empowerment Strategies for Success SPP 239	125 604	1,482	500	-
8190 8120	CDC-WORKs! Program SPP 240 Student Support Services TRIO Norce SPR 241	125,604	55,513	-	-
8120	Student Support Services TRIO Norco SPP 241 Student Support Services TRIO - Norco 10/15 SPP 242	246,413	49,812	266,030	307,164
8190	Comm Action Partnership of Riv Cty SPP 246	- 153,674	134,901 87,390	200,030	307,104
8130	WIA/ARRA Comm Clg Class Size Training SPP 247	645,208	635,118	_	_
8190	Nursing Education Pract. & Retention SPP 251	322,879	29,409	50,304	-
8190	Fast Track to the AND Prog SPP 253	27,057	8,356	29,824	185,124
8190	Nursing Ed Practice & Retention 10/13 SPP 257	21,031	228,636	385,604	385,724
8190	City of Riverside - CDBG - HUD SPP 280	23,617	220,030	303,004	303,724
8120	Upward Bound - AUSD SPP 284	20,017	_	16,466	245,855
8120	Upward Bound - Centennial SPP 285	_	_	10,400	307,678
8120	Upward Bound - Corona SPP 286	_	_	_	250,000
8130	ARRA Summer Work Experience Prog SPP 309	13,767	346,188	_	200,000
8130	SYEP Independent Living Youth Acad SPP 310	415,660	-	_	_
8140	ARRA Subsidized Time-Ltd Emplymt Prog SPP 311	17,451	69,137	_	_
8190	CCRAA Access to Success SPP 313	445,309	695,865	45,802	_
8190	CCRAA Step Up to Success Coop SPP 314	1,023,358	720,301	67,027	_
8190	CCRAA Project Success Prog SPP 315	1,325,811	546,897	26,272	_
8190	NSF Nat'l Ctr Logistics & Supply SPP 321	21,459	-	,	-
8190	NSF Logistics Technicians: Goods to Go SPP 322	170,704	256,274	234,379	-
8190	NSF Supply Chain Technology Education SPP 323	-	-	419,174	1,355,587
8120	Project Technology Access Program SPP 324	-	-	378,267	1,357,309
8120	FIPSE Public Safety Education & Training SPP 341	-	114,546	242,812	242,641
8120	Fund for Improvement SPP 342	31,947	-	-	-
8190	UCR/TQE Grant SPP 347	25,540	-	-	-
8190	Water Quality Research SPP 348	50,080	-	-	-
8190	USDA Soil Science SPP 351	100,284	11,679	67,769	-
8190	UCR/USDA Building Bridges Nano-Water SPP 353	-	1,600	7,200	89,141
8130	CA Gang Reduction, Intervention & Preventn SPP 354	-	-	15,752	29,848
8170	Gateway to College - Tech Prep SPP 363	210,917	197,685	-	-
8140	TANF 50% SPP 366	100,423	136,689	154,030	147,190
8140	CalWorks SPP 367	39,457	-	-	-
8170	VTEA SPP 370	895,019	1,005,549	998,721	1,271,542
8170	CTE Transitions SPP 371	-	-	231,981	148,167
8170	VTEA Title IIA State Leadrshp SPP 377	153,233	154,935	146,467	150,000
8190	Bulletproof Vest Partnership SPP 386	-	1,516	3,054	8,344
	Total 1.0	12,508,386	12,881,850	10,657,491	17,267,940

	Account Description	Audited Actuals 2009-2010	Audited Actuals 2010-2011	Unaudited Actuals 2011-2012	Final Budget Proposal 2012-2013
2.0 State Inc		0.44.000			
8627	Career Tech Education - Fiscal Agent SPP 013	341,999	-	-	-
8659	Basic Skills ESL 07/08 SPP 022	323,417	425.000	-	-
8659	Basic Skills ESL 08/09 SPP 023	411,757	135,090	27 202	-
8659 8650	Basic Skills ESL 10/13 SPP 024	187,761	237,739	27,203	- 6 201
8659 8650	Basic Skills ESL 10/12 SPP 025	-	260,174	101,809 170,735	6,291
8659 8627	Basic Skills ESL 11/12 SPP 026	-	2 222	21,572	166,868
8659	CSUSB Bridges Stem Cell Research SPP 028 Basic Skills ESL 12/13 SPP 029	-	2,822	21,572	12,900
8659	CTE Strength Career Tech Ed SB70 SPP 033	(25.242)	-	-	337,603
8659	CTE Community Collaborative Proj-Unite SPP 034	(35,342) 178,153	-	_	-
8659	CTE Teacher Preparation Pipeline SPP 035	23,829	-	_	-
8659	CTE Community Collaborative Proj-Suppl SPP 037	8,793		_	
8659	CA Articulation NBR SPP 046	1,607			_
8659	Song Brown RN Special Programs 10/12 SPP 049	1,007	52,636	63,630	_
8659	Song Brown RN - 10/12 SPP 050	_	107,969	74,029	_
8659	Phys Asst Base Pr Song-Brown SPP 051	107,000	99,996	87,403	_
8622	EOPS SPP 060	507,019	1,134,201	1,125,561	1,189,295
8629	EOPS Care SPP 061	81,710	-	-	-
8629	CARE SPP 061	-	135,158	135,611	135,718
8659	BFAP Augmentation SPP 067	720,204	807,187	908,841	926,213
8659	BOG Financial Aid Admin SPP 069	232,026	259,241	365,080	437,221
8628	Telecom Tech Grant SPP 071	250	_	-	-
8629	Instr/Library Equip Block Grant SPP 075	40,008	26,003	-	_
8628	TTIP - Library SPP 076	7	-	-	_
8659	Matriculation SPP 080	867,196	867,175	866,624	866,624
8659	Staff Development SPP 084 thru 087	6,146	1,465	1,170	7,049
8659	Foster & Kinship Care Educ SPP 098	66,884	77,297	63,286	68,393
8627	TRI-TECH SBDC State Cash Match odd yrs SPP 112	-	160,000	-	-
8659	Middle College HS SPP 125	84,604	99,454	99,454	84,153
8659	Middle College HS SPP 126	15,300	-	-	-
8659	SBDC State CCCCO SPP 128	24,785	-	-	-
8659	CACT Grant SPP 135	146,227	80	-	-
8659	Center International Trade SPP 163	101,670	-	-	-
8659	Faculty/Staff Diversity SPP 170	27,998	14,458	21,826	41,754
8659/8680	CITD Leadership Grant SPP 173	85,552	151,361	180,529	172,500
8621/8629	DSP&S SPP 180	1,120,143	1,621,057	1,609,947	1,608,782
8659	Active Minds/Mental Health Education SPP 185	-	1,967	7,009	-
8627	RCOE Zenith Mentoring Foster Youth/ILP SPP 186	22,894	(720)	-	-
8659	Entrepreneurship Career Pathway - CITD SPP 188	34,971	-	-	-
8659	Entrepreneurship Career Pathway - SBDC SPP 189	34,661	-	-	-
8659	CACT Hub FP3 SPP 191	54,354	1,000	-	-
8659	CITD Hub FP3 SPP 192	60,010	-	-	-
8659	Entrepreneurship Car Pathwy - CITD Ldrshp SPP 193	68	43,695	4,808	-
8659	Faculty Entrepreneurship Project 11/12 SPP 211	-	-	10,729	4,271
8659	Faculty Entrepreneurship Project SPP 212	-	4,975	-	-
8659	Nursing & Allied Health Equip SPP 214	2,251	-	-	-
8659	Youth Entrepreneurship Program 11/12 SPP 215	-	-	4,619	5,381
8659	CAC/DOJ Music Presenting SPP 225	15,000	-	-	-
8659	Song Brown PA Mental Health Prog 12/13 SPP 238	-	-	-	70,299

	Account Description	Audited Actuals 2009-2010	Audited Actuals 2010-2011	Unaudited Actuals 2011-2012	Final Budget Proposal 2012-2013
8627	Community Emergency Response Team SPP 248	-	-	1,222	278
8659	Nursing Fac Recruitment & Retention SPP 250	36,619	29,990	-	-
8659	Song Brown Registered Nursing - 08/10 SPP 252	99,615	-	-	-
8659	Song Brown Registered Nursing - 09/11 SPP 254	98,675	88,519	-	-
8659	Song Brown PA Mental Health Prog SPP 255	-	-	38,683	-
8659	Song Brown PA Mental Health Prog 11/12 SPP 256	-	-	46,674	120,348
8659	Song Brown RN Special Project SPP 258	4,087	1,209	-	-
8659	CTE Enroll Growth & Retention ADN-RN SPP 261	535,581	61,653	-	-
8659	CTE Enroll Grwth & Retention ADN-RN 09/10 SPP 262	83,388	356,257	153,792	-
8659	Enrollment Grwth for ADN-RN 10/11 SPP 263	-	2,762	236,167	278,258
8659	Enrollment Grwth for ADN-RN 11/12 SPP 264	-	-	2,266	258,421
8659	Song Brown Registered Nursing - 12/13 SPP 265	-	-	-	80,000
8659	Enrollment Grwth for ADN-RN 12/13 SPP 265	-	-	-	260,687
8659	Responsive Training Fund 11/12 SPP 268	-	-	71,442	182,663
8627	State Transition to Nursing Practice SPP 270	-	807	6,514	10,679
8659	CTE Workforce Innovation Partnership SPP 272	-	18,736	123,204	-
8659	CTE Community Collaborative Proj 08/09 SPP 275	256,547	140,467	-	-
8659	CTE Comm Collaborative Proj-Suppl 08/09 SPP 276	68,665	31,211	-	-
8659	CTE Community Collaborative Proj 09/10 SPP 277	42	146,620	159,242	-
8659	CTE Comm Collaborative Proj-Suppl 09/10 SPP 278	1,831	39,309	36,806	-
8659	EWD Regional Consortia Demonstration SPP 279	54,537	-	-	-
8659	CTE Community Collaborative Proj 10/11 SPP 287	-	-	88,321	311,679
8659	CTE Comm Collaborative Proj-Suppl 10/11 SPP 288	-	-	83,824	46,176
8659	CTE Comm Collaborative Pathways 11/12 SPP 295	-	-	-	411,350
8659	CTE Comm Collaborative Pathways 12/13 SPP 296	-	-	-	411,350
8627	CCC Student Mental Health SPP 355	-	-	-	133,327
8659	California H.S. Exit Exam Prep Prog SPP 358	38,635	-	-	-
8626	CalWorks Comm Clg Set-Aside Prog SPP 359	106,686	59,886	32,854	147,260
8626	CalWorks SPP 367	242,730	437,029	496,598	474,048
8627	CA Civil Liberties Public Ed Program SPP 380	19,983	-	-	-
8659	Matriculation C/O SPP 398	21,896	_	_	_
8681	Lottery SPP 735	590,354	545,489	790,209	600,000
	Total 2.0	8,160,780	8,261,426	8,319,293	9,867,839
3.0 Local In	<u>come</u>				
8890	Tri-Tech SBCD Cash Match SPP 110/132	51,005	-	-	-
8890	Tri-Tech Small Business Jobs Act Income SPP 114	-	-	-	2,499
8890	Regional Health Occupations SPP 117	-	-	-	2,000
8820	Nuview Bridge (ECS) SPP 122	36,114	-	-	-
8890	Tri-Tech SBCD Seminars SPP 129	4,592	568	530	10,373
8890	Tri-Tech SBDC Cash Match (even yrs) SPP 132	59,003	44,994	39,350	139,312
8890	CACT Seminars SPP 134	6,517	10,547	-	27,740
8890	PAC Seminars SPP 145/147	21,518	-	-	-
8890	PAC Income Account - Even Year SPP 146	-	12,527	5,870	4,500
8820	Found for CA Comm Clgs/Career Ladder SPP 162	1,547	46,949	20,401	10,599
8890	CITD EDA/Fees/Conf SPP 164	14,665	-	-	-

	Account Description	Audited Actuals 2009-2010	Audited Actuals 2010-2011	Unaudited Actuals 2011-2012	Final Budget Proposal 2012-2013
8890	DSP&S - P1 Recalc SPP 180	10,937	17,582	3,840	_
8820	Step Into College SPP 187	36,605	33,364	1,911	-
8820	Bank of America - Perf Riverside SPP 224	1,602	8,398	-	-
8820	Carpenter Foundation - The Sound of Music SPP 226	-	10,500	25,000	25,000
8820	Lux Boreal Dance Residency SPP 227	-	8,710	-	-
8890	West Ed Paraprofessional SPP 231	-	, <u>-</u>	187	-
8820	Kaiser Permanente MVC Dental Hygiene SPP 269	-	20,000	19,423	21,250
8820	Expanding Access to Dental Care and Ed SPP 274	200,000	-	-	-
8890	Riverside Comm Health Found Comm Ed SPP 281	-	24,484	-	-
8820	Riverside Medical Clinic for Allied Health SPP 282	-	-	-	95,000
8890	4Faculty Web Services SPP 312	2,338	2,775	-	8,438
8820	Completion Academies SPP 319	-	-	8,262	309,920
8820	Completion Counts - CLIP SPP 352	-	271,036	1,194,126	2,122,965
8820	Comm Learning in Partnership - Plng Grant SPP 357	125,303	28,193	-	-
8820	Gateway to College Dropout Recovery SPP 362	3,611	7,586	47	-
8890	Gateway to College Charter School SPP 364	320,687	334,153	314,198	346,000
8890	Riverside Co Board of Supervisors SPP 390	-	20,000	-	5,507
8890	Moreno Valley Netbooks SPP 512	-	21,067	-	-
8880	Int'l Stdnt Capital Outlay Surcharge - SPP 709	(7,548)	10,218	(161)	950,872
	Total 3.0	888,493	933,649	1,632,984	4,081,975
4.0 Intrafun 8999	d Transfers In (Out) From (To) Resource 1000: EOP&S SPP 060	219,379	155,922	80,467	-
8999	CARE SPP 061	39,575	32,592	16,846	-
8999	Instructional Equipment Match SPP 075	9,002	13,002	-	-
8999	Matriculation SPP 080	702,961	590,049	524,050	334,599
8999	Middle College HS SPP 125	90,972	89,995	91,144	103,002
8999	RCOE Foster Youth ILP Emancipation SPP 157	-	5,372	-	-
8999	Center International Trade SPP 163	17,028	5,281	-	-
8999	CITD Leadership Grant SPP 173	24,576	-	-	-
8999	DSP&S Match/Over SPP 180	1,289,005	909,879	897,223	874,302
8999	Entrepreneurship Career Pathways CITD SPP 188	-	3,360	-	-
8999	CITD Hub FP3 SPP 192	2,377	-	-	-
8999	Riv Cty Emancipation Srvc (2009-2011) SPP 220	40,631	-	-	-
8999	Fed Wrk Study SPP 300/309	32,823	32,691	25,308	63,875
8999	FWS Off Campus 100% Amer Reads SPP 301	52	220	203	92
8999	FWS Off Campus 100% Amer Counts SPP 302	-	300	87	92
8999	FWS Off Campus 100% Literacy SPP 303	64			23
8999	FWS On Campus (Instruc/Non-Instruc) SPP 304	142,364	154,978	171,596	301,716
8999	FWS On Campus CalWORKs (25%) SPP 305	-	-	109	-
8999	CalWorks SPP 367	2,300	-	-	- - FO 411
8999	General Fund Backfill SPP 758 Total 4.0	2,613,110	1,993,642	1,807,032	52,411 1,730,112
5.0 Unaudit	ed Beginning Balance July 1				
	Total 5.0				
Total Availa	able Funds	\$ 24,170,769	\$ 24,070,565	\$ 22,416,800	\$ 32,947,866

<u>Object</u>	Account Description	Audited Actuals 2009-2010	Audited Actuals 2010-2011	Unaudited Actuals 2011-2012	Final Budget Proposal 2012-2013
Academic S	<u>Salaries</u>				
1110	Regular Full-Time Teaching	\$ 674,696	\$ 586,861	\$ 436,846	\$ 303,021
1170	Instructional Release Time	157,180	194,547	131,205	115,448
	Total 1100	831,876	781,408	568,051	418,469
1218	Regular Full Time Administrator	603,773	752,832	809,314	1,072,288
1219	Counselors/Librarians/Release Time	1,429,593	1,269,715	1,155,575	1,191,955
	Total 1200	2,033,366	2,022,548	1,964,889	2,264,243
1330	Part-Time Teaching Fall	26,242	51,824	129,069	80,840
1331	Part-Time Teaching Summer (Odd years)	-	6,289	10,465	-
1332	Part-Time Teaching Winter	4,844	16,237	4,737	-
1333	Part-Time Teaching Spring	41,886	83,284	74,797	22,550
1334	Part-Time Teaching Summer (Even years)	6,775	37,599	777	777
1335	Regular - Overload Fall	1,611	-	17,377	-
1336	Regular - Overload Summer (Even years)	-	4,508	2,097	-
1337	Regular - Overload Winter	460	13,363	11,017	-
1338	Regular - Overload Spring	5,639	6,608	17,377	10,358
1339	Regular - Overload Summer (Odd years)	358	1,578	5,406	8,736
1360	Other - Substitute Teaching	19,986	12,641	3,721	-
1370	Other - Extra Duty	785	142	-	-
1371	Other - Large Lecture Stipends	974	681	1,175	
	Total 1300	109,560	234,754	278,015	123,261
1439	Part-Time Non-Instructional	671,811	814,253	712,420	667,413
1469	Substitute Non-Instructional	269	468	-	-
1479	Extra Duty (Stipend)	29,644	15,175	-	-
1490	Special Assignments	466,207	506,459	416,561	785,492
	Total 1400	1,167,931	1,336,354	1,128,982	1,452,905
	Total 1000 Series	4,142,733	4,375,064	3,939,937	4,258,878
Classified S	<u>Salaries</u>				
2118	Full-Time Administrator	1,468,549	1,411,564	1,240,625	1,486,246
2119	Full-Time - Regular / Confidential	3,555,430	3,734,319	3,533,334	3,420,152
2129	Permanent Part-Time	300,032	307,873	549,521	926,903
2139	Classified Hourly	1,461,313	1,007,225	160,172	225,600
2169	Substitutes	37,699	47,275	29,045	10,000
2190	Special Projects	32,703	48,488	119,313	74,268
	Total 2100	6,855,728	6,556,745	5,632,009	6,143,169
2210	Full-Time Instructional Aides	357,881	382,328	395,284	416,856
2220	Part-Time Instructional Aides	72,883	88,823	91,385	93,049
2230	Part-Time Hourly Instructional Aides	583,790	366,972	452,900	460,520
	Total 2200	1,014,555	838,123	939,569	970,425

<u>Object</u>	Account Description	Audited Actuals 2009-2010	Audited Actuals 2010-2011	Unaudited Actuals 2011-2012	Final Budget Proposal 2012-2013
2331	Student Help Non-Instructional	421,241	527,638	442,315	702,487
2349	Overtime	17,971	23,958	33,532	9,300
2399	Classified Non-teaching Other	-	21,540	-	-
2000	Total 2300	439,211	573,136	475,847	711,787
	1 otal 2000				
2430	Student Instructional	20,493	99,053	57,176	31,520
2440	Overtime - Instructional Aides	4,852	1,565	16,349	3,192
	Total 2400	25,345	100,617	73,525	34,712
	Total 2000 Series	8,334,839	8,068,622	7,120,950	7,860,093
3110	STRS Teaching/Instr Aide	73,595	76,976	63,227	44,693
3120	STRS Classified Employee	11,567	11,588	11,173	19,384
3130	STRS Other Academic Employee	242,215	249,469	222,068	280,523
	Total 3100	327,376	338,033	296,468	344,600
3210	PERS Teaching/Instr Aide	45,329	54,096	60,003	58,214
3220	PERS Classified Employee	510,333	563,065	550,178	609,184
3230	PERS Other Academic Employee	6,604	22,411	33,963	36,180
	Total 3200	562,266	639,573	644,144	703,578
0040	OAODIH Tarahira dhaata Aida	00.575	04.004	04.040	00.000
3310	OASDHI Teaching/Instr Aide	29,575	31,264	34,219	33,226
3315	Medicare Teaching/Instr Aide	28,051	26,863	26,046	22,350
3320 3325	OASDHI Classified Employee Medicare Classified Employee	329,184	337,077	315,617	341,441
3330	OASDHI Other Academic Employee	100,227 6,752	96,646 13,551	83,080 19,441	89,893 19,433
3335	Medicare Other Academic Employee	44,126	46,309	44,682	53,866
3333	Total 3300	537,916	551,710	523,085	560,209
	10tai 3300			,	
3410	H&W Teaching/Instr Aide	232,460	241,602	182,040	165,522
3420	H&W Classified Employee	1,182,160	1,240,891	1,192,254	1,197,955
3430	H&W Other Academic Employee	336,210	342,225	326,051	363,157
	Total 3400	1,750,830	1,824,718	1,700,346	1,726,634
3510	SUI Teaching/Instr Aide	6,050	13,682	28,839	16,670
3520	SUI Classified Employee	21,191	48,263	91,047	67,121
3530	SUI Other Academic Employee	10,412	26,426	49,156	40,780
0000	Total 3500	37,654	88,370	169,042	124,571
	10141 0000			<u> </u>	
3610	Work Comp Teaching/Instr Aide	26,020	30,730	29,157	35,423
3620	Work Comp Classified Employee	102,502	121,107	104,721	179,805
3630	Work Comp Othr Academic Employee	42,192	52,736	48,574	85,119
	Total 3600	170,714	204,573	182,452	300,347
3920	Other Benefits Classified Employee	-	(80)	-	_
	Total 3900		(80)		
	Total 3000 Series	3,386,756	3,646,897	3,515,537	3,759,939

		Audited Actuals	Audited Actuals	Unaudited Actuals	Final Budget Proposal
<u>Object</u>	Account Description	<u>2009-2010</u>	<u>2010-2011</u>	<u>2011-2012</u>	<u>2012-2013</u>
Books and	Supplies				
4230	Reference Books	80,821	85,011	64,814	41,240
	Total 4200	80,821	85,011	64,814	41,240
4320	Instructional Supplies	696,141	963,647	671,227	1,139,770
4330	Periodicals & Magazines	137,933	141,882	253,447	35,244
4350	Instructional Media	-	-	-	2,000
4351	Instructional Media Supplies	14,866	12,401	3,996	500
4360	Tests	173,209	16,899	19,399	10,152
	Total 4300	1,022,149	1,134,829	948,070	1,187,666
4520	Custodial Supplies	3,336	-	-	-
4530	Grounds/Garden Supplies	172	-	-	-
4540	Health Supplies	16,528	-	-	-
4555	Copying and Printing	50,550	74,300	83,910	158,893
4575	Software < \$500	18,553	9,392	17,596	4,768
4590	Office/Other Supplies	361,555	310,596	262,644	1,403,957
4599	Contract Ed Supplies			56	2,000
	Total 4500	450,694	394,288	364,205	1,569,618
4690	Other Transportation Supplies	2,025	8,174	2,011	3,500
4030	Total 4600	2,025	8,174	2,011	3,500
	10101 4000				
4710	Food	82,462	118,496	96,026	181,760
	Total 4700	82,462	118,496	96,026	181,760
	Total 4000 Series	1,638,151	1,740,797	1,475,125	2,983,784
5045	Doctors	7,597	4,783	9,202	16,517
5045	Postage Total 5000	7,597	4,783	9,202	16,517
	10tai 5000		.,,,,,,	<u> </u>	
5110	Consultants	80,521	295,587	355,703	1,215,350
5120	Lecturers	123,090	117,280	73,562	98,918
5194	Filming	-	-	7,000	300
5195	Entry Fees	-	-	840	-
5197	Grant/Contract Sub-Agreement	-	464,972	1,206,615	1,572,766
5198	Professional Services	665,812	295,353	351,615	914,761
	Total 5100	869,423	1,173,192	1,995,334	3,802,095
5210	Mileage	50,309	39,131	36,058	87,507
5210 5211	Meeting Expense	124,582	75,927	82,359	149,651
5211	• •	164,499		158,169	
5219 5220	Other Travel Expenses Conferences	229,831	151,787 232,651	210,116	531,934 413,992
JZZU	Total 5200	569,221	499,496	486,703	1,183,084
	1 Stat 3200		100,700	,,,,,,,,,,,,,,,,,,,,,,,,,,,,,,,,,,,,	1,100,004
5310	Memberships	17,339	12,847	9,806	26,374
	Total 5300	17,339	12,847	9,806	26,374

<u>Object</u>	Account Description	Audited Actuals 2009-2010	Audited Actuals 2010-2011	Unaudited Actuals 2011-2012	Final Budget Proposal 2012-2013
5420	Liability Insurance	-	-	3,473	-
5440	Student Insurance	_	250		
	Total 5400		250	3,473	
5520	Electricity	3,292	789	1 175	750
5520 5530	Electricity	3,292 1.744	283	1,175 133	
	Water	,	263 276		200
5540 5541	Telephone Cellular Telephone	19,397		73	24.005
5541 5570		38,105 272	30,946 80	19,463 83	24,985 125
5570	Waste Disposal Total 5500	62,810	32,374	20,927	26,060
	Total 3300				
5630	Rents and Leases	100,302	23,579	42,155	38,665
5632	Scenic Rentals	-	797	-	-
5633	Costume Rentals	-	5,043	-	-
5644	Repairs	39,434	13,962	8,502	5,874
5649	Computer Software Maintenance/Lic	341,516	394,851	368,982	268,416
5650	Transportation Contracts	25,674	34,552	38,355	49,779
5691	Governmental Fees			14	
	Total 5600	506,926	472,784	458,007	362,734
5740	Advertising	7,179	7,886	12,569	18,827
5790	Other Legal Expenses	104,258	41,419	21,442	274,635
	Total 5700	111,436	49,305	34,011	293,462
5830	Surveys	19,838	_	_	_
5840	Physicals	5,340	9,719	-	-
5850	Fingerprints	3,791	4,191	33	-
5855	Pre-employment Testing	1,910	28,604	-	-
5890 5893	Outside Services and Operating Costs	1,619,453 6	554,218 3	625,619	1,567,700 125
5892	Bank Charges Total 5800	1,650,339	596,734	625,652	1,567,825
5910	Indirect Charges	476,934	481,278	517,478	865,398
	Total 5900	476,934	481,278	517,478	865,398
	Total 5000 Series	4,272,025	3,323,044	4,160,593	8,143,549
Capital Out	<u>lay</u>				
Buildings	Mary Deithiana	(5.000)			
6210 6223	New Buildings Architects Fee	(5,000)	-	_	29,000
6226	Remodel	80,856	8,630	-	65,220
6227	Fixtures & Fixed Equipment	13,650	43,611	34,933	256,807
	Total 6200	89,505	52,241	34,933	351,027
Library Boo	ks				
6310	Library Books	17,414		23,802	
	Total 6300	17,414		23,802	
Equipment					
6481	Equip Add'l \$200-4999	173,936	552,544	388,848	2,033,115
6482	Equip Add'l >\$5000	840,436	506,465	414,785	400,449
J-102	Equip Add 1 >40000	040,400	500,405	714,700	400,443

<u>Object</u>	Account Description	Audited Actuals 2009-2010	Audited Actuals 2010-2011	Unaudited Actuals 2011-2012	Final Budget Proposal 2012-2013
6483/6491	Equip Repl \$200-4999	91,350	1,804	303	-
6484/6492	Equip Repl >\$5000	55,549	-	-	-
6485	Computer Equip Add'l <\$4999	537,818	729,593	405,896	840,245
6486	Computer Equip Add'l >\$5000	83,379	93,706	176,604	156,100
6487/6495	Computer Equip Repl <\$4999	171,882		3,288	
	Total 6400	1,954,351	1,884,112	1,389,723	3,429,909
	Total 6000 Series	2,061,270	1,936,353	1,448,459	3,780,936
Other Outgo 7510	Scholarships Total 7500	33,572 33,572	<u>:</u>	<u>:</u>	<u>:</u>
7620	Student Financial Grants	57,165	441,067	292,433	1,696,791
7640	Book Grants	149,557	265,864	345,148	380,958
7650	Meal Grants	166	32,360	19,041	14,517
7660	Bus Passes	61,139	150,331	53,830	38,468
7661	Educational Supplies	33,397	90,166	45,748	29,953
	Total 7600	301,423	979,788	756,200	2,160,687
	Total 7000 Series	334,995	979,788	756,200	2,160,687
	Total Expenditures	24,170,769	24,070,565	22,416,800	32,947,866
Total Resource 1190 Expenditures/Contingency/Fund Balance		\$ 24,170,769	\$ 24,070,565	\$ 22,416,800	\$ 32,947,866

RIVERSIDE COMMUNITY COLLEGE DISTRICT FUND 32, RESOURCE 3200 - FOOD SERVICES

FINAL BUDGET 2012-2013

INCOME

Unaudited Beginning Balance, July 1		\$ 9,632
Local Income	\$ 1,859,153	
Interfund Transfer From Resource 1110	441,414	
Total Income		 2,300,567
Total Available Funds (TAF)		\$ 2,310,199

EXPENDITURES

Object Code		
2000	Classified Salaries	\$ 736,658
3000	Employee Benefits	257,081
4000	Books and Supplies	856,926
5000	Services and Operating Expenses	163,124
6000	Capital Outlay	 7,000
	Total Expenditures	2,020,789
7900	* Contingency / Reserves	 289,410
	Total Resource 3200 Including Contingency / Reserves	\$ 2,310,199

^{* 5%} Contingency reserve calculated from TAF equals \$ 115,510

Riverside Community College District 2012-2013 Final Budget Resource 3200 - Food Services Income

	Account Description		Audited Actuals 2009-2010	Audited Actuals 2010-2011	Inaudited Actuals 011-2012		nal Budget Proposal 2012-2013
1.0 Local In	come						
8844	Food Service Sales/Commissions	\$	1,515,414	\$ 1,854,712	\$ 1,701,248	\$	1,770,113
8860	Interest		2,115	865	449		440
8890	Video /Vending /Pepsi Support		87,550	80,100	88,624		88,600
	Total 1.	0 _	1,605,079	 1,935,677	 1,790,320		1,859,153
2.0 Interfun	d Transfer						
8980	From Resource 1110		529,809	382,790	 323,129		441,414
	Total 2.	0 _	529,809	 382,790	 323,129	_	441,414
3.0 Unaudit	ed Beginning Balance July 1		144,909	 177,106	 58,473		9,632
	Total 3.	0 _	144,909	 177,106	 58,473	_	9,632
Total Availa	able Funds	\$	2,279,796	\$ 2,495,573	\$ 2,171,923	\$	2,310,199

Riverside Community College District 2012-2013 Final Budget Resource 3200 - Food Services Expenditures

<u>Object</u>	Account Description	Audited Actuals 2009-2010	Audited Actuals 2010-2011	Unaudited Actuals 2011-2012	Final Budget Proposal 2012-2013
Classified S	<u>salaries</u>				
2118	Full-Time Administrator	\$ 186,670	\$ 220,494	\$ 240,694	\$ 192,763
2119	Full-Time - Regular / Confidential	453,620	444,771	431,537	311,817
2129	Permanent Part-Time	-	-	-	78,678
2139	Classified Hourly	59,736	5,915	-	-
2169	Classified Substitute	1,943	2,810	-	-
2190	Special Projects			8,000	
	Total 2100	701,969	673,990	680,231	583,258
2331	Student Help	54,927	152,173	128,260	146,700
2349	Overtime	8,303	8,460	7,168	6,700
	Total 2300	63,230	160,633	135,428	153,400
	Total 2000 Series	765,199	834,623	815,659	736,658
Employee B	Senefits				
3120	STRS Classified Employee	-	1,885	5,568	994
	Total 3100	-	1,885	5,568	994
3220	PERS Classified Employee	61,457	68,346	63,592	62,650
	Total 3200	61,457	68,346	63,592	62,650
3320	OASDHI Classified Employee	40,278	40,062	36,965	34,641
3325	Medicare Classified Employee	10,312	9,828	9,805	8,485
	Total 3300	50,590	49,890	46,770	43,126
3420	H&W Classified Employee	193,274	197,873	192,521	126,952
	Total 3400	193,274	197,873	192,521	126,952
3520	SUI Classified Employee	2,115	4,906	11,157	6,491
	Total 3500	2,115	4,906	11,157	6,491
3620	WC Classified Employee	9,902	13,012	12,863	16,868
	Total 3600	9,902	13,012	12,863	16,868
3920	OB Classified Employee	1,809	1,064	625	-
	Total 3900	1,809	1,064	625	
	Total 3000 Series	319,147	336,975	333,096	257,081
Books and	Supplies				
4555	Copying and Printing	138	485	294	315
4590	Office/Other Supplies	13,119	12,225	10,983	10,950
	Total 4500	13,257	12,710	11,277	11,265
4644	Repair Supplies	377	80	=	-
4690	Transportation Supplies	1,863	589	433	430
	Total 4600	2,240	669	433	430

Riverside Community College District 2012-2013 Final Budget Resource 3200 - Food Services Expenditures

<u>Object</u>	Account Description	Audited Actuals 2009-2010	Audited Actuals 2010-2011	Unaudited Actuals 2011-2012	Final Budget Proposal 2012-2013
4711	Protein	88,070	112,645	102,558	106,286
4712	Dessert	31,613	35,026	34,015	34,250
4713	Dairy	49,492	73,079	62,911	63,250
4714	Produce	29,871	33,047	25,405	26,000
4715	Salad	272,826	321,110	300,312	309,695
4716	Bread	42,233	56,005	47,617	47,500
4717	Groceries	221,015	239,118	183,153	187,750
4791	Paper and Soap	54,868	72,891	55,053	55,000
4792	Laundry	6,345	11,800	8,501	8,500
4793	Kitchen Expendables	3,440	10,728	6,891	7,000
	Total 4700	799,774	965,448	826,416	845,231
	Total 4000 Series	815,271	978,826	838,126	856,926
Services and	d Operating Expenses	22	17	16	25
5045	Postage	22	17	16	25
	Total 5000				
5110	Consultants	60,000	130,511	_	_
3110	Total 5100	60,000	130,511		
	10tai 3100		,		
5210	Mileage	710	463	-	-
	Total 5200	710	463		
	1014.0200				
5310	Memberships and Dues	240	240	240	240
	Total 5300	240	240	240	240
5510	Natural Gas	4,900	5,200	5,200	5,200
5520	Electricity	32,700	35,700	35,700	35,700
5541	Cellular Telephone	252	=	=	-
5550	Laundry & Cleaning	32,738	38,817	29,567	30,800
	Total 5500	70,590	79,717	70,467	71,700
5630	Rents and Leases	18,254	6,605	240	250
5644	Repairs	18,568	19,502	22,710	22,700
5649	Computer Software Maintenance/Lic	- -	<u> </u>	1,131	1,200
	Total 5600	36,822	26,107	24,081	24,150
5710	Audit	2,833	2,200	3,337	3,339
5790	Other Licenses/Processing Fees	3,224	2,192	4,390	4,390
	Total 5700	6,057	4,392	7,727	7,729
5890	Outside Services and Operating Costs	5,625	6,166	5,028	5,280
5891	Sales Tax	(832)	(518)	35	-
5892	Bank Charges	20,708	34,736	53,114	54,000
	Total 5800	25,501	40,383	58,177	59,280
	Total 5000 Series	199,941	281,828	160,708	163,124

Riverside Community College District 2012-2013 Final Budget Resource 3200 - Food Services Expenditures

<u>Object</u>	Account Description	Audited Actuals 2009-2010	Audited Actuals 2010-2011	Unaudited Actuals 2011-2012	Final Budget Proposal 2012-2013	
Capital Outl	lay					
Buildings						
6227	Fixtures and Fixed Equipment			13,496		
	Total 6200			13,496		
Equipment						
6481	Equip Add'l < \$5000	3,133	3,887	1,206	7,000	
6485	Computer Equipment		960	<u> </u>		
	Total 6400	3,133	4,847	1,206	7,000	
	Total 6000 Series	3,133	4,847	14,702	7,000	
	Total Expenditures	2,102,690	2,437,100	2,162,291	2,020,789	
Contingenc	y/Fund Balance					
7910	Restricted	177,106	58,473	9,632	289,410	
	Total 7900	177,106	58,473	9,632	289,410	
	Total 7000 Series	177,106	58,473	9,632	289,410	
Total Resource 3200						
Expenditu	res/Contingency/Fund Balance	\$ 2,279,796	\$ 2,495,573	\$ 2,171,923	\$ 2,310,199	

RIVERSIDE COMMUNITY COLLEGE DISTRICT FUND 33, RESOURCE 3300 - CHILD CARE

FINAL BUDGET 2012-2013

INCOME

Unaudited Beginning Balance, July 1		\$ 63,825
Federal Income	\$ 45,000	
State Income	70,548	
Local Income	920,965	
Total Income		 1,036,513
Total Available Funds (TAF)		\$ 1,100,338

EXPENDITURES

Object Code		
1000	Academic Salaries	\$ 591,573
2000	Classified Salaries	148,905
3000	Employee Benefits	163,403
4000	Books and Supplies	44,355
5000	Services and Operating Expenses	86,225
6000	Capital Outlay	 10,000
	Total Expenditures	1,044,461
7900	* Contingency / Reserves	 55,877
	Total Resource 3300 Including Contingency / Reserves	\$ 1,100,338

^{* 5%} Contingency reserve calculated from TAF equals \$55,017

Riverside Community College District 2012-2013 Final Budget Resource 3300 - Child Care Income

	Account Description		Audited Actuals 2009-2010	Audited Actuals <u>2010-2011</u>	Unaudited Actuals 2011-2012	Final Budget Proposal 2012-2013
1.0 Federal	Income					
8190	Federal Income		\$ 112,906	\$ 150,295	\$ 47,121	\$ 45,000
		Total 1.0	112,906	150,295	47,121	45,000
2.0 State Inc	come					
8629	State Bailout Funds		70,348	70,348	70,348	70,348
8699	Other State Income		1,457	592	25,110	200
		Total 2.0	71,805	70,940	95,458	70,548
3.0 Local In	come					
8850	Rents and Leases		-	7,741	56,222	74,376
8860	Interest		5,498	429	256	215
8871	Parent Fees		1,167,623	842,094	847,825	846,374
		Total 3.0	1,173,122	850,264	904,303	920,965
4.0 Interfun	d Transfer					
8980	From Resource 1000		365,000	-	-	-
	ARRA Federal Stimulus Back	fill	7,761	-	-	-
		Total 4.0	372,761			
5.0 Unaudite	ed Beginning Balance July 1		115,138	40,217	26,760	63,825
on onadan	- =	Total 5.0	115,138	40,217	26,760	63,825
Total Availa	ble Funds		\$ 1,845,732	\$ 1,111,716	\$ 1,073,642	\$ 1,100,338

Riverside Community College District 2012-2013 Final Budget Resource 3300 - Child Care Expenditures

<u>Object</u>	Account Description	Audited Actuals 2009-2010	Audited Actuals 2010-2011	Unaudited Actuals 2011-2012	Final Budget Proposal 2012-2013
Academic S	Salaries				
1218	Regular Full Time Administrator	\$ 69,802	\$ 69,365	\$ 45,270	\$ 15,092
1219	Regular Full Time ECS Staff	196,941	148,577	142,836	164,481
	Total 1200	266,743	217,941	188,106	179,573
1439	Part-Time ECS Staff	774,126	459,530	413,739	412,000
	Total 1400	774,126	459,530	413,739	412,000
	Total 1000 Series	1,040,869	677,471	601,845	591,573
Classified S	<u>Salaries</u>				
2118	Full Time - Classified Manager	77,941	8,065	-	-
2119	Full Time - Regular / Confidential	87,179	32,171	35,398	40,905
2129	Permanent-Part-time	19,225	3,084	-	-
2139	Classified Hourly	35,668	15,522		
	Total 2100	220,013	58,842	35,398	40,905
2331	Student Help	150,644	111,664	107,258	108,000
2349	Overtime	324			
	Total 2300	150,969	111,664	107,258	108,000
	Total 2000 Series	370,981	170,506	142,656	148,905
Empleyee F	donofito				
Employee E 3120	STRS Classified Employee	(60)	(33)	_	_
3130	STRS Academic Non-Teaching	74,793	43,681	39,194	48,805
3130	Total 3100	74,734	43,648	39,194	48,805
3220	PERS Classified Employee	17,766	3,752	3,851	4,670
	Total 3200	17,766	3,752	3,851	4,670
3315	MEDICARE TEACHER AIDES				
3320	OASDHI Classified Employee	11,339	2,748	2,140	2,536
3325	Medicare Classified Employee	3,283	868	501	593
3330	OASDHI Academic Non-Teaching	(235)	-	-	-
3335	Medicare Academic Non-Teaching	14,034	8,787	7,687	7,961
	Total 3300	28,421	12,403	10,328	11,090
3410	H&W TEACHER &AIDES				
3420	H&W Classified Employee	50,519	13,106	12,231	16,153
3430	H&W Academic Non-Teaching	61,705	49,822	47,093	58,770
	Total 3400	112,224	62,929	59,324	74,923
3520	SUI Classified Employee	700	431	567	450
3530	SUI Academic Non-Teaching	3,499	5,410	9,396	6,508
2000	Total 3500	4,199	5,841	9,963	6,958
			· ·		

Riverside Community College District 2012-2013 Final Budget Resource 3300 - Child Care Expenditures

<u>Object</u>	Account Description	Audited Actuals 2009-2010	Audited Actuals 2010-2011	Unaudited Actuals 2011-2012	Final Budget Proposal 2012-2013
3620	Work Comp Classified Employee	4,890	2,706	2,237	3,410
3630	Work Comp Academic Non-Teaching	13,681	10,626	9,412	13,547
	Total 3600	18,571	13,333	11,649	16,957
3920	OB Classified Employee	246	(194)	32	-
3930	OB Academic Non-Teaching	316	170	232	
	Total 3900	562	(24)	264	
	Total 3000 Series	256,477	141,881	134,573	163,403
D 1 1	a				
Books and 9	Maintenance Supplies	1,350	_	_	_
4510 4520	Custodial Supplies	1,330	1,900	_	
4530	Grounds	1,600	-	_	_
4555	Copying and Printing	506	579	412	775
4590	Office/Other Supplies	28,038	19,564	20,296	21,800
	Total 4500	31,494	22,043	20,708	22,575
		<u> </u>		· · · · · · · · · · · · · · · · · · ·	
4710	Food	13,491	8,787	7,804	10,300
4720	Meals for Needy Children	11,212	7,191	6,374	7,100
4790/91	Other Food Supplies	2,323	1,646	1,143	4,380
	Total 4700	27,026	17,624	15,321	21,780
	Total 4000 Series	58,519	39,667	36,029	44,355
	d Operating Expenses	10	25	100	120
5045	Postage Total 5000	18 18	35 35	123 123	130 130
	10tai 5000			123	130
5210	Mileage	103	60	642	500
5220	Conferences	-	-	440	2,000
	Total 5200	103	60	1,082	2,500
5510	Natural Gas	5,037	2,169	2,106	2,900
5520	Electricity	46,187	25,846	24,025	25,316
5530	Water	3,534 54,757	3,712 31,726	4,662 30,793	4,700 32,916
	Total 5500	34,131	31,720	30,733	32,910
5620	All Other Contracts	5,603	-	-	-
5644	Repair/Supplies Non-instr	400	126	-	3,000
5691	Government Fees	440	550	550	600
	Total 5600	6,443	676	550	3,600
E740	A di cartigia a			840	1 000
5740 5790	Advertising Other (Permits, Fees, etc.)	1,760	880	1,188	1,000 1,100
3190	Total 5700	1,760	880	2,028	2,100
	10tal 3700	1,700		2,020	2,100
5820	Interest	-	16	14	-

Riverside Community College District 2012-2013 Final Budget Resource 3300 - Child Care Expenditures

<u>Object</u>	Account Description	Audited Actuals 2009-2010	Audited Actuals 2010-2011	Unaudited Actuals 2011-2012	Final Budget Proposal 2012-2013		
5850	Fingerprints	97	-	-	-		
5890	Outside Services and Operating Costs	14,713	15,073	45,999	44,869		
5892	Bank Charges	128	221	151	110		
	Total 5800	14,938	15,310	46,164	44,979		
	Total 5000 Series	78,019	48,687	80,740	86,225		
Capital Out	l <u>ay</u>						
Site and Sit	e Improvement						
6127	Fixtures & Fixed Equip		3,502	3,083			
	Total 6100		3,502	3,083			
6222	Engineering	-	-	4,300	-		
6227	Fixtures/Fixed Equipment	<u> </u>	<u>-</u>	3,424	5,000		
	Total 6200			7,724	5,000		
Equipment							
6481	Equip Add'l \$200-4999	649	3,242	3,165	5,000		
	Total 6400	649	3,242	3,165	5,000		
	Total 6000 Series	649	6,744	13,972	10,000		
	Total Expenditures	1,805,515	1,084,956	1,009,815	1,044,461		
Contingenc	Contingency/Fund Balance						
7910	Restricted	40,217	26,760	63,827	55,877		
	Total 7900	40,217	26,760	63,827	55,877		
	Total 7000 Series	40,217	26,760	63,827	55,877		
Total Reso	ource 3300						
	res/Contingency/Fund Balance	\$ 1,845,732	<u>\$ 1,111,716</u>	\$ 1,073,642	\$ 1,100,338		

RIVERSIDE COMMUNITY COLLEGE DISTRICT FUND 41, RESOURCE 4100 - STATE CONSTRUCTION AND SCHEDULED MAINTENANCE

FINAL BUDGET 2012-2013

INCOME

Unaudited Beginning Balance, July 1	\$ -
State Income	 12,882,075
Total Available Funds (TAF)	\$ 12,882,075

EXPENDITURES

Object Code

6000	Capital Outlay	<u>\$</u>	12,882,075
	Total Expenditures		12,882,075
7900	Contingency / Reserves		
	Total Resource 4100 Including Contingency / Reserves	\$	12,882,075

Riverside Community College District 2012-2013 Budget Budget Resource 4100 - State Construction and Scheduled Maintenance Income

	Account Description	Audited Actuals 2009-2010	Audited Actuals <u>2010-2011</u>	Unaudited Actuals 2011-2012	Final Budget Proposal 2012-2013
1.0 State In	come				
8659	Wheelock Gym Seismic Retrofit SPP 811	\$ 515,514	\$ 3,733,412	\$ 4,622,539	\$ -
8659	Moreno Valley Phase III SPP 676	-	437,000	207,762	12,737,238
8659	Norco Phase III SPP 677	1,165,022	-	-	-
8659	Nursing / Science Bldg SPP 626	9,278,817	26,206,842	8,110,225	144,837
	Total 1.0	10,959,353	30,377,254	12,940,526	12,882,075
2.0 Unaudit	ed Beginning Balance	961,858	<u>-</u>		_
	Total 2.0	961,858			
Total Availa	able Funds	\$ 11,921,211	\$ 30,377,254	\$ 12,940,526	\$ 12,882,075

Resource 4100 - State Construction and Scheduled Maintenance Expenditures

<u>Object</u>	Account Description	Audited Actuals 2009-2010	Audited Actuals 2010-2011	Unaudited Actuals 2011-2012	Final Budget Proposal 2012-2013
Capital Outl	av				
	<u>αγ</u> e Improvement				
6121	Advertising & Legal	\$ -	\$ -	\$ 1,521	\$ -
6123	Architect's Fees	173,537	-		-
0.20	Total 6100	173,537		1,521	-
Buildings	A robito stlo Food		427.000		
6213 6214	Architect's Fees Testing	15,580	437,000	-	-
6216	Construction	9,183,074	26 116 026	- - 204 640	12,882,075
6217	Fixtures/Fixed Equipment	1,766	26,116,936	5,284,649	12,002,075
6218	Inspection	21,998	_	_	_
6219	Other	223,198	412,990	61,338	
6223	Architect's Fees	364,814	8,951	01,000	_
6224	Testing	5,234	0,551	_	_
6226	Construction	961,858	3,401,377	4,622,539	_
6229	Other	43,466	-	-,022,000	_
UZZJ	Total 6200	10,820,987	30,377,254	9,968,526	12,882,075
	10tai 0200	,,			
Equipment					
6481	Equipment Addt'l \$200 to \$4,999	286,159	-	2,243,123	-
6482	Equipment Addt'l > \$5,000	575,411	-	373,278	-
6485	Computer Equip Add'l \$200-\$4999	60,413	-	354,077	-
6488	Computer Equip Replacement >\$5000	4,703			
	Total 6400	926,686		2,970,479	
	Total 6000 Series	11,921,210	30,377,254	12,940,526	12,882,075
Contingence	y/Fund Balance				
7920	Restricted				
	Total 7000 Series				
Total Reso	urce 4100				
	res/Contingency/Fund Balance	<u>\$ 11,921,210</u>	\$ 30,377,254	<u>\$ 12,940,526</u>	<u>\$ 12,882,075</u>

RIVERSIDE COMMUNITY COLLEGE DISTRICT FUND 41, RESOURCE 4130 - LA SIERRA CAPITAL

FINAL BUDGET 2012-2013

INCOME

Unaudited Beginning Balance, July 1	\$ 7,891,529
Local Income	20,000
Total Available Funds (TAF)	\$ 7,911,529

EXPENDITURES

Object Code		
5000	Services and Operating Expenses	\$ 2,593
6000	Capital Outlay	5,908,936
7390	Interfund Transfer to Resource 1000	 2,000,000
	Total Expenditures	7,911,529
7900	Contingency / Reserves	
	Total Resource 4130 Including Contingency / Reserves	\$ 7,911,529

Riverside Community College District 2012-2013 Final Budget Resource 4130 - La Sierra Capital Income

	Account Description		Audited Actuals 2009-2010	Audited Actuals 2010-2011	Unaudited Actuals 2011-2012	Final Budget Proposal 2012-2013
1.0 Local Inc	come					
8860	Interest		\$ 152,598	\$ 74,877	\$ 34,588	\$ 20,000
		Total 1.0	152,598	74,877	34,588	20,000
2.0 Incoming	g Interfund Transfer					
8980	From Resource 1000				678,000	
		Total 2.0			678,000	
3.0 Incoming	g Transfer					
8999	From Resource 4120				555	
		Total 3.0			555	
4.0 Unaudite	ed Beginning Balance July 1		12,263,980	12,324,957	8,907,713	7,891,529
		Total 4.0	12,263,980	12,324,957	8,907,713	7,891,529
Total Availa	ble Funds		\$ 12,416,578	\$ 12,399,834	\$ 9,620,301	\$ 7,911,529

Riverside Community College District 2012-2013 Final Budget Resource 4130 - La Sierra Capital Expenditures

<u>Object</u>	Account Description	Audited Actuals 2009-2010	Audited Actuals 2010-2011	Unaudited Actuals 2011-2012	Final Budget Proposal 2012-2013
Services an	d Operating Expenses				
5110	Consultant	\$ -	\$ 23,255	\$ (14,847)	\$ 2,593
	Total 5100		23,255	(14,847)	2,593
5700	Lamel	2.527			
5730	Legal	3,537 3,537			
	Total 5700	3,537			
5810	Appraisals	(10,000)			
	Total 5800	(10,000)			
	Total 5000 Series	(6,463)	23,255	(14,847)	2,593
Capital Outl Buildings	_				
6213	Architect's Fees	74,989	-	-	-
6216	Construction	-	-	-	4,799,503
6219	Other Building Expense	-	7,849	128,192	-
6222	Engineering	23,094	69,867		
	Total 6200	98,083	77,716	128,192	4,799,503
Equipment					
6481	Equip Add'l \$200-\$4999	-	1,149	-	1,109,433
	Total 6485		1,149		1,109,433
	Total 6000 Series	98,083	78,866	128,192	5,908,936
	Total Expenditures	91,621	102,121	113,345	5,911,529
Interfund Tr	<u>ansfer</u>				
7390	To Resource 1000		3,390,000	3,390,000	2,000,000
	Total 7300	-	3,390,000	3,390,000	2,000,000
	y/Fund Balance				
7920	Restricted	12,324,958	8,907,713	6,116,956	
	Total 7900	12,324,958	8,907,713	6,116,956	-
	Total 7000 Series	12,324,958	12,297,713	9,506,956	2,000,000
Total Reso	urce 4130				
Expenditur	es/Contingency/Fund Balance	\$ 12,416,578	\$ 12,399,834	\$ 9,620,301	\$ 7,911,529

RIVERSIDE COMMUNITY COLLEGE DISTRICT FUND 41, RESOURCE 4160 - GENERAL OBLIGATION BOND FUNDED CAPITAL OUTLAY PROJECTS

FINAL BUDGET 2012-2013

INCOME

Unaudited Beginning Balance, July 1	\$ 29,242,135
Local Income	490,284
Total Available Funds (TAF)	\$ 29,732,419

EXPENDITURES

Object Code			
2000	Classified Salaries	\$	501,480
3000	Employee Benefits		245,321
5000	Services and Operating Expenses		615,715
6000	Capital Outlay	5	4,483,217
	Total Expenditures	5	5,845,733
7900	Contingency / Reserves / (Deficit)	(2	6,113,314)
	Total Resource 4160 Including Contingency / Reserves	\$ 2	9,732,419

Resource 4160 - General Obligation Bond Funded Capital Outlay Projects Income

	Account Description		į	Audited Actuals 2009-2010		Audited Actuals 2010-2011		Unaudited Actuals 2011-2012		inal Budget Proposal 2012-2013
1.0 Local I	ncome									
8820	Contributions		\$	5,833,783	\$	606,929	\$	101,048	\$	360,284
8860	Interest			746,742		222,631		144,528		130,000
8890	Other Local Revenue			49,303		204,801				
		Total 1.0	_	6,629,829	_	1,034,361	_	245,576	_	490,284
2.0 Unaudited Beginning Balance July 1				68,004,405		43,746,726		32,708,389		29,242,135
		Total 2.0	_	68,004,405	_	43,746,726	_	32,708,389	_	29,242,135
Total Avai	lable Funds		\$	74,634,234	\$	44,781,087	\$	32,953,965	\$	29,732,419

Resource 4160 - General Obligation Bond Funded Capital Outlay Projects Expenditures

<u>Object</u>	Account Description	Audited Actuals 2009-2010	Audited Actuals 2010-2011	Unaudited Actuals 2011-2012	Final Budget Proposal 2012-2013
Classified S					
2118	Full Time Administrator	\$ 86,379	\$ 136,822		\$ 168,357
2119	Full Time Classified Total 2100	125,659	128,476	130,768	333,123
	10tai 2100	212,038	265,299	234,673	501,480
2349	Overtime	-	_	659	-
	Total 2300			659	
	Total 2000 Series	212,038	265,299	235,332	501,480
Employee E	Benefits .				
3220	PERS Classified	20,210	28,237	24,703	57,254
	Total 3200	20,210	28,237	24,703	57,254
3320	OASDHI Classified	12,822	16,258	14,684	31,092
3325	Medicare Classified	2,999	3,802	3,434	7,272
	Total 3300	15,820	20,060	18,118	38,364
3420	H&W Classified	47,120	60,202	53,662	132,703
	Total 3400	47,120	60,202	53,662	132,703
0500	0111 01 - 75 1	624	1,899	3,838	5,516
3520	SUI Classified Total 3500	624	1,899	3,838	5,516
	10tai 3300		1,099	3,030	3,310
3620	Work Comp Classified	2,727	4,141	3,742	11,484
3020	Total 3600	2,727	4,141	3,742	11,484
					,
3920	Other - Classified	812	392	(654)	
	Total 3900	812	392	(654)	
	Total 3000 Series	87,313	114,930	103,409	245,321
Books and			442		
4320	Instructional Supplies		442		
	Total 4300		442	<u>-</u>	
4590	Office/Other Supplies	_	_	51	_
4330	Total 4500			51	
	10tai 4300				
4644	Repair Supplies	-	-	24,645	-
	Total 4600	-	-	24,645	
	Total 4000 Series		442	24,696	
Services a	nd Operating Expenses				
5110	Consultants	156,582	387,679	312,020	579,492
5198	Professional Services	50,374	62,083	81,708	17,936
	Total 5110	206,956	449,761	393,728	597,428
		_			
5520	Electricity	530	389	19	-
5541	Cellular Telephone	-	223		

Resource 4160 - General Obligation Bond Funded Capital Outlay Projects Expenditures

<u>Object</u>	Account Description	Audited Actuals 2009-2010	Audited Actuals 2010-2011	Unaudited Actuals 2011-2012	Final Budget Proposal 2012-2013
	Total 5500	530	612	19	
5630	Rents and Leases	124,811	153,780	-	_
5644	Repairs	4,589	-	8,721	7,887
5649	Computer Software Maintenance/Lic	9,375	9,375	52,090	-
5650	Transportation Costs	18,734	38,290	-	-
	Total 5600	157,509	201,445	60,811	7,887
5710	Audit Services	-	-	7,243	10,400
5790	Other (permits / fees)	764	<u> </u>		
	Total 5700	764		7,243	10,400
5890	Outside Services and Operating Costs	2,586		<u>-</u>	
	Total 5890	2,586	<u> </u>		
	Total 5000 Series	368,345	651,818	461,801	615,715
Capital Outl	<u>ay</u>				
Site and Site	e Improvements				
6122	Engineering	530,572	30,887	290,877	9,519,032
6123	Architect's Fee	860,539	165,845	-	12,311
6124	Testing	(2,781)	572	29,430	2,009
6126	Construction	1,008,364	-	31,852	7,799
6127	Fixtures/Fixed Equipment	418,022	51,460	255,510	164,051
6128	Inspection	15,607	919	2,171	4,509
6129	Other Site Expense	11,354	(25,659)	4,500	715,103
	Total 6100	2,841,678	224,023	614,340	10,424,814
Buildings					
6211	Advertising / Legal	886	159,101	96,561	-
6212	Engineering	104,870	53,716	40,087	-
6213	Architect's Fee	2,761,197	417,888	140,870	13,709,585
6214	Testing	373,768	222,206	-	10,541
6216	Construction	12,037,040	5,593,940	295,476	26,389,560
6217	Fixtures/Fixed Equipment	58,313	100,285	-	-
6218	Inspection	600,762	155,741	600	1,139
6219	Other Building Expense	4,336,929	1,799,295	33,174	-
6221	Advertising / Legal	-	27,088	50,890	-
6222	Engineering	17,865	-	-	-
6223	Architect's Fee	1,379,242	198,864	53,946	444,748
6224	Testing	23,266	98,837	-	-
6226	Remodel	2,082,514	909,823	664,861	1,528,076
6227	Fixtures/Fixed Equipment	451,974	28,248	(4.700)	- -
6228	Inspection	88,566 103,803	30,652	(4,729)	7,729
6229	Other Building Expense	103,803 24,420,996	38,556 9,834,237	3,844 1,375,580	42,091,378
	Total 6200	£ +,+ £0,330	3,037,231	1,373,300	72,031,310
Equipment					
6481	Equip Add'l \$200-\$4999	288,150	172,065	167,351	1,957,158

Resource 4160 - General Obligation Bond Funded Capital Outlay Projects Expenditures

		Audited Actuals	Audited Actuals	Unaudited Actuals	Final Budget Proposal
<u>Object</u>	Account Description	<u>2009-2010</u>	<u>2010-2011</u>	<u>2011-2012</u>	<u>2012-2013</u>
6482	Equip Add'l >\$5000	868,224	721,646	11,891	9,867
6483	Equip Replacement \$200 - \$4,999	-	-	-	-
6485	Computer Eq Add'l \$200-\$4999	164,612	20,199	1,327	-
6486	Computer Eq Add'l >\$5000	633,874	68,038	716,104	
	Total 6400	1,954,860	981,949	896,673	1,967,025
	Total 6000 Series	29,217,534	11,040,209	2,886,593	54,483,217
	Total Expenditures	29,885,230	12,072,698	3,711,831	55,845,733
Contingency	//Fund Balance				
7910	Restricted	44,749,003	32,708,389	29,242,135	(26,113,314)
	Total 7900	44,749,003	32,708,389	29,242,135	(26,113,314)
Total Reso	urce 4160				
Expenditur	es/Contingency/Fund Balance	\$ 74,634,234	\$ 44,781,087	\$ 32,953,965	\$ 29,732,419

RIVERSIDE COMMUNITY COLLEGE DISTRICT FUND 41, RESOURCE 4170 - 2010D CAPITAL APPRECIATION BONDS

FINAL BUDGET 2012-2013

INCOME

Unaudited Beginning Balance, July 1	\$ 6,889,115
Local Income	 30,000
Total Available Funds (TAF)	\$ 6,919,115

EXPENDITURES

Object Code

6000	Capital Outlay	\$ 5,522,051
	Total Expenditures	5,522,051
7900	Contingency / Reserves	1,397,064
	Total Resource 4170 Including Contingency / Reserves	\$ 6,919,115

Riverside Community College District 2012-2013 Final Budget Resource 4170 - 2010D Capital Appreciation Bonds Income

	Account Description		Audited Actuals 2009-2010		Audited Actuals 2010-2011	Unaudited Actuals 2011-2012	Final Budget Proposal 2012-2013
1.0 Local Incon	ne						
8860	Interest		\$ -	\$	32,918	\$ 32,728	\$ 30,000
		Total 1.0			32,918	32,728	30,000
2.0 Other Source 8940	ces Proceeds of Long Term D	Debt		. <u></u>	7,699,278		
		Total 2.0			7,699,278		
3.0 Unaudited Beginning Balance July 1				<u>-</u>	7,380,458	6,889,115	
		Total 3.0				7,380,458	6,889,115
Total Available	Funds		<u>\$</u>	\$	7,732,197	\$ 7,413,186	\$ 6,919,115

Riverside Community College District 2012-2013 Final Budget Resource 4170 - 2010D Capital Appreciation Bonds Expenditures

<u>Object</u>	Account Description	Audited Actuals 2009-2010	Audited Actuals 2010-2011	Unaudited Actuals 2011-2012	Final Budget Proposal 2012-2013
Services ar	nd Operating Expenses				
5890	Outside Services and Operating Costs		3,594		
	Total 5890		3,594		
	Total 5000 Series		3,594		
Capital Outl	<u>ay</u>				
Site and Site	e Improvements				
6121	Advertising / Legal	-	10,147	-	-
6122	Engineering	-	150,061	166,825	52,192
6123	Architect's Fee	-	40,500	224,170	43,471
6124	Testing	-	-	24,200	4,550
6126	Construction	-	104,000	63,929	4,493,162
6128	Inspection	-	-	11,250	11,550
6129	Other Site Expense		43,437	33,697	867,126
	Total 6100		348,145	524,071	5,472,051
Equipment					
6482	Equip Add'l >\$5000	<u> </u>	<u> </u>		50,000
	Total 6400	_	_		50,000
	Total 6000 Series		348,145	524,071	5,522,051
	Total Expenditures	-	351,739	524,071	5,522,051
Contingency	y/Fund Balance				
7910	Restricted		7,380,458	6,889,114	1,397,064
	Total 7900		7,380,458	6,889,114	1,397,064
	Total 7000 Series		7,380,458	6,889,114	1,397,064
Total Reso	Total Resource 4170				
Expenditur	es/Contingency/Fund Balance	<u>\$</u> -	\$ 7,732,197	\$ 7,413,186	\$ 6,919,115

\$ 50,443,993

RIVERSIDE COMMUNITY COLLEGE DISTRICT FUND 41, RESOURCE 4180 - 2010D BUILD AMERICA BONDS

FINAL BUDGET 2012-2013

INCOME

Unaudited Beginning Balance, July 1	\$ 50,143,993
Local Income	300,000
Total Available Funds (TAF)	\$ 50,443,993

EXPENDITURES

	<u>EXI ENDITORES</u>		
Object Code			
5000	Services and Operating Expenses	\$	29,303
6000	Capital Outlay	7	9,494,239
	Total Expenditures	7	9,523,542
7900	Contingency / Reserves / (Deficit)	(2	9,079,549)

Total Resource 4180 Including Contingency / Reserves

Riverside Community College District 2012-2013 Final Budget Resource 4180 - 2010D Build America Bonds Income

Ĺ	Account Description		Audited Actuals 2009-2010	2	Audited Actuals 2010-2011	Unaudited Actuals 2011-2012	Final Budget Proposal 2012-2013
1.0 Local Incom	ne						
8860	Interest		\$ -	\$	420,193	\$ 319,173	\$ 300,000
		Total 1.0		_	420,193	319,173	300,000
2.0 Other Source 8940	ees Proceeds of Long Term [Debt	_		102,300,000	_	_
0340	Troccous or Long Term	JODE		_	102,000,000		
		Total 2.0			102,300,000		
3.0 Unaudited Beginning Balance July 1				<u>-</u>	83,078,092	50,143,993	
		Total 3.0		_	<u> </u>	83,078,092	50,143,993
Total Available	Funds		<u>\$</u>	\$	102,720,193	\$ 83,397,265	\$ 50,443,993

Riverside Community College District 2012-2013 Final Budget Resource 4180 - 2010D Build America Bonds Expenditures

<u>Object</u>	Account Description	Audited Actuals 2009-2010	Audited Actuals 2010-2011	Unaudited Actuals 2011-2012	Final Budget Proposal 2012-2013
Academic S					
1490	Special Assignments	\$ -	<u>\$</u>		<u> </u>
	Total 1400			5,524	
	Total 1000 Series			5,524	
Classified S	Salaries				
2129	Permanent Part-Time	-	-	15,934	-
	Total 2100	_		15,934	-
2331	Student Help Non-Instructional	-	-	7,591	-
2349	Overtime			19,579	
	Total 2300			27,170	
	Total 2000 Series			43,104	
3130	STRS Other Academic Employee	-	-	456	-
	Total 3100		_	456	-
2220	OASDHI Classified			4.040	
3320 3325	Medicare Classified	-	-	1,049 515	-
3335	Medicare Other Academic Employee	-	-	78	-
3333	Total 3300			1,643	
	10tai 3300			1,043	
3520	SUI Classified	-	-	572	-
3530	SUI Other Academic Employee			89	
	Total 3500			661	
3620	Work Comp Classified	_	_	639	_
3630	Work Comp Other Academic Employee	-		87	-
	Total 3600			725	
	Total 3000 Series			3,485	-
Books and 4555	Supplies Copying & Printing			-	
4590	Office/Other Supplies	-	-	5 140	-
4000	Total 4500			145	
	Total 4000 Series			145	-
Comissos o	nd Operating Evpenses				
5110	nd Operating Expenses Consultants	-	-	-	25,000
5198	Professional Services		121,311	111,677	<u> </u>
	Total 5100		121,311	111,677	25,000
5210	Mileage	-	-	135	-
5220	Conferences			10,285	
	Total 5200			10,420	
5440	Telephone	-	8,661	-	-

Riverside Community College District 2012-2013 Final Budget Resource 4180 - 2010D Build America Bonds Expenditures

Object	Account Proprietion	Audited Actuals	Audited Actuals	Unaudited Actuals	Final Budget Proposal
<u>Object</u>	Account Description	<u>2009-2010</u>	<u>2010-2011</u>	<u>2011-2012</u>	<u>2012-2013</u>
5541	Cellular Telephone		222	284	540
	Total 5500		8,884	284	540
5630	Rents and Leases	-	144,100	171,568	1 603
5649	Computer Software Maintenance/Lic Total 5600	<u>-</u>	144,100	3,900 175,468	1,693 1,693
	10tai 3000			110,100	
5890	Outside Services and Operating Costs	<u>-</u>	7,914	40,654	2,070
	Total 5890		7,914	40,654	2,070
	Total 5000 Series	<u>-</u>	282,208	338,503	29,303
Capital Outle	<u>ay</u> e Improvements				
6121	Advertising / Legal	-	-	1,521	_
6122	Engineering	-	-	194,029	-
6123	Architect's Fee	-	271,703	273,881	365,274
6124	Testing	-	1,415,927	67,256	178,874
6126	Construction	-	-	-	3,078,125
6127	Fixtures/Fixed Equipment	-	-	6,960	-
6129	Other Site Expense			68,593	-
	Total 6100	-	1,687,629	612,241	3,622,273
Duildings					
Buildings 6210	Buildings/Building Improvement	_	3,453,242	512,058	2,602,600
6211	Advertising/Legal	_	10,791	1,300	2,002,000
6212	Engineering	-	191,389	3,129	1,012,022
6213	Architect's Fee	-	1,337,177	787,328	31,194,212
6214	Testing	-	155,771	106,802	2,660
6215	Demolition/Grading		82,049	318,988	-
6216	Construction	-	2,506,038	5,619,753	22,425,206
6217	Fixtures/Fixed Equipment	-	62,913	87,007	1,673
6218	Inspection	-	336,296	208,426	32,124
6219	Other Building Expense	-	2,956,202	3,394,869	10,213,155
6221	Advertising / Legal	-	4,751	3,048	-
6222	Engineering	-	9,681	23,404	-
6223	Architect's Fee	-	324,913	188,095	221,396
6224 6226	Testing Remodel	-	215,849 4,480,635	81,490 12,611,311	1,400 3,359,680
6227	Fixtures/Fixed Equipment	_	175,590	189,019	3,494
6228	Inspection	_	188,515	301,863	42,422
6229	Other Building Expense	-	417,218	1,520,099	288,410
	Total 6200		16,909,022	25,957,987	71,400,454
Equipment	Facility A dall (\$000 \$4000		00.000	0.500.405	0.404.775
6481	Equip Add'l \$200-\$4999	-	86,383	3,563,435	3,161,772
6482 6485	Equip Add'l >\$5000	-	451,609 171,824	1,290,698	902,052
6485 6486	Computer Eq Add'l \$200-\$4999 Computer Eq Add'l >\$5000	-	171,834 53,417	476,395 351,756	407,688
U40U	Total 6400		763,242	5,682,284	4,471,512
	Total 6400 Series		19,359,893	32,252,512	79,494,239
	. 3.0. 3000 301103			, : -,- : -	

Riverside Community College District 2012-2013 Final Budget Resource 4180 - 2010D Build America Bonds Expenditures

<u>Object</u>	Account Description	Audited Actuals 2009-2010	Audited Actuals 2010-2011	Unaudited Actuals 2011-2012	Final Budget Proposal 2012-2013
	Total Expenditures		19,642,101	32,643,272	79,523,542
Contingend	cy/Fund Balance				
7910	Restricted		83,078,092	50,753,993	(29,079,549)
	Total 7900		83,078,092	50,753,993	(29,079,549)
	Total 7000 Series		83,078,092	50,753,993	(29,079,549)
Total Reso	ource 4180				
Expenditu	res/Contingency/Fund Balance	\$ -	\$ 102,720,193	\$ 83,397,265	\$ 50,443,993

RIVERSIDE COMMUNITY COLLEGE DISTRICT FUND 61, RESOURCE 6100 - HEALTH AND LIABILITY SELF-INSURANCE

FINAL BUDGET 2012-2013

INCOME

Unaudited Beginning Balance, July 1		\$ 1,145,392
Local Income	\$ 4,405,878	
Interfund Transfer from Resource 1000	 1,500,000	
Total Income		 5,905,878
Total Available Funds (TAF)		\$ 7,051,270

EXPENDITURES

Object Code		
2000	Classified Salaries	\$ 171,185
3000	Employee Benefits	79,219
4000	Books and Supplies	3,200
5000	Services and Operating Expenses	5,512,300
6000	Capital Outlay	 2,597
	Total Expenditures	5,768,501
7900	Contingency / Reserves	 1,282,769
	Total Resource 6100 Including Contingency / Reserves	\$ 7,051,270

Riverside Community College District 2012-2013 Final Budget Resource 6100 - Health and Liability Self-Insurance Income

	Account Description		Audited Audited Actuals Actuals 2009-2010 2010-2011		Unaudited Actuals 2011-2012	Final Budget Proposal 2012-2013
1.0 Federal			\$ -	Ф 262.826	\$ 350.879	¢.
8190	Other Federal Revenue	Total 1.0	<u> </u>	\$ 262,826 262,826	\$ 350,879 350,879	\$ - -
2.0 State In	come					
8699	Other State Revenue			67,651	101,119	
		Total 2.0		67,651	101,119	
3.0 Local In	come					
8830	Health Premiums from Other	Funds	4,845,371	4,649,183	4,332,725	4,388,378
8860	Interest		63,922	35,025	10,861	15,000
8890	Administrative Fees		53,357	1,943	2,794	2,500
		Total 3.0	4,962,650	4,686,150	4,346,381	4,405,878
4.0 Interfun	d Transfer					
8980	From Resource 1000		250,000	250,000	250,000	1,500,000
		Total 4.0	250,000	250,000	250,000	1,500,000
5.0 Unaudit	ed Beginning Balance July 1		1,671,198	1,752,955	3,221,022	1,145,392
		Total 5.0	1,671,198	1,752,955	3,221,022	1,145,392
Total Availa	able Funds		\$ 6,883,847	\$ 7,019,581	\$ 8,269,401	\$ 7,051,270

Riverside Community College District 2012-2013 Final Budget Resource 6100 - Health and Liability Self-Insurance Expenditures

<u>Object</u>	Account Description	Audited Actuals 2009-2010	Audited Actuals 2010-2011	Unaudited Actuals 2011-2012	Final Budget Proposal 2012-2013
Classified S	<u>Salaries</u>				
2118	Full Time Administrator	\$ 90,036	\$ 65,164	\$ 33,963	\$ 78,125
2119	Full Time Regular / Confidential	72,428	72,627	74,988	93,060
2139	Classified Hourly	-	1,878	-	-
2169	Substitutes	-	6,812	-	-
2190	Special Projects			4,670	
	Total 2100	162,463	146,482	113,621	171,185
2349	Overtime	1,491	903	137	
	Total 2300	1,491	903	137	
	Total 2000 Series	163,955	147,385	113,758	171,185
Employee E	<u>Benefits</u>				
3220	PERS Classified	15,776	14,876	11,864	19,545
	Total 3200	15,776	14,876	11,864	19,545
3320	OASDHI Classified	8,856	7,356	6,492	9,866
3325	Medicare Classified	2,375	2,136	1,631	2,482
	Total 3300	11,231	9,492	8,123	12,348
3420	H&W Classified	28,855	33,037	29,305	41,523
	Total 3400	28,855	33,037	29,305	41,523
3520	SUI Classified	492	1,079	1,822	1,883
	Total 3500	492	1,079	1,822	1,883
3620	Work Comp Classified	2,143	2,341	1,780	3,920
0020	Total 3600	2,143	2,341	1,780	3,920
3920	OB Classified	18	67	283	_
3320	Total 3900	18	67	283	
	Total 3000 Series	58,514	60,892	53,177	79,219
Darelan and	O				
Books and 9	Supplies Reference Books	_	_	_	100
4230					100
	Total 4200				100
4320	Instructional Supplies	-	22,421	45,827	-
4330	Periodicals and Magazines			45.007	100
	Total 4300	-	22,421	45,827	100
4530	Grounds Supplies	-	3,014	-	-
4540	Health Supplies	-	17,797	-	-
4590	Office/Other Supplies	1,852	1,783	687	3,000
	Total 4500	1,852	22,594	687	3,000

Riverside Community College District 2012-2013 Final Budget Resource 6100 - Health and Liability Self-Insurance Expenditures

<u>Object</u>	Account Description	Audited Actuals 2009-2010	Audited Actuals 2010-2011	Unaudited Actuals 2011-2012	Final Budget Proposal 2012-2013
4644	Repair Parts	_	1,631	-	-
	Total 4600	_	1,631		
	Total 4000 Series	1,852	46,645	46,514	3,200
Sorvices and	d Operating Expenses				
5110	Consultant	_	2,272	28,228	28,850
5110	Professional Services	2,175	35,008	20,220	1,150
3130	Total 5100	2,175	37,280	28,228	30,000
	10tai 5100		0.,200		
5210	Mileage	_	_	_	100
5210	Conference Expenses	_	_	_	100
3220	Total 5200				200
	10tai 3200				
5310	Memberships	-	_	_	600
3310	Total 5300				600
	10tai 3300				
5400 / 5451	Self Insurance Claims	4,651,403	3,583,675	4,477,188	4,420,000
5410	Fire & Theft Insurance	-,001,400	109,696	-,-,7,100	-1,120,000
5420	Liability Insurance	2,532	463,668	429,399	410,000
5450	Insurance Claims	5,807	45		280,000
5451	Self Insurance Claims	-	-	80,736	200,000
0401	Total 5400	4,659,743	4,157,084	4,987,323	5,110,000
	10tai 3400			.,00.,020	
5541	Cellular Telephone	1,047	785	1,299	1,500
	Total 5500	1,047	785	1,299	1,500
5644	Repairs	47,126	135,934	33,477	33,000
	Total 5600	47,126	135,934	33,477	33,000
5730	Legal	113,592	141,211	292,084	300,000
	Total 5700	113,592	141,211	292,084	300,000
5861	Theft Losses	175	8,412	19,378	20,000
5863	Bodily Injury Losses	66,441	-	6,754	7,000
5880	Damage Personal Property	1,624	3,909	9,129	10,000
5881	Damage District Property	10,671	726	(317)	-
5890	Outside Services and Operating Costs	-	-	-	-
	Total 5800	78,911	13,046	34,944	37,000
	Total 5000 Series	4,902,593	4,485,341	5,377,355	5,512,300
	Improvement				
6126	Construction Contract	-	4,500	420,963	-
6127	Fixtures & Fixed Equipment	<u>-</u>	14,963	-	
	Total 6100	-	19,463	420,963	

Riverside Community College District 2012-2013 Final Budget Resource 6100 - Health and Liability Self-Insurance Expenditures

<u>Object</u>	Account Description	Audited Actuals 2009-2010	Audited Actuals 2010-2011	Unaudited Actuals 2011-2012	Final Budget Proposal 2012-2013
Buildings					
6227	Fixtures / Fixed Equipment		45,212	<u>-</u>	<u>-</u>
	Total 6200		45,212		
Equipment					
6481/6491	Equip Repl \$200-4999	3,979	51,575	1,851	2,597
6482/6492	Equip Repl \$5000>	-	48,548	-	-
6485/6495	Computer Equip Repl \$200-4999		3,887		<u>-</u>
	Total 6400	3,979	104,011	1,851	2,597
	Total 6000 Series	3,979	168,686	422,814	2,597
	Total Expenditures	5,130,893	4,908,950	6,013,619	5,768,501
Contingency	//Fund Balance				
7920	Restricted	1,752,955	2,110,632	2,255,782	1,282,769
	Total 7900	1,752,955	2,110,632	2,255,782	1,282,769
	Total 7000 Series	1,752,955	2,110,632	2,255,782	1,282,769
Total Reso	urce 6100				
Expenditur	es/Contingency/Fund Balance	\$ 6,883,847	\$ 7,019,581	\$ 8,269,401	\$ 7,051,270

RIVERSIDE COMMUNITY COLLEGE DISTRICT FUND 61, RESOURCE 6110 - WORKERS COMPENSATION SELF-INSURANCE

FINAL BUDGET 2012-2013

INCOME

U	Inaudited Beginning Balance, July 1	\$ 3,193,460
	Local Income	 2,333,098
Т	otal Available Funds (TAF)	\$ 5,526,558

EXPENDITURES

Object Code			
2000	Classified Salaries	\$	249,237
3000	Employee Benefits		101,484
4000	Books and Supplies		300
5000	Services and Operating Expenses		2,783,867
6000	Capital Outlay		2,597
	Total Expenditures		3,137,485
7900	Contingency / Reserves		2,389,073
	Total Resource 6110 Including Contingency / Reserves	<u>\$</u>	5,526,558

Riverside Community College District 2012-2013 Final Budget Resource 6110 - Workers Compensation Self-Insurance Income

	Account Description		Audited Actuals 2009-2010	<u> </u>	Audited Actuals 2010-2011		Unaudited Actuals 2011-2012	ı	nal Budget Proposal 2012-2013
1.0 Local In	come								
8830	Workers Comp Premiums From Other Fund	s \$	1,510,711	\$	1,785,962	\$	1,659,686	\$	2,313,098
8860	Interest		41,151		22,844		22,163		20,000
	Total 1	.0 _	1,551,863		1,808,806		1,681,849		2,333,098
2.0 Unaudited Beginning Balance July 1			772,517		797,079		3,221,022		3,193,460
	Total 2	.0 _	772,517	_	797,079	_	3,221,022		3,193,460
Total Availa	able Funds	<u>\$</u>	2,324,380	\$	2,605,885	\$	4,902,871	\$	5,526,558

Riverside Community College District 2012-2013 Final Budget

Resource 6110 - Workers Compensation Self-Insurance Expenditures

<u>Object</u>	Account Description	Audited Actuals 2009-2010	Audited Actuals 2010-2011	Unaudited Actuals 2011-2012	Final Budget Proposal 2012-2013
Classified S	<u>Salaries</u>				
2118	Full Time Administrator	\$ 41,504	\$ 21,079	\$ 52,738	\$ 167,005
2119	Full Time Regular / Confidential	37,047	26,111	29,531	72,946
2139	Classified Hourly	=	320	-	-
2169	Substitutes	=	9,149	-	-
2190	Special Projects	<u> </u>	<u>-</u>	38,294	9,286
	Total 2100	78,552	56,660	120,564	249,237
2349	Overtime	93	3	_	<u>-</u>
	Total 2300	93	3		
	Total 2000 Series	78,645	56,663	120,564	249,237
Employee E	Benefits				
3220	PERS Classified	7,619	5,651	8,967	27,395
	Total 3200	7,619	5,651	8,967	27,395
3320	OASDHI Classified	4,280	2,507	5,032	13,397
3325	Medicare Classified	1,139	859	1,734	3,614
	Total 3300	5,419	3,367	6,766	17,011
3420	H&W Classified	15,628	13,395	15,564	48,628
	Total 3400	15,628	13,395	15,564	48,628
3520	SUI Classified	236	455	1,927	2,742
	Total 3500	236	455	1,927	2,742
3620	Work Comp Classified	1,031	985	1,890	5,708
	Total 3600	1,031	985	1,890	5,708
3920	OB Classified	9	(24)	587	-
	Total 3900	9	(24)	587	-
	Total 3000 Series	29,943	23,829	35,701	101,484
Books and	Supplies				
4555	Copying and Printing			4	300
	Total 4200/4500	-	_	4	300
	Total 4000 Series			4	300
Services an	nd Operating Expenses				
5110	Consultants	-	6,815	35,185	40,000
5198	Professional Services		8,000		
	Total 5100		14,815	35,185	40,000
5220	Conference	-	-	-	1,000
	Total 5200				1,000

Riverside Community College District 2012-2013 Final Budget

Resource 6110 - Workers Compensation Self-Insurance Expenditures

<u>Object</u>	Account Description	Audited Actuals 2009-2010	Audited Actuals 2010-2011	Unaudited Actuals 2011-2012	Final Budget Proposal 2012-2013
5310	Dues / Memberships	<u>=</u> _			400
	Total 5300				400
5420	Work. Comp. Excess Liability Insur.	335,046	138,830	122,061	103,653
5450	Claims Expense	62,811	61,099	57,463	65,200
5451	Claims Payments	1,007,950	(920,734)	1,319,005	2,553,814
	Total 5400	1,405,806	(720,805)	1,498,528	2,722,667
5541	Cell Phone	312	196	620	800
	Total 5500	312	196	620	800
5691	Governmental Fees	12,296	9,865	18,809	19,000
	Total 5600	12,296	9,865	18,809	19,000
5863	Bodily Injury	300	300	-	-
	Total 5800	300	300		
	Total 5000 Series	1,418,714	(695,628)	1,553,142	2,783,867
Capital Out	lav				
6481	Equipment Repl \$200-\$4,999	-	-	-	2,597
	Total 6400				2,597
	Total 6000 Series				2,597
	Total Expenditures	1,527,301	(615,137)	1,709,410	3,137,485
Contingenc	y/Fund Balance				
7920	Restricted	797,079	3,221,022	3,193,461	2,389,073
	Total 7900	797,079	3,221,022	3,193,461	2,389,073
	Total 7000 Series	797,079	3,221,022	3,193,461	2,389,073
Total Resource 6110					
Expenditures/Contingency/Fund Balance		\$ 2,324,380	\$ 2,605,885	\$ 4,902,871	\$ 5,526,558

RIVERSIDE COMMUNITY COLLEGE DISTRICT STUDENT FEDERAL GRANTS

FINAL BUDGET 2012-2013

INCOME

Unaudited Beginning Balance, July 1	9	· .
Chadalica Degining Dalance, July 1	4	,

Federal Income

PELL Student Grants and Book Waivers	\$ 45,000,000
FSEOG Student Grants and Book Waivers	943,405
Federal Work Study	1,065,605
Direct Loans	4,730,000

Total Federal Income	<u>51,739,010</u>
----------------------	-------------------

Total Available Funds (TAF) \$ 51,739,010

EXPENDITURES

Object Code

7520	Student Grants, Direct Loans, Work Study and Book Waivers	<u>\$ 51,739,010</u>

Total Student Federal Grants \$ 51,739,010

RIVERSIDE COMMUNITY COLLEGE DISTRICT STATE OF CALIFORNIA STUDENT GRANTS

FINAL BUDGET 2012-2013

INCOME

Unaudited Beginning Balance, July 1 \$ State Income - Cal Grant B and C 2,030,000

Total Available Funds (TAF) \$ 2,030,000

EXPENDITURES

Object Code

7520 Student Grants \$ 2,030,000

Total State of California Student Grants \$ 2,030,000

RIVERSIDE COMMUNITY COLLEGE DISTRICT ASSOCIATED STUDENTS OF RCCD

FINAL BUDGET 2012-2013

INCOME

Unaudited Beginning Balance, July 1			\$ 848,614	
Local Inc	ome Student Fees Interest Athletic Events	\$	630,000 7,000 13,000	
Total Local Income				 650,000
Total Available Funds (TAF)			\$ 1,498,614	
	<u>EXPENDITURES</u>			
Account Code				
905 906 910 920 930	Organizations Funding Athletics Associated Students of Riverside City College Associated Students of Norco College Associated Students of Moreno Valley College	\$	104,454 213,200 117,559 156,000 143,000	
	Total Expenditures			\$ 734,213
	Contingency			764,401
	Total ASRCCD Accounts			\$ 1,498,614

GLOSSARY OF TERMS

<u>Abatements</u> – The return of part or all of an item of income or expenditure.

<u>Academic Employee</u> – A district employee who is required to meet minimum academic standards as a condition of employment.

<u>Academic Salaries (Object Code Series</u> <u>1000)</u> – Includes expenditures for full-time, part-time and prorated portions of salaries for all academic personnel.

<u>Accounting Period</u> – Any period of time at the end of which a district determines its financial position and results of operations.

<u>Accounting Procedures</u> – All processes that identify, record, classify and summarize financial information to produce reports and to provide internal control.

<u>Accounting System</u> – The total structure of records and procedures which identify, record, classify, and report information on the financial operations of an agency through its funds, balanced account groups, and organizational components.

<u>Accrual Basis</u> – The method of accounting which calls for recognizing revenues/gains and expenses/losses in the accounting period in which the transactions occur regardless of the timing of the related cash flow (contrast with cash basis).

Actuarial Basis – A basis used in computing the amount of contributions to be made periodically to a fund or account so that the total contributions plus the compounded earnings thereon will equal the required payments to be made out of the fund. The factors taken into account in arriving at the amount of these contributions include the length of time over which each

contribution is to be held and the rate of return compounded on such contribution over its life.

<u>Allocation of Costs</u> – Districts regularly incur costs that are not exclusively for one program. When this occurs, these costs are assigned based on the proportional benefit related to each program, using an acceptable allocation method.

<u>Appropriation</u> – A legal authorization granted by a legislative or governing body to make expenditures and incur obligations for a specified time and purpose.

Arbitrage – The simultaneous purchase and sale of the same or an equivalent security in order to profit from price discrepancies. In government finance, the most common occurrence of arbitrage involves the investment of the proceeds from the sale of tax-exempt securities in a taxable money market instrument that yields a higher rate, resulting in interest revenue in excess of interest costs.

Assessed Valuation – A value for land and residential or business property, set by the County Assessor for property tax purposes. The value is the cost of any newly built or purchased property, or the value on March 1, 1975, of continuously owned property plus an annual increase of 2%. (See Proposition 13) The assessed value is not necessarily equivalent to the market value, due to annual increase limitations imposed by law.

Associated Students Fund – The fund designated to account for moneys held in trust by the district for student body associations. The governing board must provide for the supervision of all moneys

raised by any student body or student organization using the name of the college (ECS 76065).

Audit - An examination of financial statements and related documents, records, and accounts for the purpose of determining the propriety of transactions, whether transactions are recorded properly and whether statements drawn from accounts reflect an accurate picture of financial operations and financial status. Audits may also include reviews of compliance with applicable laws and regulations, economy efficiency operations and of effectiveness in achieving program results. The general focus of the annual audit conducted on the District is usually a examination financial statement compliance review.

<u>Balance Sheet</u> – A basic financial statement as of June 30 that shows assets, liabilities, reserves and net assets which exhibits the financial condition of a district. Balance sheets are provided in the District's external auditor's report.

<u>Basic Skills</u> – This program provides funding for pre-collegiate courses to correct skills deficiency.

<u>Bonded Debt Limit</u> – The maximum amount of bonded debt for which a community college may legally obligate itself. The total amount of bonds issued cannot exceed a stipulated percent of the assessed valuation of the District.

Books, Supplies (Object Code Series 4000) – An item of an expendable nature that is consumed, wears out, or deteriorates in use.

<u>**Budget**</u> – A plan of financial operation for a given period for specified purposes consis-

ting of an estimate of expenditures and the proposed means of financing them.

Budget and Accounting Manual (BAM) –

A document produced by the California Community Colleges Chancellor's Office that defines, establishes, and maintains the budgeting and accounting structure and procedures for the California Community Colleges.

<u>Budget Code</u> – A sequence of numbers and/or letters assigned to ledger accounts for ease of reference.

Budget Document – The instrument used by the budget-making authority to present a comprehensive financial program (for California Community Colleges, one such document is Form CCFS-311). Included is a balanced statement of revenues and expenditures (both actual and budgeted), as well as other exhibits.

<u>Budgetary Control</u> – The management of business affairs in accordance with an approved plan of estimated income and expenditures.

Capital Outlay (Object Code Series 6000)

Capital outlay expenditures are those which result in the acquisition of or addition to fixed assets. They are expenditures for land or existing buildings, improvement of sites, construction of buildings, additions to buildings, remodeling of buildings, or initial or additional equipment.

<u>Cash Basis</u> – Method of accounting in which income and expenditures are recorded only when cash is actually received or disbursed (contrast with accrual basis).

<u>Categorical Funds</u> – Money from the state or federal government granted to qualifying districts for special programs, such as Matriculation or Vocational Education. Expenditure of categorical funds is restricted by the funding source.

<u>Chart of Accounts (COA)</u> – A systematic list of accounts applicable to a specific entity.

<u>Classified Salaries (Object Code Series</u> <u>2000)</u> – Includes expenditures for full-time, part-time and prorated portions of salaries for all classified personnel.

<u>Community Education Services</u> – Educational, cultural, and recreational services which an educational institution may provide for its community in addition to regularly scheduled classes. Community college districts receive no direct State apportionment for community service classes.

<u>Compensated Absences</u> – Absences, such as vacation, illness and holidays, for which it is expected employees will be paid. The term does not encompass severance or termination pay, postretirement benefits, deferred compensation or other long-term fringe benefits, such as group insurance and long-term disability pay.

<u>Consumer Price Index (CPI)</u> – A measure of change in the cost of living compiled by the United States Bureau of Labor Statistics. Consumer price indexes are calculated regularly for the United States, California, some regions within California and selected cities.

<u>Contingency</u> – That portion of the current fiscal year's budget not appropriated for a specific purpose. In 2004, the District established guidelines for budgeting the unrestricted general operating contingency account at not less than 5%.

Contingent Liabilities – Items which may become liabilities as a result of conditions undetermined at a given date, such as guarantees, pending lawsuits, judgments under appeal, unsettled disputed claims, unfilled purchase orders, and uncompleted contracts. All contingent liabilities should be disclosed within the annual audited financial statements, including the notes thereto, when there is a reasonable possibility a loss may occur.

<u>Contributions and Donations</u> – Anything of value received from any source for which no repayment or service to the contributor is expected.

Cost Of Living Adjustment (COLA) – A reflection of the percentage change of the Implicit Price Deflator for State and Local Government Purchases of Goods and Services for the United States, as published by the United States Department of Commerce, from the fourth calendar quarter of the prior year to the fourth calendar quarter of the latest available year rounded up to the next hundredth. Depending upon the availability of State funds, this index is used to compute a cost of living adjustment community augmentation to districts. It is most commonly used to refer adjustments on salary percentage schedules.

<u>Credit FTES</u> – Credit Full-Time Equivalent Students (FTES) is the workload measure for the program-based funding formula categories of Instruction and Instructional Services.

<u>Current Expense of Education (CEE)</u> – The Unrestricted General Fund expenditures

of a community college district in objects of expenditure 1000 through 5000 and 6480 (equipment replacement) for program activity codes 0100 through 6700. Excluded

from the current expense of education are expenditures for student transportation, food services, community services, lease agreements for plant and equipment, and other costs specified in law and regulations. Amounts expended from State Lottery proceeds are also excluded.

<u>**Debt Service**</u> – Expenditures for the retirement of principal and interest on long-term debt.

<u>Deferred Revenue</u> — Revenue received prior to being earned such as advances received on Federal or State program grants or enrollment fees received for a term in a subsequent fiscal year.

<u>Deficit</u> – (1) Excess of liabilities over assets. (2) The excess of expenditures or expenses over revenues during an accounting period.

<u>Depreciation</u> – Expiration of the service life of capital assets, attributable to wear and tear, deterioration, action of the physical elements, inadequacy and obsolescence. In accounting for depreciation, the cost of a capital asset, less any salvage value, is prorated over the estimated life of such an asset, and each period is charged with a portion of such cost. Through this process, the entire cost of the asset is ultimately charged off as an expense.

<u>Direct Costs</u> – Expenses specifically traceable to specific goods, services, activities, programs, functions, units, or departments. Direct expenses or costs differ from indirect expenses or costs in that the latter cannot be specifically traced and so must be allocated on some systematic and rational basis.

<u>Employee Benefits (Object Code Series</u> <u>3000)</u> – Amounts paid by an employer on behalf of employees. These amounts are not included in the gross salary, but are over and above. While not paid directly to employees, they are nevertheless a part of the total cost of employee compensation. Examples are: group health or life insurance payments; contributions to employee retirement plans; district share of Social Security taxes; worker's compensation payments.

Encumbrances – Commitments related to unperformed contracts for goods and services. Used in budgeting, encumbrances are not expenditures or liabilities but represent the estimated amount ofexpenditures ultimately to result if unperformed contracts in process are completed.

<u>Enrollment Fees</u> – Imposed for the first time in 1984, enrollment fees are a percredit unit fee assessed all students enrolled in community colleges classes. This required student fee is set by the State. The current rate is \$20 per semester credit.

ERAF (Educational Revenue Augmentation Fund) — Implemented in 1992-93, ERAF legislation allows a portion of local property tax going to counties, cities and other local agencies to be redirected to local educational agencies within that county.

<u>Expenditures</u> – Outflow or other use of assets or incurrence of liabilities from delivering or producing goods, rendering services or carrying out other activities.

<u>Fifty (50) Percent Law</u> – Education Code §84362 requiring a district to spend at least 50% of its Current Expense of Education (CEE) on the salaries and benefits of classroom instructors and instructional aides.

<u>Fiscal Year</u> – For governmental entities in the State of California, the period beginning July 1 and ending June 30. Some grants use a fiscal year beginning October 1, and ending September 30, which is consistent with the federal government's fiscal year.

<u>Full-Time Equivalent Employees (FTE)</u> – Ratio of the hours worked based upon the standard work hours of one full-time employee.

Full-Time Equivalent Students (FTES) -One FTES represents 525 class (contact) hours of student instruction/activity in credit and noncredit courses. The number of students in attendance as determined by actual count for each class hour of attendance or by prescribed census periods. The number 525 is derived from the fact that 175 days of instruction are required each year, and students attending classes 3 hours per day for 175 days would be in attendance for 525 hours (i.e. 3 times 175 equals 525). Full-Time equivalent student (FTES) is the most significant workload measure used in the computation of State support for California community colleges.

<u>Fund</u> – An independent fiscal and accounting entity with a self-balancing set of accounts for recording cash and other financial resources, together with all related liabilities and residual equities or balances, and changes therein.

Gann Limit – In California all governmental jurisdictions, including community college districts, must compute an annual appropriation limit based on the amount in prior years adjusted for changes in population, cost-of-living, and other factors, if applicable.

<u>GASB 45</u> – An accounting standard issued by the Governmental Accounting

Standards Board that requires community college districts to record as a liability the unfunded portion of retiree health benefit costs of current and retired employees.

General Apportionment Revenue – An amount determined by the statewide allocation formula for each community college district to be its base revenue, the major source of revenue for general unrestricted purposes. Components consist of property taxes, ERAF, 98% of enrollment fees, and State apportionment.

<u>General Ledger</u> – Computerized accounting software, books, files, or other devices in which accounts are kept to the degree of detail necessary to summarize financial transactions.

General Obligation Bond — A governmental debt instrument voted in by a minimum 2/3 vote (or 55% for a Proposition 39 bond) and paid through an increase in property taxes.

<u>General Operating Resource</u> – The resource used to account for the ordinary operations of the district. It is available for any legally authorized purpose not specified for payment by other funds.

Generally Accepted Accounting Principles (GAAP) – Uniform minimum standards and guidelines for financial accounting and reporting.

Governmental Accounting Standards

Board (GASB) — The authoritative accounting and financial reporting standardsetting body for governmental entities.

<u>Grants</u> – Contributions or gifts of cash or other assets from another government or private organization to be used or expended for a specified purpose, activity, or facility.

<u>Indirect Costs</u> – Those elements of cost necessary in the production of a good or service which are not directly traceable to the product or service. Usually these costs relate to objects of expenditure that do not become an integral part of the finished product or service, such as rent, heat, light supplies, management and supervision.

<u>Instructional Equipment</u> – Tangible property (excluding land, buildings or improvements thereon) purchased for instructional activities to enhance student learning and skills development.

<u>Interfund Transfers</u> – The transfer of moneys from one fund to another fund.

<u>Intrafund Transfers</u> – The transfer of moneys within the same fund.

<u>Investments</u> – Securities, real estate, etc., held for the production of revenues in the form of interest, dividends, rentals, or lease payments. The term excludes capital assets used in governmental operations.

<u>Lottery</u> – Funds derived from State lottery sales that began in 1985. Approximately 34% must be distributed to public schools and colleges. The allocation of lottery revenue is based upon prior year resident and non-resident FTES.

Noncredit FTES – The workload measure for all Noncredit Activities including instruction, instructional support, and student services.

Nonresident Tuition – A student who is not a resident of California is required, under the uniform student residency requirements, to pay a tuition fee as prescribed by ECS 76140. The fee shall not be less than the average statewide cost per student.

<u>Object Codes</u> – Accounts used to record revenues and expenditures into descriptive categories.

Other Financing Sources and Uses

(Object Code Series 7000) — Includes expenditures for debt, interfund transfers, other transfers, appropriations for contingencies, and student financial aid.

<u>**PERB**</u> – Public Employment Relations Board, established to regulate collective bargaining between school districts and employees.

<u>**PERS**</u> – The Public Employee Retirement System, a State retirement program utilized for classified employees.

<u>Position Budget Control</u> – A process for monitoring and maintaining budgetary control over authorized, full-time positions. Position control information includes the position description, incumbent, former incumbent, budgeted salary, placement, range, step, and applicable fixed charges and health benefits.

<u>Prepaid Expenses</u> – Goods or services for which payment has been made, but for which benefits have not been realized as of a certain date; e.g., prepaid rent, prepaid interest, and premiums on unexpired insurance. Benefits and corresponding charges to expenses will be borne in future accounting periods.

<u>Program</u> – Category of activities with common outputs and objectives.

<u>Proposition 13</u> – An initiative amendment passed in June 1978 which added article XIIA to the California Constitution. Tax rates on secured property are restricted to no more than 1% of full cash value. The

measure also defines assessed value and the voting requirements to levy new taxes.

Proposition 98 – An amendment of the California Constitution establishing minimum funding levels for K-14 education and changing some of the provision of Proposition 4 (Gann limit). A Senate Constitutional Amendment, Proposition 111 (1990), modified Proposition 98 and made changes numerous to the way appropriations limit is calculated and how the minimum funding guarantee for public and community colleges schools determined, including the appropriations limit formula, the K-14 education funding guarantee and the allocation of excess revenues.

<u>Purchase Order</u> – A document issued to a vendor to authorize the delivery of specified merchandise or the performance of certain services at a specified cost.

<u>Purchase Requisition</u> – A document submitted to initiate a purchase order to secure specified articles or services.

<u>Reserve</u> – An amount set aside to provide for estimated future expenditures or losses, for working capital, or for other specified purposes.

Restricted Funds — Those moneys designated by law or a donor agency for specific purposes, such as Matriculation, Vocational Education or Health Services. The expenditures of these funds are accounted for separately to maintain their identity.

Revolving Cash Account – A stated amount of money authorized by the district governing board to be used primarily for emergency disbursements. The fund is reimbursed periodically through properly

documented expenditures which are summarized and charged to proper account classifications.

<u>SB 361</u> – Implemented in FY 2006-2007, a comprehensive reform to the formulas that allocate general-purpose apportionments to California community colleges, replacing the Program-Based Funding methodology.

<u>Sales and Use Tax</u> – A tax imposed upon the sale of goods. The use tax is paid in lieu of the sales tax on goods purchased outside the State, but intended for use in the State.

<u>Scheduled Maintenance</u> – Major repairs of buildings and sites which have been postponed by districts, usually due to a shortage of funds. The State has provided special funding to community colleges for approved projects. The State provides for half the cost, and the district provides the other half.

Services and Operating Expenses (Object Code Series 5000) – Includes expenditures for consultants, travel, conferences, membership dues, insurance, utilities, rentals, leases, elections, audits, repair and maintenance contracts, and other contracted services.

<u>STRS</u> – State Teachers Retirement System, a State retirement program for academic employees.

<u>Supplanting</u> – Use of one type of funds to provide goods or services previously paid for with another type of funds. Generally, this practice is prohibited when State or Federal funds are used to replace local funds.

<u>Tax Revenue Anticipation Note (TRAN)</u> – Instrument issued to secure short-term moneys borrowed in expectation of

collection of taxes.

<u>Taxonomy of Programs and Services</u> (<u>TOPS</u>) – Districts are required to report expenditures by program categories identified in the TOPS. The major categories are:

Instruction
Instructional Administration
Instructional Support Services
Admissions and Records
Counseling and Guidance
Other Student Services
Operation and Maintenance
Planning and Policy Making
General Institutional Support
Community Services
Ancillary Services
Property Acquisitions
Long-term Debt
Transfers
Appropriations for Contingencies

<u>Unencumbered (Available) Balance</u> – That portion of a budget (appropriation) not yet expended or obligated.

<u>Unrestricted Funds</u> – Generally, those moneys of the General Fund that are not designated by law or a donor agency for a specific purpose. Unrestricted funds may have been designated by the Board for a specific purpose, but they are still legally regarded as unrestricted since the designation may be changed at the Board's discretion.

<u>Warrant</u> – A written order drawn by the governing board or its authorized officer(s) or employee(s) directing the county treasurer to pay a specified amount to a designated payee.



Agenda Item (IV-A)

Meeting 9/18/2012 - Regular

Agenda Item Chancellor's Reports (IV-A)

Subject Chancellor's Communications

College/District District

Information Only

Background Narrative:

Chancellor will share general information to the Board of Trustees, including federal, state and local interests and District information.

Prepared By: Greg Gray, Chancellor

Attachments:



Agenda Item (IV-B)

Meeting 9/18/2012 - Regular

Agenda Item Chancellor's Reports (IV-B)

Subject Presentation of Student Success Report - Bridge to STEM Summer Program

College/District Norco

Information Only

Background Narrative:


Presentation on a five-week summer program held at Norco College focusing on Science, Technology, Engieering and Math. Program was supported by the Title III STEM grant.

Prepared By: Paul Parnell, President, Norco College

Attachments:

Bridge to STEM






Bridge to STEM Summer Program

Program Dates: June 18th-July 19th 2012









Presented By: Lorena Patton, Title III STEM Grant Director

About The Program

The Bridge to STEM Summer Program provides:

- 5 weeks of intensive instruction in Mathematics for students to enhance their math skills and retake the accuplacer test
- Science exploration workshops
- Hands on learning and laboratory experiments
- Small learning communities
- Exposure to STEM related careers and majors
- Career guidance and mentoring
- Personal, career and academic advising



Program Eligibility

- Current Corona Norco Unified School District (CNUSD) graduating senior
 OR first time freshman at Norco College in the Fall or Summer of 2012
- Placement into Math 35-Geometry or Math 53-Intermediate Algebra on the assessment test
- Interested in pursuing a degree or career in Science, Technology,
 Engineering or Mathematics
- Has indicated Norco college as home campus
- Plans to transfer to a 4-year university in a STEM related discipline



Bridge to STEM Students













Questions





Agenda Item (IV-C)

Meeting 9/18/2012 - Regular

Agenda Item Chancellor's Reports (IV-C)

Subject Presentation on Norco College Athletics

College/District Norco

Information Only

Background Narrative:

Norco College welcomes Men's and Women's Soccer as the first teams in the intercollegiate athletics program.

President Parnell is pleased to introduce the coach of the Women's team, Lynsey Jalayer, and several of the players.

Prepared By: Paul Parnell, President, Norco College

Attachments:



Agenda Item (IV-D)

Meeting 9/18/2012 - Regular

Agenda Item Chancellor's Reports (IV-D)

Subject Five to Thrive - Faculty Presentation by Ms. Peggy Campo, Associate Professor, Anatomy &

Physiology

College/District District

Information Only

Background Narrative:

Each month, a faculty member is invited through the Academic Senate to present on teaching and programs from the classroom that distinguish Riverside Community College District and its faculty and colleges.

This month, Ms. Peggy Campo will show how her students began their Anatomy and Physiology course, and, how she attempts to inspire a sense of awe and passion when learning about the human body.

Prepared By: Chris Carlson, Chief of Staff

Attachments:



Agenda Item (IV-E)

Meeting 9/18/2012 - Regular

Agenda Item Chancellor's Reports (IV-E)

Subject Resolution Number 05-12/13 Opposing Proposition 38: Our Children, Our Future Act

College/District District

Funding n/a

Recommended It is recommended that the Board of Trustees adopt Resolution Number 05-12/13, Opposing

Action Proposition 38.

Background Narrative:

With the November 6, 2012 general election, there are several propostions on the ballot.

Proposition 30 - School and Public Safety Protection Act includes the governor's budget funding, and passage of Proposition 30 would avoid the elimination of funding from the 2012-2013 RCCD Budget. The Board took a position of support of Proposition 30, by passing Resolution 03-12/13 on August 21, 2012.

On the same ballot is Proposition 38, Our Children, and Our Future: Local Schools and Early Education Investment and Bond Debt Reduction Act. While a different method of funding education for the state, a more favorable vote on Proposition 38 over Proposition 30 would result in the failure of Proposition 30; thereby causing an additional \$8.2 million cut to the 2012-2013 Budget for Riverside Community College District. In light of the competing nature of the Proposition 30 to Proposition 38; and with the Board's stated support of Proposition 30, it is believed to be prudent for the Board to consider Resolution 05-12/13, opposing Proposition 38.

Prepared By: Chris Carlson, Chief of Staff

Attachments:

Resolution Number 05 12 13 CCLC Information on Proposition 30 & 38

RIVERSIDE COMMUNITY COLLEGE DISTRICT

RESOLUTION OF OPPOSITION OF PROPOSITION 38 -- OUR CHILDREN OUR FUTURE: LOCAL SCHOOLS AND EARLY EDUCATION INVESTMENT AND BOND DEBT REDUCTION ACT

RESOLUTION NO. 05-12/13

WHEREAS, Riverside Community College District and community colleges throughout California are strongly committed to the concept of a viable system of public higher education; and

WHEREAS, Proposition 38 would significantly alter the present system of financing K-14 education, resulting in large initial costs to the state education budget with no clear accountability to the people of California; and

WHEREAS, passage of Proposition 38 would significantly decrease in the states' commitment to the long established principle of support for community colleges; and

WHEREAS, on August 21, 2012 the Board of Trustees for Riverside Community College District passed Resolution Number 03-12/13 in support of Proposition 30 -- Schools and Local Public Safety Protection Act; and

WHEREAS, a more favorable vote on Proposition 38 over Proposition 30 would result in the failure of Proposition 30, thereby causing an additional \$8.2 million cut to the 2012-2013 Budget for Riverside Community College District;

NOW THEREFORE, the Board of Trustees of the Riverside Community College District hereby states its Opposition to Proposition 38, Our Children, and Our Future: Local Schools and Early Education Investment and Bond Debt Reduction Act.

PASSED AND ADOPTED this 18st day of September 2012, at the regular meeting of the Riverside Community College District Board of Trustees.

President of the Board of Trustees Riverside Community College District



Date: August 27, 2012 (version 3.0)

To: Interested Parties

From: Scott Lay, President and CEO

Re: Propositions 30 and 38

As our colleges reconvene for another year of providing our citizens the skills and knowledge necessary for a strong California, our office is receiving a lot of questions about the impact of Proposition 30 and Proposition 38 on community colleges. There remains a great deal of confusion and the campaign season will likely only heighten it.

The League has taken a support position on Prop. 30 and is neutral on Prop. 38.

As with all state ballot measures, both measures require a simple majority (50% + 1 vote) for voter approval. However, under the California Constitution and language in the measures, only the one with the greatest number of votes will take effect, even if both receive a majority.

In this analysis, I use revenue estimates of the Legislative Analyst's Office available at: http://www.lao.ca.gov/handouts/state admin/2012/Prop 30 31 38 39 Aug 8 12.pdf

Proposition 30: Temporary Taxes to Fund Education. Guaranteed Local Public Safety Funding. Initiative Constitutional Amendment.

Sponsor: Governor Jerry Brown

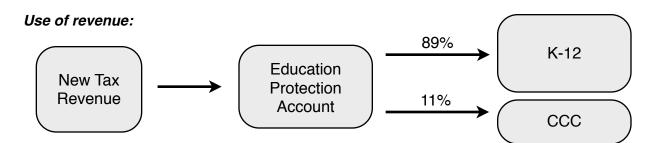
Tax provision(s):

- Raises the state's sales tax by 0.25% (one-quarter cent) from January 1, 2013-December 31, 2016.
- Raises marginal personal income tax rates on filers making over \$250,000 (joint filers earning \$500,000) in a progressive manner by 1% to 3% for tax years 2012 through 2018.

Revenue estimate (in millions):

- 2011-12: \$2,816
- 2012-13: \$4,872
- 2013-14: \$5,671
- 2014-15: \$6,098
- 2015-16: \$6,402
- 2016-17: \$5,977
- 2017-18: \$5,434
- 2018-19: \$2,216

The revenue projections from the increase in marginal rates of personal income could deviate significantly due to underlying economic factors and particularly the earnings of high-income individuals.



Effect on Proposition 98:

All of the money generated by Proposition 30's temporary tax increase <u>would count</u> toward the Proposition 98 guarantee. This has two effects:

- the new tax revenue increases the existing Prop. 98 funding guarantee for schools and community colleges over the duration of the taxes; and
- the revenue distributed through the Education Protection Account is attributable to the state's required funding to Prop. 98, "freeing up" state general funds for other state programs and debt retirement.

In 2012-13, the budget provides \$2.9 billion in additional Proposition 98 funding as a result of the revenue raised by Proposition 30.

The "Triggers"

The budget adopted by the Legislature provides that, if Proposition 30 fails, both the new funding provided by the measure and an additional amount ("the trigger") will be cut from both K-12 and community colleges for a total of \$5.4 billion. This deeper cut is made possible by shifting \$2.6 billion in general obligation bond payments into the calculation for the existing Prop. 98 funding guarantee, which has the effect of underfunding the guarantee without a suspension that requires a two-thirds vote.

For more information on the measure's impact on community colleges, see the side-by-side chart at the end of this memo.

Proposition 38: Tax to Fund Education and Early Childhood Programs. Initiative Statute.

Sponsor: Molly Munger

Tax provision(s):

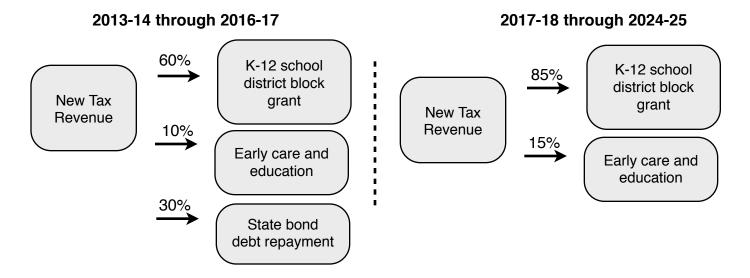
• Increases marginal personal income tax rates on filers making over \$7,316 (\$14,642 for joint filers) in a progressive manner by 0.4% - 2.2% for tax years 2013 through 2024.

Revenue estimate (in millions):

- 2012-13: \$5,596
- 2013-14: \$9,903
- 2014-15: \$10,663
- 2015-16: \$11,256
- 2016-17: \$11,817
- 2017-18: \$12.414
- 2018-19 through 2024-25: increasing amounts, depending on economic factors

As with Proposition 30, the revenue projections from the increase in marginal rates of personal income could deviate significantly due to underlying economic factors and particularly the earnings of high-income individuals.

Use of revenue:



Effect on Proposition 98:

Proposition 38's new revenues <u>would not</u> count toward the Proposition 98 guarantee. This has two effects:

- the new tax revenue does not affect the Proposition 98 guarantee, meaning that the funding is "on top of" the existing guarantee for the programs that receive money through Proposition 38; and
- the state may not "count" the revenue that K-12 districts receive through Proposition 38 toward the Proposition 98 minimum funding guarantee; consequently, community colleges will not be able to receive our usual 11% share because the Prop. 38 K-12 funds are technically not Proposition 98 funds.

Proposition 38 would provide \$3 billion in state budgetary relief from 2013-14 through 2016-17 by funding state general obligation bond payments otherwise payable by the general fund. However, unless the Legislature votes to suspend Proposition 98, the state will likely need to seek additional budget cuts or tax revenues to close the state's structural budget shortfall. While the size of the out-year budget deficits are in dispute and are highly variable based on the state's economic recovery, they likely would exceed the \$3 billion provided by Proposition 38 in each of the operative years of the debt payment backfill.

Direct Funding Impact on Community Colleges of Proposition 30 and Proposition 38

	With No Ballot Measure	Proposition 30	Proposition 38
2012-13	-\$338.6 million (base)*	\$209.9 million (base)	-\$338.6 million (base)***
2013-14 and beyond	likely at least -\$338.6 million**	at least \$209.9 million (base)	likely at least -\$338.6 million**

^{*} In addition to the \$338.6 million base reduction, \$209.9 million in new funds provided in the 2012-13 budget would be eliminated for a total "trigger cut" of \$548.5 million.

District-specific information on the impact of the ballot measures passing is available at:

www.ccleague.org/budget

For questions, contact Scott Lay (scottlay@ccleague.org) or Theresa Tena (ttena@ccleague.org) at (916) 444-8641.

^{**} Because the Proposition 98 guarantee for 2012-13 would be reduced by the trigger cuts, the 2013-14 future community college budgets would be built on this lower amount unless the Legislature overappropriates Proposition 98 or provides a significantly larger share of the K-14 guarantee to community colleges.

^{***} Although Proposition 38 has no direct impact on community colleges, if it passes with more votes than Proposition 30, then the trigger cuts for community colleges (and K-12, UC and CSU) take effect pursuant to the 2012-13 budget act.



Agenda Item (IV-F)

Meeting 9/18/2012 - Regular

Agenda Item Chancellor's Reports (IV-F)

Subject Future Monthly Committee Agenda Planner and Annual Master Planning Calendar

College/District District

Information Only

Background Narrative:

Monthly, the Board Committees meet to review upcoming action items or receive information items and presentations. Furthermore, annually the Board sees and takes action on items at the same time each year. For the purposes of planning the monthly committee and Board meetings, the Future Committee Agenda Planner and the Annual master Planning Calendar are provided for the Board's information.

Prepared By: Greg Gray, Chancellor

Attachments:

091812_Future Monthly Planner and Master Planning Calendar

A. Governance	B. Teaching and Learning	C. Planning and Operations	D. Resources	E. Facilities
Chancellor	Vice Chancellor, Academic Affairs	Chief of Staff	Vice Chancellor, Admin. & Finance; Vice Chancellor, Diversity and Human Resources	Associate Vice Chancellor, Facilities Planning, Design & Construction
	 ✓ Accountability Report for Community Colleges (Maghroori/Torres) ✓ Board report & backup materials attached for review by the Cabinet. ■ Board report and/or backup not yet complete – review pending. ★ Approved by the Cabinet for placement on the Board agenda. ALL FINAL REPORTS DUE TO THE CHANCELLOR'S OFFICE BY 09/25/12 & 10/09/12. 		 Tentative Project Budget for Science Technology Engineering and Mathematic Center Renovation Project (Parnell/Williams) Norco Fuel Cell Project Budget (Parnell/Williams) 	 Change Order for Alumni Carriage House Restoration with LSC Construction (Williams) Amendment 6 for Norco Operations Center with Hill Partnership, Inc. (Parnell/Williams) Norco College Easement Agreement with City of Norco (Parnell/Williams) Design Agreement for RCC Student Services Building with HMC Architects (Azari/Williams)

Updated 9/11/12

RECOMMENDED 2012-13 GOVERNING BOARD AGENDA MASTER PLANNING CALENDAR

Month	Planned Agenda Item
August	Proposed Curricular Changes
September	CCFS-311Q-Quarterly Financial Status Report for the Quarter Ended June 30
	Budget – Public Hearing
October	Annual Master Grant Submission Schedule
	Emeritus Awards, Faculty
	Presentation of Annual Report by Measure C Citizens' Bond Oversight Committee
November	 Annual CCFS-311 Financial and Budget Report Annual Proposition 39 Financial and Performance Audits
December	 Organizational Meeting: Elect the President, Vice President and Secretary of the Board of
December	Trustees; Board association and committee appointments.
	 Annual Board of Trustees Meeting Calendar for January-December
	RCCD Report Card on the Strategic Plan
	Annual District Academic Calendar
	CCFS-311Q—Quarterly Financial Status Report for the Quarter Ended September 30
	RCCD Report Card on the Strategic Plan
	Annual Independent Audit Report for the Riverside Community College District
	Annual Independent Audit Report for the Riverside Community College District Foundation
	Fall Scholarship Award to Student Trustee
January	Accountability Reporting for Community Colleges
	Grants Office Annual Winter Report
	Governor's Budget Proposal
	Federal Legislative Update
	Nonresident Tuition and Capital Outlay Surcharge Fees
	Proposed Curricular Changes
February	CCFS-311Q-Quarterly Financial Status Report for the Quarter Ended December 31
	Recommendation Not to Employ (March 15 th Letters)
March	•
April	Academic Rank – Full Professors
	Authorization to Encumber Funds
	Proposed Curricular Changes
	Accountability Reporting for Community Colleges
May	CCFS-311Q-Quarterly Financial Status Report for the Quarter Ended March 31
	Summer Workweek Callagram Classification Salagraphics
	College Closure – Holiday Schedule Desclution to Descripto Classified School Employee Week
	Resolution to Recognize Classified School Employee Week Reard of Trustees Appual Self Evaluation
	 Board of Trustees Annual Self-Evaluation Chancellor's Evaluation
luno	A
June	 Administration of Oath of Office to Student Trustee Spring Scholarship Award to Student Trustee
	 Department Chairs and Stipends, Academic Year
	 Coordinator Assignments
	Extra-Curricular Assignments
	 Notices of Employment–Tenured Faculty; Contract Faculty; and Categorically Funded
	 Academic Administrator Employment Contracts
	 Tentative Budget and Notice and Public Hearing on the Budget
	 Five-Year Capital Construction Plan, Initial Project Proposals and Final Project Proposals
	Moreno Valley College Catalog
	Norco College Catalog
	Riverside City College Catalog
	Board Self Evaluation – Reporting Out
	· ·



Agenda Item (V-A)

Meeting 9/18/2012 - Regular

Agenda Item Student Report (V-A)

Subject Student Report

College/District District

Information Only

Background Narrative:

Student Trustee Noemi Jubaer will be presenting the report about recent and future student activities at Moreno Valley College, Norco College, and Riverside City College.

Prepared By: Greg Gray, Chancellor

Attachments:

091812_Student Report

Moreno Valley College Report

- Moreno Valley College hosted our first Athena Student Leadership Program on Friday, August 24, it was a success. Fifty + applied and twenty were accepted.
- The College kicked off the Fall semester with our annual "Welcome and Information Booths" held Monday, August 27 and Tuesday, August 28 from 7am-2pm and 4pm-6pm. During the information booth's Student Government members passed out our events calendar for the year, provided directions, and shared information on textbook prices from the Bookstore. Also, we had our first Executive Cabinet meeting and our first Senate meeting of the semester.
- Moreno Valley College is hosting an event in remembrance of 9/11 to honor the fallen victims and their families. We will have a brief program during the college hour to include a member from the Moreno Valley Fire Department and will ask all to pause for 1-minute in silence. Faculty members have been asked to participate by asking for a minute of silence prior to classroom instructions.
- On Tuesday, September 18th, Moreno Valley College will be having a "College Welcome and B-B-Q" for the new incoming first time and Transfer students. Student Services along with Academic Departments and Programs will be available to provide general information to students about services offered from 11 am 2 pm. Dr. Sandra Mayo, our College President will "welcome" the students and those in attendance.
- Wednesday, September 19th through Thursday, September20th, Student Government will host "Club Rush". This event serves as a "recruiting process" for clubs and it allows clubs the opportunity to inform students about their club and the opportunities available.
- ASMVC, Multi Cultural Advisory Council is hosting a Hispanic Heritage Celebration on Tuesday, September 25, during the College hour, 12:50-1:50. There will be a speaker, entertainment and traditional "food" served.

Submitted by

Charmaine Williams

ASMVC Student Body President





The Associated Students of Norco College carried out a campus-wide outreach called Club Rush starting September 11, 2012. This event is intended to help promote student life and get students involved on campus. We had a total of eleven clubs / organizations participate in this event. During college hour on Tuesday and Thursday the ASNC Organization committee took part in providing games for all students to participate in such as a water balloon toss and a relay race.

The Associated Students also participated in an event called "Remembering the Fallen, A Tribute to September 11". For this event the Associated Students played a movie called *National Geographic's Inside 9/11* in the Corral and placed flags all over campus to honor those who we lost. We will also be having a moment of silence that takes place at ASNC also has plans to celebrate Constitution Day by passing out mini constitutions to students.

In regards to shared governance, the Associated Students of Norco College have taken an active role and have been highly involved. At this time we are planning different events to educate our students on Prop 30, Prop 32 and Prop 38. At this time however, Norco Colleges ASNC has not taken a stance on these issues.

In terms of community outreach the ASNC Relations committee has taken great strives to reach out to our fellow students through our Facebook page and keep them a breath of all activities and concerns within our local college along with informative information pertaining to everyday student life.

Norco College is also in the process of preparing for our annual Harvest Festival which is aimed to all students in the Corona Norco Unified School District. This great event will be held on October 26, 2012 starting at 6 p.m. and ending at 9 p.m.



September 2012 Board of Trustees Student Monthly Report

We at Riverside City College have had a great start to our new school year. Our student government was busy this summer planning for all of the events and activities for the school year as well as implementing new programs that will increase student engagement as well as address student well being.

The following are highlights leading up to the September Board of Trustees Meeting:

- We held a two-day student leadership retreat on campus with approximately 30 members of our student government. The two-day retreat consisted of leadership workshops, parliamentary procedures training by a certified Parliamentarian, introduction to executive administration members, yearly planning and many team-building exercises facilitated by several faculty and administrative members. We are now almost at 50 student government leaders.
- Riverside City College hosted it's first "RCC Welcome Day" in which we had the Mayor of Riverside speak to over 500 new students in attendance. We provided different workshops for students to become familiar with all of our student services departments, campus tours, and had several of our clubs and organizations available to our students to answer questions. The event was a huge success and we are looking to produce this event yearly.
- ASRCC hosted a "Welcome Back BBQ" with a free lunch to over 500 students the first week of school and handed out our new ASRCC Activities Calendar/ Student Resource Book.
- Approximately 20 students have started the first "Athena Student Leadership Academy" and is being received well.
- ASRCC has teamed up with a non-partisan voter registration group to bring awareness to our students about propositions that will impact community colleges statewide. We are proud to publicly announce that we are in support of Proposition 30 and we are having two open forum sessions before the elections with speakers and community members.
- ASRCC is hosted a "Day of Remembrance" for 9/11 victims by displaying American flags throughout our campus, having a moment of silence, a solo trumpet performance, and several speakers.
- ASRCC is proud to announce new programs being implemented this month: Fitness Fridays (a way
 for students to implement a weekly fitness program into their routine), Peer to Peer support
 group in which students are provided a safe zone to speak to encourage healthy dialogue around
 personal problems and how to cope as a student, Intramural sports to engage students and have
 fun on campus as well as creating a Student Resource Center to provide students that are in need
 of food and clothing as well as provide them outside resources for housing and financial
 assistance.
- At the end of September we are hosting a "Cultural Awareness Week" to bring awareness to the many cultures that are represented at RCC.



Agenda Item (VI-A-1)

Meeting 9/18/2012 - Regular

Agenda Item Consent Agenda Action (VI-A-1)

Subject Academic Personnel

College/District District

Funding

Recommended

Action

It is recommended that the Board of Trustees approve/ratify the academic personnel actions

Background Narrative:

Riverside Community College District, pursuant to Board Policies, routinely makes academic personnel appointments and takes actions. The attached list of academic personnel actions are for the Board's approval/ratification.

Prepared By: Melissa Kane, Vice Chancellor, Diversity and Human Resources

Attachments:

20120918 Academic Personnel

RIVERSIDE COMMUNITY COLLEGE DISTRICT DIVERSITY AND HUMAN RESOURCES

Subject: Academic Personnel Date: September 18, 2012

1. Appointments

Board Policy 2200 authorizes the Chancellor (or designee) to make an offer of employment to a prospective employee, subject to final approval by the Board of Trustees.

The Chancellor recommends approval/ratification for the following appointment(s) and authorizes the Vice Chancellor, Diversity and Human Resources to sign the employment contracts:

a. Management Contract

		Term of	Salary
Name	Position	Employment	Placement
RIVERSIDE CITY CO	OLLEGE		
Avila, Patricia	Interim Dean of Instruction,	09/10/12-	Z -3
	Career & Technical Education	06/30/13	
MORENO VALLEY	COLLEGE		
Anderson, Dennis	Interim Dean of Instruction	09/04/12 -	Z-1
		12/31/12	

- b. Contract Faculty (None)
- c. Long-Term, Temporary Faculty (None)

2. Categorically Funded Academic Administrator Employment Contract Extension

The Governing Board of Riverside Community College District, consistent with the provisions of Education Code Section 87470, employs academic administrators, in programs and projects to perform services conducted under contract with public or private agencies, or other categorically funded projects of indeterminate duration. Employment may be for periods that are less than a full college year, and may be terminated at the expiration of the contract or specially funded project without regard to other requirements of the Education Code respecting the termination of contract or regular employees.

It is recommended that the Board of Trustees approve the employment contract extension for the following categorically funded academic administrator and authorize the Vice Chancellor, Diversity and Human Resources to sign the contract.

		Term of	Salary
<u>Name</u>	<u>Position</u>	Employment	<u>Placement</u>
LaPorte, Jeanette	Project Director, FIPSE	10/01/2012-	T-3
	Grant (50% FTE)	03/31/2013	

Subject: Academic Personnel Date: September 18, 2012

3. Request for Unpaid Leave of Absence

Richard Ries, Associate Professor of Mathematics, has requested an unpaid leave of absence for the 2012-13 academic year. This request has the support of the department, the Dean, and the Vice President of Academic Affairs.

It is recommended the Board of Trustees approve an unpaid leave of absence for the 2012-13 academic year for Richard Ries, Associate Professor of Mathematics.

4. Salary Placement Adjustment

At their meeting of June 19, 2012, the Board of Trustees approved the appointment of the following faculty member. The employee has provided appropriate verification of experience and/or coursework completed that will affect their salary placement.

It is recommended the Board of Trustees approve the adjustment of salary placement for the faculty member listed below, effective August 21, 2012.

<u>Name</u>	From Column/Step	To Column/Step
Moon, Deborah	F-6	G-6
Assistant Professor, Dental Hy	giene	

5. Reorganization of Positions Due to Significant Job Content Changes

In 2010, a reorganization was implemented that moved positions to the colleges and redefined administrative assignments. Since that time, Riverside Community College District has experienced organizational pressures as a result of two golden handshakes, a broad hiring freeze and, most recently, layoffs. All of these factors originated with state funding reductions and a structural budget deficit. Organizational shifts at the college and district levels over the past several months to improve efficiency for the colleges resulted in four academic management positions being redefined.

It is recommended the Board of Trustees approve the reorganization of the following positions, effective September 1, 2012.

<u>Name</u>	Current Salary	Proposed Salary
Uesugi, Koji		
Dean, Special Funded Programs	Grade 18, Step 1	Grade W, Step 4
Fleming, Kevin		
Dean, Instruction, CTE Programs & Grants	Grade V, Step 4	Grade Z, Step 4
Fradkin, Bernard		
Dean, Instruction	Grade 19, Step 4	Grade Z, Step 5
Whitaker, Debbie		
Associate Dean, Academic Support	No Change	

Subject: Academic Personnel Date: September 18, 2012

6. Separation(s)

Board Policy 7350 authorizes the Chancellor to officially accept the resignation of an employee and the Chancellor has accepted the following resignation(s).

It is recommended the Board of Trustees approve the resignation of the individual(s) listed below:

Last Day of

Name Title Employment Reason
Tovares, Charles Interim Dean, Instruction 08/31/12 Personal

Associate Professor, Geography



Agenda Item (VI-A-2)

Meeting 9/18/2012 - Regular

Agenda Item Consent Agenda Action (VI-A-2)

Subject Classified Personnel

College/District District

Funding

Recommended It is recommended that the Board of Trustees approve/ratify the classified personnel actions

Action

Background Narrative:

Riverside Community College District, pursuant to Board Policies, routinely makes classified personnel appointments and takes actions. The attached list of classified personnel actions are for the Board's approval/ratification.

Prepared By: Melissa Kane, Vice Chancellor, Diversity and Human Resources

Attachments:

091812 Classified Personnel

RIVERSIDE COMMUNITY COLLEGE DISTRICT DIVERSITY AND HUMAN RESOURCES

Subject: Classified Personnel Date: September 18, 2012

1. Appointments

Board Policy 2200 authorizes the Chancellor (or designee) to make an offer of employment to a prospective employee, subject to final approval by the Board of Trustees. The Chancellor recommends the Board of Trustees approve/ratify the following appointments:

a. Management/Supervisory

a.	Management/Superv	visory			
			Effective		
	<u>Name</u>	<u>Position</u>	<u>Date</u>	<u>Salary</u>	<u>Action</u>
	NORCO COLLEGE	3			
	Stowers, Deon	Custodial Manager	09/24/12	N-1	Appointment
b.	•	visory – Categorically Funded			
	(None)				
	C1 'C' 1/C C' 1	1			
c.	Classified/Confiden	tial	F-00		
			Effective		
	<u>Name</u>	<u>Position</u>	<u>Date</u>	<u>Salary</u>	<u>Action</u>
	NORCO COLLEGE	3			
	Martinez, Leticia	Student Financial Services Analyst	09/24/12	M-2	Appointment
d.	Classified/Confiden	tial – Categorically Funded			
			Effective		
	<u>Name</u>	<u>Position</u>	<u>Date</u>	<u>Salary</u>	<u>Action</u>
	NORCO COLLEGE				
	Castro, Claudia	MESA Program Coordinator	09/19/12	M-LS1	Appointment
	Neal, Udawna	Asst. to the Director, Upward Bound	09/19/12	K-4	Rehire

2. Request for Temporary Increase in Workload

It is recommended the Board of Trustees approve/ratify the temporary increase in workload for the following positions. This request has the approval of the Riverside City College and Moreno Valley College Presidents, respectively.

(Part-Time 47.5%)

Name	<u>Title</u>	From/To Workload	Effective Dates
Cowgill, Barbara	Job Placement Tech	70% to 100%	09/19/12-05/31/13
Jarrett, Adrienne	Cashier/Clerk	47.5% to 75%	08/22/12-09/30/12
Moon-Stone, Rebecca	Supplemental	52.5% to 65%	09/19/12-06/30/13
	Instructional Coordina	ntor	
Tapia, Sandra	Clerk Typist	50% to 100%	10/01/12-06/30/13

Subject: Classified Personnel Date: September 18, 2012

3. Request for Correction to Salary Grade and Step

It is recommended the Board of Trustees approve/ratify the salary grade and step for the following transfer. The correction is due to a longevity step increase. The appointment was approved on the August 21, 2012 board report.

Name Title Grade/Step Effective Date
Ramirez, Gregory EOPS Specialist K-LS1 07/01/12

(Moreno Valley College)

4. Request for Military Reserve Duty Leave

Section 395.01 of the Military and Veteran's Code and Section 87832 of the Education Code authorizes the President, or designee, to approve a leave for military reserve duty with full salary for the first 30 days of such military leave;

It is recommended the Board of Trustees ratify a request for military reserve duty for Anthony Puzzuto, Warehouse Supervisor, for the month of July 31, August 1, 2, 3, 2012 (a total 4 days). Mr. Puzzuto meets the college service requirements.

5. Request for Correction to Reduction Effective Date

It is recommended the Board of Trustees approve/ratify the effective date at the end of the work day on September 30, 2012. The reduction was approved at the August 21, 2012 Board meeting.

Reduction in Funding – Effective 10/1/12

Muniz, Anthony Assistant to the Director, Upward Bound (100% to 75%)

Placement on 39-Month Reemployment List – Effective 10/1/12

Muniz, Anthony Assistant to the Director, Upward Bound – 100%

6. Separation(s)

In is recommended the Board of Trustees approve the termination of employment for the individual listed below:

Employee Number Effective Date 230657 09/19/2012



Agenda Item (VI-A-3)

Meeting 9/18/2012 - Regular

Agenda Item Consent Agenda Action (VI-A-3)

Subject Other Personnel

College/District District

Funding n/a

Recommended

Action

It is recommend that the Board of Trustees approve/ratify the other personnel actions

Background Narrative:

Riverside Community College District Board of Trustees, pursuant to Board policies and education code requirements, routinely makes other personnel appointments such as hiring of non-classified substitute, short-term, professional expert, and student employees. The attached list of other personnel actions are for the Board's approval/ratification.

Prepared By: Melissa Kane, Vice Chancellor, Diversity and Human Resources

Attachments:

20120918_Other Personnel 20120918_Other Personnel_Backup

RIVERSIDE COMMUNITY COLLEGE DISTRICT DIVERSITY AND HUMAN RESOURCES

Subject: Other Personnel Date: September 18, 2012

1. Substitute Assignments

Pursuant to Ed Code 88003, substitute assignments are made to allow the District time to recruit vacant positions or provide absence coverage. It is recommended that the Board of Trustees approve/confirm the substitute assignments as indicated on the attached list.

2. Short-term Positions

Pursuant to Ed Code 88003, a short-term employee is any person employed to perform a service for the District, upon the completion of which, the service required or similar services will not be extended or needed on a continuing basis. It is recommended that the Board of Trustees approve/confirm the short-term positions as indicated on the attached list.

3. Full-Time Students Employed Part-Time and Part-Time Students Employed Part-Time on Work Study

Pursuant to Ed Code 88003, full-time students employed part-time and part-time students employed part-time on work study are hired on an hourly, as needed basis. It is recommended that the Board of Trustees approve/confirm the student worker positions as indicated on the attached list.

SUBSTITUTE ASSIGNMENTS

<u>NAME</u> DISTRICT	<u>POSITION</u>	<u>DEPARTMENT</u>	<u>DATE</u>	<u>RATE</u>
Tewahaftewa, Antoinette	Administrative Assistant III	DHR - DEC	08/22/12-06/30/13	\$27.95
Wills, Heidi	Executive Administrative Assistant	Administration and Finance	08/31/12-09/30/12	\$33.65

MORENO VALLEY COLLEGE

(None)

NORCO COLLEGE

(None)

RIVERSIDE CITY COLLEGE

Austin, Richard	Sr. Tool Room Attendant	Applied Technology 07/01/12-06/30/13	\$18.51
Malloy, Eric	Sr. Tool Room Attendant	Applied Technology 07/01/12-06/30/13	\$18.51

SHORT-TERM POSITIONS

<u>NAME</u>	<u>POSITION</u>	<u>DEPARTMENT</u>	DATE	<u>RATE</u>
DISTRICT				
Greenhouse, Max	Copy Editor	Educational Services	09/19/12-01/31/13	\$17.00
Miller Harn, Teresa	Interpreter Apprentice	DSP&S	09/19/12-06/30/13	\$11.00
Molina, Victoria	Interpreter I	DSP&S	09/19/12-06/30/13	\$18.00
Romero, Kimberly	Interpreter I	DSP&S	09/19/12-06/30/13	\$18.00
Ward, Stephanie	Interpreter Apprentice	DSP&S	07/01/12-06/30/13	\$11.00
MORENO VALLEY CO	DLLEGE			
		Grants & College Support		
Andrikanich, Jillian	SI Leader	Progams (GCSP)	09/21/12-06/30/13	\$12.00
Belmonte, Manuel	SI Leader	GCSP	09/21/12-06/30/13	\$12.00
Flores, Paula	SI Leader	GCSP	09/21/12-06/30/13	\$12.00
Koser, Parker	SI Leader	GCSP	09/21/12-06/30/13	\$12.00
Lopez, Briana	SI Leader	GCSP	09/21/12-06/30/13	\$12.00
Macias, Jr., Angel	SI Leader	GCSP	09/21/12-06/30/13	\$12.00
Miyagishima, Leah	SI Leader	GCSP	09/21/12-06/30/13	\$12.00
Rodriguez, Cynthia	SI Leader	GCSP	09/21/12-06/30/13	\$12.00
Smith, William	SI Leader	GCSP	09/21/12-06/30/13	\$12.00
Vogelsang, Lauren	SI Leader	GCSP	09/21/12-06/30/13	\$12.00
Wood, Rozalyn	SI Leader	GCSP	09/21/12-06/30/13	\$12.00
NORCO COLLEGE				
Contreras, Miguel	Grant Facilitator	TRIO	09/19/12-06/30/13	\$40.00
Escudero, Wellington	Tutor IV	TRIO	09/19/12-06/30/13	\$10.00
Kaan, Brandon	Grant Facilitator	TRIO	09/19/12-06/30/13	\$40.00
Leavey, Erin	Grant Facilitator	TRIO	09/19/12-06/30/13	\$40.00
Ramirez, Anabel	Tutor IV	TRIO	09/19/12-06/30/13	\$10.00
Roman, Perla	Tutor IV	TRIO	09/19/12-06/30/13	\$10.00
Rubio-Gonzalez, Lissette	UB College Mentor	TRIO	09/19/12-06/30/13	\$12.00
Smith, Anne	Grant Facilitator	TRIO	09/19/12-06/30/13	\$40.00
Smith, Della	Lab Aide II	Business/Engineering/IT	09/19/12-06/30/12	\$10.00
RIVERSIDE CITY COL	LEGE			
Cerny, Vicki	SI Leader	Academic Support	09/19/12-06/30/12	\$12.00
Heredia, Christina	Office Assistant II	CTA/Faculty Association	09/19/12-06/28/13	\$10.50
James, Tenisha	Special Project Employee	Student Services	05/01/12-07/18/12	0.00*
Kaneaster, Jennifer	SI Leader	Academic Support	09/19/12-06/30/13	\$12.00
Levin, Phillip	SI Leader	Academic Support	09/19/12-06/30/13	\$12.00
Mitchell, Brandon	SI Leader	Academic Support	09/19/12-06/30/13	\$12.00
Naime, Karina	SI Leader	Academic Support	09/19/12-06/30/13	\$12.00
Ng-Roberts, Yuk Ching	SI Leader	Academic Support	09/24/12-06/30/13	\$12.00
Noriega, Jaime	SI Leader	Academic Support	09/19/12-06/30/13	\$12.00

^{*}The amount paid for a Special Projects Employee is listed in the Administrative Actions Library under Classified Short-Term and Non-Academic Special Assignments

FULL-TIME STUDENTS EMPLOYED PART-TIME AND PART-TIME STUDENTS EMPLOYED PART-TIME ON WORK STUDY

DISTRICT FUNDS

<u>NAME</u>	<u>POSITION</u>	<u>DEPARTMENT</u>	<u>DATE</u>	RATE
MORENO VALLEY COLLEGE				
Clark, Constance	Student Aide I	Writing and Reading Ctr	07/02/12	\$ 8.00
Hussein, Raja	Student Aide I	Tutorial Services	07/26/12	\$ 8.75
, 3				
NORCO COLLEGE				
Alamilla, Jose	Student Aide V	Title V	08/14/12	\$12.00
Barreto, Marta	Student Aide II	Business/Engineering/IT	07/01/12	\$10.00
Barron, Karla	Student Aide I	EOPS	07/01/12	\$ 8.00
Bejarano, Daniel	Student Aide I	Library	07/02/12	\$ 8.00
Bourquet, Arlena	Student Aide I	Food Services	07/01/12	\$ 8.00
Brode, Crystal	Student Aide II	Tutorial Services	07/01/12	\$ 9.50
Capellan, Emely	Student Aide I	Food Services	07/01/12	\$ 8.00
Chu, Peter	Student Aide II	Tutorial Services	07/01/12	\$10.00
		Trio-Student Services		
Esquivel, Erika	Student Aide I	Program	07/16/12	\$ 9.00
Figueroa, Doug	Student Aide I	DSPS (20%)	07/01/12	\$ 8.50
Grajeda, Daniel	Student Aide I	EOPS	07/01/12	\$ 8.50
Hickey, Laurie	Student Aide II	Health Services	08/14/12	\$ 9.00
Hurtado, Mark	Student Aide I	Food Services	07/01/12	\$ 8.00
Irving, Bryen	Student Aide II	Tutorial Services	07/11/12	\$ 9.25
Johnson, Tabitha	Student Aide II	Calworks/Outreach	08/15/12	\$ 9.00
Kavia, Shital	Student Aide I	Tutorial Services	07/01/12	\$ 9.00
Kelly, Casey	Student Aide III	Title V	08/30/12	\$10.00
Koertz, Art	Student Aide III	Business/Engineering/IT	08/20/12	\$10.00
Lang, Anthony	Student Aide II	Business/Engineering/IT	07/01/12	\$10.00
Laule, Dillon	Student Aide III	Title V	08/30/12	\$10.00
Long, Dominique	Student Aide I	Food Services	07/01/12	\$ 8.00
Mainez, Miranda	Student Aide II	Tutorial Services	08/14/12	\$ 9.00
McFadden, Brian	Student Aide III	DSPS (20%)	07/01/12	\$11.00
McPherson, Devorah	Student Aide I	Calworks/Outreach	08/30/12	\$ 8.00
Miller, Austin	Student Aide III	Business/Engineering/IT	08/23/12	\$10.00
Navarro, Ernesto	Student Aide III	Tutorial Services	08/14/12	\$10.00
Newell, Adam	Student Aide II	Business/Engineering/IT	07/01/12	\$10.00
Newell, Christin	Student Aide IV	Tri Tech-OED	07/11/12	\$11.00
Nguyen, Johnny	Student Aide I	Food Services	07/01/12	\$ 8.00
Pacheco, Kevin	Student Aide II	Tutorial Services	07/01/12	\$ 9.25
Padretti, Taylor	Student Aide II	Tutorial Services	08/30/12	
Perez, Ariana	Student Aide I	EOPS	07/01/12	\$ 8.25

<u>NAME</u>	<u>POSITION</u>	<u>DEPARTMENT</u>	<u>DATE</u>	RATE
NORCO COLLEGE (continued)				
Ponce, Isaias	Student Aide I	Food Services	07/01/12	\$ 8.00
Ramirez, Anthony	Student Aide III	Title V	08/30/12	\$10.00
Rojas, Cristina	Student Aide III	Title V	08/30/12	\$10.50
Rubio, Erika	Student Aide II	Calworks/Outreach	07/01/12	\$10.00
Shultz, Clinton	Student Aide I	Food Services	07/01/12	\$ 8.00
Snipes, Jeremiah	Student Aide I	Food Services	07/19/12	\$ 8.00
Snyder, Jared	Student Aide III	Title V	08/30/12	\$10.00
Susic, Amela	Student Aide III	Business/Engineering/IT	08/23/12	\$10.00
Tomey, Trevor	Student Aide III	Title V	08/30/12	\$10.50
Trowbridge, Kenneth	Student Aide III	Title V	08/30/12	\$10.50
Truitt, Jonathan	Student Aide II	Tutorial Services	08/29/12	\$ 9.00
Truitt, Jonathan	Student Aide III	Title V	08/30/12	\$10.00
Truitt, Thomas	Student Aide II	Tutorial Services	08/29/12	\$ 9.00
Tu, Calvin	Student Aide II	Tutorial Services	07/01/12	\$10.25
Yee, Trevor	Student Aide III	Tutorial Services	07/11/12	\$10.25
Younathan, Rebecca	Student Aide II	Tutorial Services	07/01/12	\$10.00
RIVERSIDE CITY COLLEGE				
Abernathy, Dajy	Student Aide V	Academic Support	08/21/12	\$12.00
Angel, Katherine	Student Aide I	Food Services	08/24/12	\$ 8.00
Arquieta, Ashleigh	Student Aide I	Food Services	08/24/12	\$ 8.00
Bagsit, Miguel	Student Aide I	Performing Arts / Theatre	08/24/12	\$ 8.00
Batemon, Peter	Student Aide I	IMC	08/20/12	\$ 8.00
Bonelli, Marissa	Student Aide I	Food Services	08/24/12	\$ 8.00
Brown, Wyvonia	Student Aide I	Library	08/24/12	\$ 8.00
		Business Admin/Info Sys		
Bussey, Laura	Student Aide I	Tech	08/24/12	\$ 8.00
Caldwell, Amanda	Student Aide III	Writing and Reading Ctr	08/27/12	\$10.00
Castellano, Miguel	Student Aide I	Performing Arts / Theatre	08/24/12	\$ 8.00
Collins, Robert	Student Aide IV	Mathematics	08/24/12	\$12.00
Domingos, Dennis	Student Aide IV	Mathematics	08/24/12	\$12.00
English, Alex	Student Aide III	Writing and Reading Ctr	08/24/12	\$10.00
Galindo, Kayla	Student Aide I	IMC	08/24/12	\$ 8.00
Garcia, Alexis	Student Aide I	Facilities	07/02/12	\$ 8.00
Gomez, Cassandra	Student Aide IV	Mathematics	08/24/12	\$12.00
Gonering, Brennan	Student Aide I	Writing and Reading Ctr	08/24/12	\$ 8.00
Holman, Laura	Student Aide I	Food Services	08/24/12	\$ 8.00
Hurtado, Ambar	Student Aide III	Writing and Reading Ctr	08/24/12	\$10.00
Jaramillo, Diana	Student Aide V	Mathematics	08/20/12	\$12.00
Johnson-Hunter, Michael	Student Aide I	Library	08/20/12	\$ 8.00
Joneson, Mark	Student Aide I	Writing and Reading Ctr	08/24/12	\$ 8.00

FULL-TIME STUDENTS EMPLOYED PART-TIME AND PART-TIME STUDENTS EMPLOYED PART-TIME ON WORK STUDY

Backup Other Personnel September 18, 2012 Page 3 of 6

NAME	<u>POSITION</u>	<u>DEPARTMENT</u>	<u>DATE</u>	RATE		
RIVERSIDE CITY COLLEGE (continued)						
Kamoto, Leslie	Student Aide I	Food Services	08/24/12	\$ 8.00		
Kivlen, Lauren	Student Aide II	Mathematics	08/24/12	\$ 9.00		
Kokkos, Dimitris	Student Aide I	International Student Ctr	07/02/12	\$ 8.00		
		Business Admin/Info Sys				
Leduc, James	Student Aide I	Tech	08/24/12	\$ 8.00		
Lozano, Laura	Student Aide I	Counseling	08/24/12	\$ 8.00		
MaCleod, Synnova	Student Aide I	Performing Arts / Theatre	08/24/12	\$ 8.00		
McGee, Kekaikuihala	Student Aide I	Kinesiology / Pool	08/24/12	\$ 8.00		
Mckennan, Jeffrey	Student Aide I	Facilities	07/02/12	\$ 8.00		
Meigs Jr., Reginald	Student Aide I	Writing and Reading Ctr	08/24/12	\$ 8.00		
Mendoza, Daisy	Student Aide I	Counseling	08/24/12	\$ 8.00		
Merwin, Julisa	Student Aide I	IMC	08/24/12	\$ 8.00		
Mohebbi, Morvarid	Student Aide I	IMC	08/24/12	\$ 8.00		
Morales, Luis	StudentAide IV	Mathematics	08/24/12	\$12.00		
Munoz, Beverly	Student Aide I	Food Services	08/24/12	\$ 8.00		
Nguyen, Hai	Student Aide II	Facilities	08/16/12	\$ 9.00		
Nunez, Alejandra	Student Aide I	Food Services	08/24/12	\$ 8.00		
Nunez, Christopher	Student Aide II	Applied Tech/Film & TV	08/20/12	\$10.00		
Ochoa, Autumn	Student Aide I	IMC	08/24/12	\$ 8.00		
Pronovost, Geoffrey	Student Aide IV	Mathematics	08/24/12	\$12.00		
Putra, Alfeno	Student Aide I	International Student Ctr	08/24/12	\$ 8.00		
Ramirez, Cindy	Student Aide I	Library	08/24/12	\$ 8.00		
Rivera, Gabriela	Student Aide I	Early Childhood Studies	08/20/12	\$ 8.25		
Rogers, Brandon	Student Aide IV	Mathematics	08/24/12	\$12.00		
Shephard Jr., Andre	Student Aide I	Writing and Reading Ctr	08/24/12	\$ 8.00		
Simril, Monica	Student Aide I	Food Services	08/24/12	\$ 8.00		
Soliz, Nicole	Student Aide I	IMC	08/24/12	\$ 8.00		
Tanenabaum, Joshua	Student Aide I	IMC	08/20/12	\$ 8.00		
Vito Jr., Ronald	Student Aide I	Outreach	08/24/12	\$ 8.00		
CATEGORICAL FUNDS						
NAME	<u>POSITION</u>	<u>DEPARTMENT</u>	<u>DATE</u>	RATE		
COMMINITY CEDITICE DDOOD	M					
Community Service Program		Forly Childhood MVC	07/03/12	¢ 0.00		
Chandler-Coleman, Keena	Student Aide I Student Aide II	Early Childhood - MVC	07/03/12	\$ 9.00		
Cruz, Hezron		Early Childhood - MVC		\$ 9.00		
Esqueda, Mayra	Student Aide II	Early Childhood - MVC	07/03/12	\$ 9.25		
Freeman, Monisha	Student Aide I	Early Childhood - MVC	07/03/12	\$ 9.00		
Johnson, William	Student Aide I	Early Childhood - MVC	07/03/12	\$ 9.00		

Backup Other Personnel September 18, 2012 Page 4 of 6

NAME	<u>POSITION</u>	<u>DEPARTMENT</u> <u>DATE</u>		RATE
COMMUNITY SERVICE PROGRA	AM (continued)			
	,	UCR Museum of		
Lunetto, Ashli	Student Aide II	Photography - RCC	08/28/12	\$ 9.00
McCrary, Jing	Student Aide II	Early Childhood - MVC	08/21/12	\$ 9.00
MORENO VALLEY COLLEGE				
Alford, Nicole	Student Aide I	Food Services	07/02/12	\$ 8.00
Dean, Sunselurae	Student Aide I	Library	07/09/12	\$ 8.00
Elias, Karla	Student Aide I	Food Services	07/02/12	\$ 8.00
Godoy, Karla	Student Aide I	Food Services	07/02/12	\$ 8.00
Hicks, Tamika	Student Aide I	Food Services	07/02/12	\$ 8.00
Johnson, Deja	Student Aide I	Library	07/02/12	\$ 8.00
Larigue, Reishiaena	Student Aide I	Financial Aid	07/02/12	\$ 9.00
Lopez, Joe	Student Aide II	Facilities	07/18/12	\$11.00
Pena, Michelle	Student Aide II	Facilities	08/01/12	\$11.00
Roman Salgado, Jesus	Student Aide I	Assessment Center	07/09/12	\$ 8.50
Singletary, Ashley	Student Aide I	Assessment Center	07/09/12	\$ 8.50
		110000000000000000000000000000000000000	07705712	Ψ 0.00
NORCO COLLEGE				
		Student Financial		
Arias, Alejandro	Student Aide I	Services	08/27/12	\$ 8.00
Castillo, Misael	Student Aide II	Tutorial Services	08/14/12	\$ 9.00
			0=100110	
Coles, Kirra	Student Aide I	Learning Resource Center		\$ 8.00
Contreras, Jacqueline	Student Aide II	Art Gallery-Norco	08/27/12	\$ 9.00
Crawford, James	Student Aide II	Art Gallery-Norco	08/28/12	\$ 9.00
Del Real, Marc	Student Aide II	Student Activities	08/15/12	\$ 9.00
Elick. Connie	Student Aide III	Tutorial Services	08/27/12	\$10.25
Gandhi, Dipixaben	Student Aide II	Library	08/22/12	\$ 9.00
		Procurement Assistance		+
Ghee, Patricia	Student Aide I	Center	08/27/12	\$ 8.00
Godinez-Davila, Mayra	Student Aide II	Art Gallery-Norco	08/28/12	\$ 9.00
Gopez, Chris	Student Aide I	Student Activities	08/23/12	\$ 8.00
Grajeda, Daniel	Student Aide I	EOPS	08/16/12	\$ 8.50
		Student Financial		
Hernandez, Ishmael	Student Aide I	Services	09/04/12	\$ 8.00
Herrera, Reienna	Student Aide II	Student Activities	08/16/12	\$ 9.00
Hinojosa, Michelle	Student Aide III	Tutorial Services	08/22/12	\$10.25
Hurtado, Mark	Student Aide I	Food Services	08/15/12	\$ 8.00
Jalanbo, Hanna	Student Aide I	Library	09/04/12	\$ 8.00
Joachin, Alain	Student Aide II	Library	08/22/12	\$ 9.00

NAME	<u>POSITION</u>	<u>DEPARTMENT</u>	<u>DATE</u>	RATE
NORCO COLLEGE (continued)				
Lemus, Divina	Student Aide I	Transfer Center Student Financial	09/04/12	\$ 8.25
Lewis, Thomasine	Student Aide I	Services	08/22/12	\$ 8.00
Long, Dominique	Student Aide I	Food Services	08/15/12	\$ 8.00
McLean, Ebony	Student Aide I	Transfer Center	08/21/12	\$ 8.00
Mestas, Michelle	Student Aide I	Veteran Services	08/14/12	\$ 8.00
Mukhtar, Marium	Student Aide I	Learning Resource Center	07/27/12	\$ 8.00
Munguia, Elizabeth	Student Aide I	Library	08/22/12	\$ 8.00
Newell, Christin	Student Aide III	RCCD Community Ed.	08/27/12	\$10.00
Nguyen, Richard	Student Aide II	Library	09/04/12	\$ 9.00
Onate, Christopher	Student Aide I	Transfer Center	08/14/12	\$ 8.00
Pacheco, Kevin	Student Aide II	Tutorial Services	08/15/12	\$ 9.25
Ponce, Isaias	Student Aide I	Food Services	09/04/12	\$ 8.00
		Arts, Humanities, &		
Posner, Matthew	Student Aide III	World Lang	08/20/12	\$10.00
Ramirez, Anabel	Student Aide II	Tutorial Services	08/14/12	\$ 9.00
Rivera, Veronica	Student Aide I	Learning Resource Center	08/27/12	\$ 8.00
Rubio, Cristina	Student Aide I	Learning Resource Center	08/27/12	\$ 8.00
Ruiz, Jennifer	Student Aide II	Tutorial Services	08/21/12	\$ 9.00
Safi, Hena	Student Aide I	Library	08/27/12	\$ 8.00
Sanchez, Gissell	Student Aide I	Disability Resource Ctr	09/04/12	\$ 8.00
Shultz, Clinton	Student Aide I	Food Services	08/15/12	\$ 8.00
Solis, Kenny	Student Aide I	Library	08/23/12	\$ 8.00
Tillema, Johannies	Student Aide I	Library	08/23/12	\$ 8.00
Toscano, Barbara	Student Aide I	Veteran Services	08/23/12	\$ 8.00
Truitt, Jonathan	Student Aide II	Tutorial Services	08/21/12	\$ 9.00
Truitt, Thomas	Student Aide II	Tutorial Services	08/21/12	\$ 9.00
Winters, Michael	Student Aide I	Library	08/21/12	\$ 8.00
Yee, Trevor	Student Aide III	Tutorial Services	08/21/12	\$10.25
Younathan, Rebecca	Student Aide III	Tutorial Services	09/04/12	\$10.00
RIVERSIDE CITY COLLEGE				
		Kinesiology / Men's		
Ching, Gabriela	Student Aide II	Track	08/28/12	\$ 9.25
Coles, Suzanne	Student Aide II	Mathematics	08/24/12	\$10.00
Ferguson, Aramis	Student Aide I	Kinesiology / Football Kinesiology /	08/28/12	\$ 8.00
Franklin, Joses	Student Aide I	Men's Basketball	08/28/12	\$ 8.00

FULL-TIME STUDENTS EMPLOYED PART-TIME AND PART-TIME STUDENTS EMPLOYED PART-TIME ON WORK STUDY

Backup Other Personnel September 18, 2012 Page 6 of 6

NAME	<u>POSITION</u>	<u>DEPARTMENT</u>	<u>DATE</u>	RATE
RIVERSIDE CITY COLLEGE (con	tinued)			
		Kinesiology /		
Ireland, Bernard	Student Aide I	Men's Basketball	08/28/12	\$ 8.00
		Kinesiology /		
Lanier, Dominique	Student Aide I	Men's Basketball	08/28/12	\$ 8.00
		Workforce Preparation /		
Perez, Rosalina	Student Aide I	Student Employment	08/28/12	\$ 8.50
Philippe, Geoffrey	Student Aide I	Kinesiology / Football	08/28/12	\$ 8.00
Steward II, Michael	Student Aide I	Art Gallery	08/28/12	\$ 8.50
Volz, Eric	Student Aide V	Academic Support	08/28/12	\$12.00



Agenda Item (VI-B-1)

Meeting 9/18/2012 - Regular

Agenda Item Consent Agenda Action (VI-B-1)

Subject Purchase Order and Warrant Report - All District Resources

College/District District

Funding Various Resources

Recommended It is recommended that the Board of Trustees approve/ratify the Purchase Orders and Purchase Action

Order Additions totaling \$12,685,756 and District Warrant Claims totaling \$6,617,901.

Background Narrative:

The attached Purchase Order and Warrant Report - All District Resources is submitted to comply with Education Code Sections 81656 and 85231. The Purchase Orders and Purchase Order Additions, totaling \$12,685,756 requested by District staff and issued by the District Business Office have been reviewed to verify that budgeted funds are available in the appropriate categories of expenditure.

District Warrant Claims (numbers 197119-198417) totaling \$6,617,901 have been reviewed by the Business Office to verify that monies are available in the appropriate funds for payment of these warrants. These claims also have been reviewed, on a sample basis, by the Riverside County Office of Education through its claim audit process.

Prepared By: Jim Buysse, Vice Chancellor, Administration & Finance Majd Askar, Purchasing Manager

Attachments:

Purchase Order and Warrant Report (August) - September 18, 2012

Report of Purchases-All District Resources Purchases Over \$81,000 8/01/12 thru 8/31/12

PO#	Department	Vendor	Description	Amount
B0010632	EOPS	Barnes & Noble College Booksellers, LLC	Book Vouchers	\$ 116,278
C0003930	Facilities - Norco	Spinitar	Norco Humanities Building	189,880
C0003944	Information Services	Secure Content Solutions, Inc.	Computer Software Maint/Lic	108,402
C0003948	Risk Management	Trygstad, Schwab & Trygstad	Legal	250,000
C0003953	Facilities	LPA Inc.	Coil School for the Arts	2,131,599
C0003954	Facilities	Tilden-Coil Constructors, Inc	Coil School for the Arts	4,216,062
C0003961	Performance Riverside	OD Music, Inc.	Paymaster Services	120,000
P0034301	Information Services	CDW-G	Computer Software Maint/Lic, National IPA Award	97,749
P0034361	Information Services	Govplace	RCC Comp. Server Equip., WSCA Award	114,838
P0034362	Information Services	Govplace	MVC Comp. Server Equip., WSCA Award	84,346
P0034366	Information Services	Presidio Networked Solutions, Inc	Comp. Equip., CMAS Award	171,536
P0034465	Risk Management	Alliance of Schools for Cooperative	Liability Insurance	504,710
P0034468	Risk Management	Hub International Insurance Services Inc	Liability Insurance	276,906
P0034631	Information Services	Nexus Is, Inc	Comp. Equip., CMAS Award	237,800
Additions to	Approved/Ratify Purchase Orders of \$81,000	and Over		_
C0002927	Facilities	Dow Diversified, Inc	Nursing/Sciences Building	87,054
C0003231	Facilities, Planning, & Development	PSOMAS	ADA Transition Plan Implementation - Phase I	96,812
			Total	\$ 8,803,972
			All Purchase Orders, Contracts, and Additions for the Period 8/01/12 - 8/31/12	_
			Contracts- C3929 - C3978	\$ 593,374
			Contract Additions- C1631 - C3926	
			Purchase Orders- P34267 - P34685	2,623,790
			Purchase Order Additions- P31472 - P34162	
			Blanket Purchase Orders- B10593 - B10794	664,620
			Blanket Purchase Order Additions- B9879 - B10574	
			Total	\$ 3,881,784
			Grand Total	\$ 12,685,756



Agenda Item (VI-B-5-a)

Meeting 9/18/2012 - Regular

Agenda Item Consent Agenda Action (VI-B-5-a)

Subject Bid Award for the Moreno Valley College Heating, Ventilation and Air Conditioning (HVAC)

Retrofit (Bid No. 2012/13-09)

College/District District

Funding Measure C

Recommended

Action

It is recommended that the Board of Trustees award Bid Number 2012/13-09 – Moreno Valley College HVAC Retrofit, in the total amount of \$242,249 to Acco Engineered Systems, and authorize the Vice Chancellor, Administration and Finance to sign the associated agreement.

Background Narrative:

On August 20, 2012, the District received three (3) bids in response to an Invitation to Bid solicitation for the Moreno Valley College HVAC Retrofit project to replace HVAC units at various locations on the Moreno Valley College Campus.

Staff recommends awarding the bid to the lowest responsive and responsible bidder, Acco Engineered Systems, for the total bid amount of \$242,249. References for Acco Engineered Systems were checked by District staff and found to be satisfactory. This project will be funded from the Moreno Valley Allocated Measure C Scheduled Maintenance Funds. See the attached Bid Award.

Prepared By: Sandra Mayo, President, Moreno Valley College

Majd Askar, Purchasing Manager Dale Barajas, Director, Facilities

Attachments:

Bid Award - Moreno Valley HVAC Retrofit - September 18, 2012

Bid Award Moreno Valley College Heating, Ventilation and Air Conditioning (HVAC) Retrofit Bid No. 2012/13-09 September 18, 2012

<u>Contractor</u>	Business <u>Location</u>	Total Bid
Acco Engineered Systems	Costa Mesa	\$242,249
Dalke & Sons Construction, Inc.	Riverside	\$287,480
Air-Ex Air Conditioning, Inc.	Riverside	\$297,000



Agenda Item (VI-B-5-b)

Meeting 9/18/2012 - Regular

Agenda Item Consent Agenda Action (VI-B-5-b)

Subject Purchase Janitorial Supplies from Waxie Sanitary Supply, utilizing the Western States

Contracting Alliance (WSCA) Contract No. 102-5031-5 through July 30, 2013

College/District District

Funding Various Resources

Recommended Action

It is recommended that the Board of Trustees approve the purchase of janitorial supplies from Waxie Sanitary Supply, utilizing WSCA contract number 102-5031-5 through July 30, 2013.

Background Narrative:

On August 16, 2011, the Riverside Community College District Board of Trustees approved utilizing Western States Contracting Alliance (WSCA) Contract No. 102-5031-5 with Waxie Sanitary Supply for janitorial supplies. The contract between WSCA and Waxie included a renewal clause to extend the contract for one (1) additional year by mutual agreement of both parties. The contract was extended through July 30, 2013.

Staff recommends use of the extended WSCA contract, as needed throughout the District, with Waxie Sanitary Supply as one of the sources for providing janitorial supplies. District staff has reviewed available cooperative purchasing agreements and other formal purchasing options and found that this contract best meets the needs of the District.

Prepared By: Jim Buysse, Vice Chancellor, Administration & Finance Majd Askar, Purchasing Manager

Attachments:



Agenda Item (VI-B-5-c)

Meeting 9/18/2012 - Regular

Agenda Item Consent Agenda Action (VI-B-5-c)

Subject Purchase Information Technology Goods and Services from Nexus IS, Inc., Utilizing the

California Multiple Award Schedules (CMAS) Contract No. 3-09-70-0163AE through March 31,

2013

College/District District

Funding Various Resources

Recommended

Action

It is recommended that the Board of Trustees approve the purchase of information technology goods and services from Nexus IS, Inc., utilizing CMAS Contract No. 3-09-70-0163AE through

March 31, 2013.

Background Narrative:

On September 20, 2011, the Riverside Community College District Board of Trustees approved utilizing California Multiple Award Schedules (CMAS) Contract No. 3-09-70-0163AE with Nexus IS, Inc., to provide information technology goods and services. The Department of General Services (DGS) and Nexus IS, Inc. mutually agreed to amend the contract to extend the term through July 30, 2013.

Staff recommends use of the extended CMAS contract, as needed throughout the District, with Nexus IS, Inc. as one of the sources for providing information technology goods and services. District staff has reviewed available cooperative purchasing agreements and other formal purchasing options and found that this contract best meets the needs of the District.

Prepared By: Jim Buysse, Vice Chancellor, Administration & Finance Majd Askar, Purchasing Manager

Attachments:



Agenda Item (VI-B-6-a)

Meeting 9/18/2012 - Regular

Agenda Item Consent Agenda Action (VI-B-6-a)

Subject Contracts and Agreements Report Less than \$81,000 - All District Resources

College/District District

Funding Various Resources

Recommended

Action

It is recommended that the Board of Trustees ratify contracts totaling \$593,374.

Background Narrative:

On September 11, 2007, the Board of Trustees authorized delegating authority to the Chancellor to enter into contractual agreements and the expenditure of funds pursuant to the Public Contract Code Section 20650 threshold, currently set at \$81,000. The attached listing of contracts and agreements under \$81,000 requested by college and District staff has been reviewed and verified that budgeted funds are available in the appropriate categories of expenditure. The contracts and agreements have been executed pursuant to the Board's delegation of authority and are presented on this agenda for ratification.

Prepared By: Jim Buysse, Vice Chancellor, Administration & Finance Majd Askar, Purchasing Manager

Attachments:

Contracts and Agreements Less than \$81,000 (August) - September 18, 2012

Contracts and Agreements Report-All District Resources \$81,000 and Under 8/01/12 thru 8/31/12

PO#	Department	Vendor	Location	Description	Amount
C0003929	Legal	Koziel, Robbin G	Norco	Settlement Fee	\$ 15,000
C0003931	Production Printing	Konica Minolta Business Solutions	San Bernardino	Scanner	4,638
C0003932	Workforce Preparation	Hankins, Demontray	Walnut	Keynote Address	350
C0003933	Risk Management	Lewis, Brisbois, Bisgaard & Smith	San Bernardino	Legal	80,000
C0003934	Workforce Preparation	Johnson, Carole S	Indio	Workshops	900
C0003935	Workforce Preparation	Crain, Dan	Yucaipa	Workshops	2,600
C0003936	Production Printing	Konica Minolta Business Solutions	San Bernardino	Purchase/Cost of Goods Sold	72,000
C0003937	Campus Police	D&A Office Solutions	Baldwin Park	Repairs - Service	1,521
C0003938	Workforce Preparation	Geri Hernandez	Riverside	Professional Services	1,400
C0003939	Workforce Preparation	Harville-Washington, Gwendolyn	Alta Loma	Professional Services	1,175
C0003940	Workforce Preparation	Inman, Tracy	San Bernardino	Professional Services	800
C0003941	Community & Senior Citizen Education	Napoli, William	Alta Loma	Community Education Presenter	2,500
C0003942	Workforce Preparation	Quintana, Robert	Chino	Professional Services	950
C0003943	Workforce Preparation	Rigney, Susan Marie	Palm Desert	Professional Services	1,250
C0003945	Physical Science	Spitz, Inc.	Chadds Ford, PA	Repairs - Service	8,196
C0003946	Workforce Preparation	Tarango, Pamela	Riverside	Professional Services	350
C0003947	Diversity, Equity & Compliance	Shaw HR Consulting, Incorporated	Newbury Park	Professional Services	10,000
C0003949	Workforce Preparation	Williams, Michaela J	Moreno Valley	Professional Services	1,925
C0003950	Math, Science & Physical Ed - Moreno Valley	Fitness 19 Ca #187, LLC	Moreno Valley	Rents and Leases	20,500
C0003951	Diversity, Equity & Compliance	Curry, Anthony P	Kent, WA	Professional Services	2,250
C0003952	Diversity, Equity & Compliance	Gibson, Diana C	Venice	Professional Services	1,950
C0003955	Community & Senior Citizen Education	Freshifilms LLC	Burbank	Community Ed Presenter	3,640
C0003956	Performance Riverside	Utah Festival Opera & Musical Theatre	Logan, UT	Scenic Rentals	2,800
C0003957	Matriculation - Moreno Valley	Ayres Hotel	Moreno Valley	Meeting Expenses	1,725
C0003958	Performance Riverside	California Theatre Center	Sunnyvale	Performance Agreement	3,000
C0003959	Allied Health	Sharp Electronics Corp.	Suntee	Maintenance Agreement	1,636
C0003960	Matriculation - Moreno Valley	Harland Technology Services	Omaha, NE	Scantron Maintenance Agreement	1,730
C0003962	President - Moreno Valley College	Ayres Hotel	Moreno Valley	Leadership Academy Graduation	1,208
C0003963	Workforce Preparation	Phillips, Carol J	Riverside	Workshops	825
C0003964	Workforce Preparation	Miller, Brianna	Palm Desert	Workshops	250
C0003965	Workforce Preparation	Phillips, Linda	Murrieta	Workshops	1,400
C0003966	Community & Economic Development	Vizzuett, Jeannette	Arcata	Website Planning	1,000
C0003967	Learning Resource Center	Omnimusic	Port Washington, NY	Music License	1,500
C0003968	Dean of Instruction - Moreno Valley	Shred-It	Riverside	Shredding Services	546
C0003969	Campus Police	Siemens Industry, Inc	Cypress	Alarm Monitoring	600
C0003970	Student Services	Card Integrators	Los Alamitos	ID Card License	5,060
C0003971	Student Services	Card Integrators	Los Alamitos	CI Verify License Agreement	563
C0003972	Community & Economic Development	Kleckner, Martin S III	Oceanside	Consulting Services	20,000
C0003973	Workforce Preparation	Tucker, Wendel	Riverside	Consulting Services	30,000
C0003974	RCCD Foundation	Xerox Corporation	Pasadena	Copier Lease	2,700
C0003975	Student Services	Card Integrators	Los Alamitos	ID Card Printer Service Agreement	6,570
C0003976	Food Services - Norco	Bryan Exhaust Service Inc.	Burbank	Hood Cleaning Services	3,300

Contracts and Agreements Report-All District Resources \$81,000 and Under 8/01/12 thru 8/31/12

PO#	Department	Vendor	Location	Description	Amount
C0003977	Food Services - Moreno Valley	Bryan Exhaust Service Inc.	Burbank	Hood Cleaning Services	1,750
C0003978	Food Services	Bryan Exhaust Service Inc.	Burbank	Exhaust Cleaning Services	3,750
N/A	Auxiliary Business Services	Chancellor of the California Community Colleges	Sacramento	Admissions Collections	No Cost
N/A	Workforce Preparation	My Learning Studio Outreach	Riverside	Allows Students to Work	No Cost
N/A	Nursing	Cal State Dominguez Hills	Carson	Allows Students to Precept with Faculty	No Cost
N/A	Nursing	Nicole Rendor	Moreno Valley	Allows Students to Precept with Faculty	No Cost
N/A	Health Services	Medicat, LLC	Sandy Springs, GA	Use of Medical Records Template	No Cost
N/A	Health Services	Foundation for California Community Colleges	Sacramento	Student Mental Health Program Grant	No Cost
N/A	Customized Solutions	Advanced Flow Engineering	Corona	Customized Training	No Cost
N/A	Customized Solutions	El Camino Community College District	Torrance	Employment Training Panel	No Cost
Additions to	Approved/Ratify Contracts of \$81,000 and Under				
C0001631	Academy / Criminal Services	Riverside County	Riverside	Facilities Rental/Ben Clark	7,977
C0002421	Facilities - Norco	Orkin, Inc.	Colton	Pest Control	5,650
C0002563	Facilities - Norco	Hill Partnership, Inc	Newport Beach	Design Services Norco Operations Center Ame	8,720
C0002844	Campus Student Services - Norco	Great America Leasing Corporation	Cedar Rapids, IA	Rents and Leases	3,716
C0002976	Facilities, Planning, & Development	LPA Inc.	Irvine	Citrus Belt Savings & Loan Gallery Amend #3	17,420
C0003121	Campus Police	City of Inglewood	Inglewood	Processing Citations	28,471
C0003152	Communications Center - Moreno Valley	OCE Financial Services / Leases	Chicago, IL	Copier Maintenance & Lease	46,501
C0003224	Finance	Sallie Mae Business Office Solutions	Swansea, MA	Refund Disbursement Service	800
C0003251	Web Development	Sharp Electronics Corp.	Wayne, PA	Copier	5,409
C0003346	Facilities - Moreno Valley	All American Inspection, Inc.	Riverside	MVC Dental Education Center Project Amend	825
C0003371	President - Moreno Valley College	The RP Group	Berkeley	External Evaluation	605
C0003437	Workforce Preparation	Alvord Unified School District	Riverside	Clip Program	78,886
C0003438	Workforce Preparation	Riverside Unified School District	Riverside	Clip Program	100
C0003506	Math, Science & Physical Ed - Moreno Valley	Fitness 19 CA #187, LLC	Moreno Valley	Physical Fitness Classes	1,519
C0003541	Facilities	Orkin, Inc.	Colton	Pest Control	13,356
C0003560	Customized Solutions	Ortman, Carolyn	Riverside	Training	450
C0003606	Community & Economic Development	SJG, Inc	Yucaipa	Tech Skills and Website Develop. for Calgrip	7,500
C0003646	Community & Senior Citizen Education	Wits	Virgina Beach, VA	Professional Services	2,972
C0003679	Community & Senior Citizen Education	Christensen, Bobbie	Sacramento	Community Education Presenter	800
C0003707	Community & Economic Development	Kasle, Donald H	Dove Canyon	Consulting Services	9,223
C0003708	Community & Economic Development	Plenum Revenue Group	Laguna Niguel	Consulting Services	4,869
C0003710	Community & Economic Development	Resonnect Marketing	Carlsbad	Consulting Services	7,559
C0003711	Community & Economic Development	Vantages Business Consulting	Newport Beach	Consulting Services	9,893
C0003732	Academy / Criminal Services	Riverside County Fire Department	Perris	Fuel Use Agreement	100
C0003747	Community & Economic Development	Alvarez, Hugo	Fontana	Professional Services	700
C0003786	Human Resources	Orang Co. Fundation for Medical Care Inc.	Irvine	Amend #1 Addresses Administrative Fees	No Cost
C0003827	Campus Student Services - Norco	California State University Fullerton	Fullerton	Other Travel Expenses	647
C0003846	Community & Senior Citizen Education	Voices for All, LLC	Clifton Park, NY	Professional Services	280
C0003926	Facilities	Signature Flooring, Inc	Santa Ana	Remodel Projects	2,618
				Total _	\$ 593,374



Agenda Item (VI-B-6-b)

Meeting 9/18/2012 - Regular

Agenda Item Consent Agenda Action (VI-B-6-b)

Subject Lease Amendment for Systems Office with Western Municipal Water District

College/District District

Measure C - District Funds Funding

Recommended

It is recommended that the Board of Trustees approve the Lease Amendment with Western Action Municipal Water District, extending the term of the lease from December 31, 2013 until June

30, 2016.

Background Narrative:

With the development of the new culinary arts and district office project, it was necessary to relocate the RCCD systems offices from the downtown location into a temporary office location; while the site was cleared of the older facilities and during construction of the new project. The District entered into a lease for facilities located at 450 E. Alessandro Avenue with Western Municipal Water District (WMWD). The term of the lease at that time was for 33months until December 31, 2013.

With board action on June 19, 2012, RCCD changed the construction schedule of the culinary arts and downtown office project to coincide with the construction and development of the Coil School for the Arts; planned adjacent to and site integrated with the downtown office project. As such, the construction schedule for both projects will occur simultaneously and scheduled for completion in spring 2016. Therefore, it is necessary for RCCD to amend Section 4 of the Lease Agreement with WMWD to extend the term from 33 months terminating December 31, 2013 to 63 months (five years, three months) to terminate June 30, 2016. The lease rate remains at \$10,000/month, with all other terms of the agreement remaining as approved and executed. This amendment has been presented to and is acceptable to WMWD.

Prepared By: Chris Carlson, Chief of Staff

Attachments:

Lease Amendment with WMWD

SECOND AMENDMENT TO LEASE

THIS AMENDMENT ("Amendment") modifies the terms and provisions of that certain Lease between the undersigned Lessor and Lessee executed February 16, 2011 by Lessor and February 28, 2011 by Lessee ("Lease"). Defined terms not otherwise defined in this Amendment will have the same meaning as set forth in the Lease. The Lease is hereby modified as follows:

- 1. <u>Amendment to Term.</u> The Term of this lease shall be for a period of thirty-three (33) sixty-three (63) months commencing as of April 1, 2011 and terminating December 31, 2013 June 30, 2016.
- 2. <u>No Further Modification</u>. The Lease is modified only to the extent described in this Amendment and subject to such modification, remains in full force and effect and binding upon Lessor and Lessee.
- 3. <u>Counterparts</u>. This Amendment may be executed in counterparts and when so executed, each such counterpart will constitute an original document.

_ _ _ _

Dated:, 2012	LESSOR:
	WESTERN MUNICIPAL WATER DISTRICT, a municipal water district
	Ву:
	Its:
Dated:, 2012	LESSEE:
	RIVERSIDE COMMUNITY COLLEGE DISTRICT, a public entity
	Ву:
	Its:



Agenda Item (VI-B-6-c)

Meeting 9/18/2012 - Regular

Agenda Item Consent Agenda Action (VI-B-6-c)

Subject Amendment to Lease Agreement for Open Campus with Koll

College/District District

Funding General Fund

Recommended It is recommended that the Board of Trustees approve the Third Amendment to Lease

Action agreement for Open Campus with Koll.

Background Narrative:

The Third Amendment to Lease Renewal represents an extended lease for (36) months effective November 1, 2012 expiring October 31, 2015 at a monthly base rent of \$1,424.80 1st year; \$1,478.23 2nd year and \$1,531.66 3rd year. The first year is at a reduced rate from the previous year.

This is for the existing Facilities and Use Lease Agreement for Open Campus with Koll for office space in the Riverside Technology Business Park. The agreement will coincide with the Open Campus move targeted for June 2016.

Prepared By: Ray Maghroori, Provost/Vice Chancellor, Educational Services Sylvia Thomas, Associate Vice Chancellor, Educational Services Glen Brady, Director, Distance Education/Open Campus

Attachments:

Koll Amendment to Lease Backup.pdf

THIRD AMENDMENT TO LEASE Renewal

This THIRD AMENDMENT TO LEASE (the "Third Amendment") dated for reference purposes only as of August 15, 2012, is entered into by and between KOLL/PER RIVERSIDE LLC, a Delaware limited liability company ("Landlord"), and RIVERSIDE COMMUNITY COLLEGE DISTRICT, a California state community college district ("Tenant"), with reference to the facts set forth in the Recitals below.

RECITALS:

- A. Landlord and Tenant are parties to that certain Lease dated September 9, 2008 which was amended by the First Amendment to Lease dated September 16, 2008 and Second Amendment to Lease dated August 24, 2011 (collectively, the "Lease"), pursuant to which Tenant currently leases from Landlord the space located at 2060 Chicago Avenue (Building C), Suite 3, Riverside, California 92507 containing approximately 1,781 Rentable Square Feet as more particularly described in the Lease (the "Premises"). The Premises are a part of the development commonly known as Riverside Technology Business Park.
- B. Capitalized terms not defined in this Third Amendment have the meanings given to them in the Lease.
- C. The Term expires on October 31, 2012. Landlord and Tenant desire to extend the Term and to otherwise amend the Lease upon the terms and conditions set forth below.

AGREEMENT:

NOW THEREFORE, in consideration of the above Recitals and other good and valuable consideration, the receipt of which is hereby acknowledged, the parties agree as follows:

- 1. <u>Third Extended Term.</u> The Term is extended for thirty-six (36) months from November 1, 2012, expiring on October 31, 2015 (the "Third Extended Term"), unless sooner terminated pursuant to the terms of the Lease.
- 2. <u>Monthly Base Rent</u>. Prior to November 1, 2012, Tenant shall continue to pay Monthly Base Rent in accordance with the Lease. Notwithstanding anything to the contrary in the Lease, effective on and as of November 1, 2012, and continuing for the duration of the Third Extended Term, Tenant shall pay Monthly Base Rent to Landlord in accordance with the following schedule:

<u>Period</u>	Monthly Base Rent
11/01/12 – 10/31/13	\$1,424.80
11/01/13 – 10/31/14	\$1,478.23
11/01/14 – 10/31/15	\$1,531.66

- 3. <u>Monthly Operating Expense Charge</u>. Notwithstanding anything to the contrary in the Lease, Tenant shall not be obligated to pay a Monthly Operating Expense Charge during the Third Extended Term.
- 4. <u>Condition of Premises</u>. Landlord shall not be obligated to refurbish or improve the Premises in any manner whatsoever or to otherwise fund any improvements to the Premises in connection with the extension of the Term, and Tenant accepts the Premises in their "AS-IS" condition.
- 5. <u>HVAC Maintenance</u>. Notwithstanding any contrary provision in the Lease, including Paragraph 14, Landlord, on Tenant's behalf, and at Tenant's sole cost and expense, shall procure and maintain a service contract for preventive maintenance and regular inspection of the heating, ventilating and air conditioning ("HVAC") systems serving the Premises on a quarterly basis, including filter changes. Tenant shall pay Landlord a "Monthly HVAC Maintenance Fee" of \$10.00 per month as additional rent. In addition to the Monthly HVAC Maintenance Fee, Tenant shall reimburse Landlord upon demand for the cost of repairs to the HVAC systems which are not covered by the basic HVAC service contract.

Notwithstanding the foregoing, except in the case where the HVAC systems are replaced due to the negligence or misuse by Tenant, its employees, contractors or agents, nothing herein shall be construed to require Tenant to completely replace, or to be responsible for the cost of completely replacing, such systems and equipment, it being understood that Tenant's obligation hereunder is limited to paying the cost of replacing component parts as necessary to keep the HVAC systems in good working order. Should the HVAC equipment otherwise fail as a result of age, or normal wear and tear, Landlord shall replace the failed equipment and shall amortize the cost thereof over the useful life of the equipment. Tenant shall pay to Landlord on a monthly basis, Tenant's pro rated share of such cost based upon the length of term then remaining under the Lease.

- Renewal Options. Addendum One to the Second Amendment is deleted. Tenant shall have 4 consecutive options to extend the Third Extended Term for three 3-month periods upon the terms and conditions set forth in Addendum One attached hereto.
- Notices. Effective immediately, Landlord's address for notices under the Lease is revised to read as follows:

KOLL/PER RIVERSIDE LLC c/o The Koll Company 1600 Chicago Avenue, Suite R-1 Riverside, California 92507

Attention: Crystal Hageman, Property Manager

With a copy to:

The Koll Company 17880 Fitch Irvine, California 92614

Attn: Vice President - Western Region

- Broker. Landlord and Tenant each represent and warrant to the other that it is not aware of any brokers or finders who may claim a fee or commission in connection with the consummation of the transactions contemplated by this Third Amendment other than Lee & Associates representing Landlord. If any claims for brokers' or finders' fees in connection with the transactions contemplated by this Third Amendment arise, then Tenant agrees to indemnify, protect, hold harmless and defend Landlord (with counsel satisfactory to Landlord) from and against any such claims if they shall be based upon any statement, representation or agreement made by Tenant, and Landlord agrees to indemnify, protect, hold harmless and defend Tenant (with counsel satisfactory to Tenant) if such claims are based upon any statement, representation or agreement made by Landlord
- No Other Modifications. Except as modified in this Third Amendment, all other terms and conditions of the Lease shall remain unchanged and in full force and effect. To the extent of a conflict between the terms of the Lease and the terms of this Third Amendment, the terms of this Third Amendment shall prevail. This Third Amendment may be executed in multiple counterparts, each of which shall be deemed to be an original, but all of which, together, shall constitute one and the same instrument. To facilitate execution of this Third Amendment, the parties may execute and exchange facsimile counterparts of the signature pages and facsimile counterparts shall serve as originals.

IN WITNESS WHEREOF, the parties have executed this Third Amendment.

TENANT:	LANDLORD:
RIVERSIDE COMMUNITY COLLEGE DISTRICT, a California state community college district	KOLL/PER RIVERSIDE LLC, a Delaware limited liability company
By:	By: KOLL/PER SUBSIDIARY, LLC, a Delaware limited liability company Its: Managing Member
James L. Buysse Vice Chancellor, Administration and Finance	By: KOLL/PER LLC, a Delaware limited liability company Its: Managing Member
Date:, 2012	By: The Koll Company, LLC, a Delaware limited liability company Its: Manager
	By: Armando Enriquez Vice President – Asset Manager
	Date:, 2012

ADDENDUM ONE

FOUR 3 MONTH RENEWAL OPTIONS

ATTACHED TO AND A PART OF THE LEASE AGREEMENT BY AND BETWEEN

KOLL/PER RIVERSIDE LLC, LANDLORD

and

RIVERSIDE COMMUNITY COLLEGE DISTRICT, TENANT

- A. Provided that as of the time of the giving of the Fourth Extension Notice and the Commencement Date of the Fourth Extension Term, (i) Riverside Community College District, a California state community college district ("RCCD"), is the Tenant under the Lease, (ii) Tenant actually occupies all of the Premises initially demised under the Lease and any space added to the Premises, and (iii) no event of default exists or would exist but for the passage of time or the giving of notice, or both; then Tenant shall have the right to extend the Third Extended Term for an additional term of 3 months (such additional term is hereinafter called the "Fourth Extension Term") commencing on the day following the expiration of the Third Extended Term (hereinafter referred to as the "Commencement Date of the Fourth Extension Term"). Tenant must give Landlord notice (hereinafter called the "Fourth Extension Notice") of its election to extend the Third Extended Term at least three (3) months prior to the scheduled expiration date of the Third Extended Term.
- B. Provided that as of the time of the giving of the Fifth Extension Notice and the Commencement Date of the Fifth Extension Term, (i) RCCD is the Tenant under the Lease, (ii) Tenant actually occupies all of the Premises initially demised under the Lease and any space added to the Premises, and (iii) no event of default exists or would exist but for the passage of time or the giving of notice, or both and provided Tenant has exercised its option for the Fourth Extension Term; then Tenant shall have the right to extend the Fourth Extension Term for an additional term of 3 months (such additional term is hereinafter called the "Fifth Extension Term") commencing on the day following the expiration of the Fourth Extension Term (hereinafter referred to as the "Commencement Date of the Fifth Extension Term"). Tenant shall give Landlord notice (hereinafter called the "Fifth Extension Notice") of its election to extend the Fourth Extension Term at least two (2) months prior to the scheduled expiration date of the Fourth Extension Term.
- C. Provided that as of the time of the giving of the Sixth Extension Notice and the Commencement Date of the Sixth Extension Term, (i) RCCD is the Tenant under the Lease, (ii) Tenant actually occupies all of the Premises initially demised under the Lease and any space added to the Premises, and (iii) no event of default exists or would exist but for the passage of time or the giving of notice, or both and provided Tenant has exercised its option for the Fifth Extension Term; then Tenant shall have the right to extend the Fifth Extension Term for an additional term of 3 months (such additional term is hereinafter called the "Sixth Extension Term") commencing on the day following the expiration of the Fifth Extension Term (hereinafter referred to as the "Commencement Date of the Sixth Extension Term"). Tenant shall give Landlord notice (hereinafter called the "Sixth Extension Notice") of its election to extend the Fifth Extension Term at least two (2) months prior to the scheduled expiration date of the Fifth Extension Term.
- D. Provided that as of the time of the giving of the Seventh Extension Notice and the Commencement Date of the Seventh Extension Term, (i) RCCD is the Tenant under the Lease, (ii) Tenant actually occupies all of the Premises initially demised under the Lease and any space added to the Premises, and (iii) no event of default exists or would exist but for the passage of time or the giving of notice, or both and provided Tenant has exercised its option for the Sixth Extension Term; then Tenant shall have the right to extend the Sixth Extension Term for an additional term of 3 months (such additional term is hereinafter called the "Seventh Extension Term") commencing on the day following the expiration of the Sixth Extension Term (hereinafter referred to as the "Commencement Date of the Seventh Extension Term"). Tenant shall give Landlord notice (hereinafter called the "Seventh Extension Notice") of its election to extend the Sixth Extension Term at least two (2) months prior to the scheduled expiration date of the Sixth Extension Term.
- E. The Monthly Base Rent payable by Tenant to Landlord during the Fourth Extension Term, Fifth Extension Term, Sixth Extension Term, and Seventh Extension Term shall be calculated based upon \$0.90 per rentable square foot per month, i.e., One Thousand Six Hundred Two and 90/100ths Dollars (\$1,602.90) per month based upon 1,781 rentable square feet in the Premises.
- F. Tenant shall not be obligated to pay a Monthly Operating Expense Charge during any of the 4 extension terms.

- G. Except for the Monthly Base Rent during the extension terms as specified above, Tenant's occupancy of the Premises during the extension terms shall be on the same terms and conditions as are in effect immediately prior to the expiration of the Third Extended Term; provided, however, Tenant shall have no further right to any allowances, credits or abatements, contract, renew or extend the Lease.
- H. If Tenant does not give an extension notice within the applicable period set forth hereinabove, Tenant's right to extend the Lease Term for the extension term and any subsequent extension terms shall automatically terminate. Time is of the essence as to the giving of an extension notice.
- I. Landlord shall have no obligation to refurbish or otherwise improve the Premises for any extension term. The Premises shall be tendered on the Commencement Date of the applicable extension term in their then "as-is", "where-is", and "with all faults" condition.
- J. If the Lease is extended for the Fourth, Fifth, Sixth, and Seventh Extension Terms, then Landlord shall prepare and Tenant shall execute an amendment to the Lease confirming the extension of the applicable Lease Term and the other provisions applicable thereto (the "Amendment").
- K. If Tenant exercises its right to extend the Lease Term pursuant to this Addendum, "Term" or "Lease Term" as used in the Lease, shall be construed to include, when practicable, the Fourth. Fifth, Sixth and Seventh Extension Terms, as applicable.



Agenda Item (VI-B-7)

Meeting 9/18/2012 - Regular

Agenda Item Consent Agenda Action (VI-B-7)

Subject Out-of-State Travel

College/District District

Funding n/a

Recommended

Action

Recommended that the Board of Trustees approve the out-of-state travel.

Background Narrative:

Board Policy 6900 establishes procedures for reimbursement for out-of-state travel expenses; and the Board of Trustees must formally approve out-of-state travel beyond 500 miles.

Prepared By: Greg Gray, Chancellor

Kathy Tizcareno, Administrative Assistant

Attachments:

091812_Out of State Travel

RIVERSIDE COMMUNITY COLLEGE DISTRICT CHANCELLOR'S OFFICE

Subject: Out-of-State Travel Date: September 18, 2012

It is recommended that out-of-state travel be granted to:

Retroactive:

- 1) Ms. Eva Amezola, TRIO director, TRIO programs, Norco College, to travel to New York, New York, September 5-8, 2012, to attend the Council for Opportunity in Education 31st Annual Conference. Estimated cost: \$2603.14. Funding source: TRIO-Alvord Unified School District Upward Bound Grant funds. (The travel request was not submitted in time for the August Board meeting. Therefore, this travel request could not be included in the August Board report.)
- 2) Ms. Hortencia Cuevas, program director, TRIO student support services, Norco College, to travel to New York, New York, September 5-8, 2012, to attend the Council for Opportunity in Education 31st Annual Conference. Estimated cost: \$3,045.00. Funding source: \$1,522.50 from TRIO Programs Student Support Services Grant funds and \$1,522.50 from TRIO Programs Student Support Services Realizing Individual Success through Education Grant funds. (The travel request was not submitted in time for the August Board meeting. Therefore, this travel request could not be included in the August Board report.)
- 3) Ms. Julie Mendez, TRIO director, TRIO programs, Norco College, to travel to New York, New York, September 5-8, 2012, to attend the Council for Opportunity in Education 31st Annual Conference. Estimated cost: \$2,699.72. Funding source: TRIO-Corona/Norco Unified School District Upward Bound funds. (The travel request was not submitted in time for the August Board meeting. Therefore, this travel request could not be included in the August Board report.)

Revision:

1) At the meeting of August 21, 2012, the Board of Trustees approved out-of-state travel for Dr. Shelagh Camak, executive dean, workforce and resource development, Riverside Community College, to travel to Washington, D.C., September 17-20, 2012, to attend the Youth Advocacy Committee – Voice for Youth in Washington, D.C. Estimated cost: \$1,462.20. Funding Source: the general fund. (The funding source changed as follows: the general funds \$62.20 and \$1,400.00 paid by the Workforce Development Grant funds.)

RIVERSIDE COMMUNITY COLLEGE DISTRICT CHANCELLOR'S OFFICE

Subject: Out-of-State Travel Date: September 18, 2012

Current:

Moreno Valley College (none)

1) Dr. Greg. R. Sandoval, vice president, student services, to travel to Washington D.C., October 17-23, 2012, to attend the Hispanic Association of Colleges and Universities 26th Annual Conference. Estimated cost: \$2,919.00. Funding source: the general fund.

Norco College:

- 1) Ms. Cathy Brotherson, associate professor, computer information systems, to travel to Austin, Texas, October 8 -11, 2012 to attend the 2012 Game Developers Conference Online. Estimated cost: \$2,295.00. Funding source: Title V Grant funds.
- 2) Dr. Sharon Crasnow, associate professor, philosophy to travel to Nashville, Tennessee, October 3-7, 2012, to attend the Society for Analytical Feminism 3rd Conference. There is no cost to the District.
- 3) Dr. Paul Parnell, president, to travel to Kaneohe, Hawaii, October 14-19, 2012, as a member of the Evaluation Team for Accrediting Commission for Community and Jr. Colleges at Windward Community College. There is no cost to the District.

Riverside City College;

1) Mr. Richard Finner, associate professor, applied digital media technology, to travel to Chicago, Illinois, October 7-10, 2012, to accompany a student who is receiving a \$2,000.00 scholarship at the Grand EXPO. There is no cost to the District.

Riverside Community College District:

- 1) Ms. Janet Green, Board President, to travel to Boston, Massachusetts, October 8-12, 2012, to attend the Association of Community College Trustees 43rd Annual Leadership Congress & Symposium Achieving Student Success: Metrics, Data, and Evidence. Estimated cost: \$3,015.00. Funding source: the general fund.
- 2) Ms. Mary Figueroa, Board Member, to travel to Boston, Massachusetts, October 6-14, 2012, to attend the Association of Community College Trustees 43rd Annual Leadership Congress, ACCT Board Meeting and presenter at symposiums and meetings. Estimated cost: \$4,420.00. Funding source: the general fund.

RIVERSIDE COMMUNITY COLLEGE DISTRICT CHANCELLOR'S OFFICE

Subject: Out-of-State Travel Date: September 18, 2012

3) Ms. Julie Ann Padilla, director, procurement assistance center, to travel to Washington, D.C., November 4-7, 2012, to attend the Fall 2012 Association of Procurement Technical Assistance Center (APTAC) Training Conference. Estimated cost: \$2,233.52. Funding source: Procurement Assistance Center Grant funds.

4) Mr. Scott Rice, procurement assistance specialist, to travel to Washington, D.C., November 4-7, 2012 to attend the Fall 2012 Association of Procurement Technical Assistance Center (APTAC) Training Conference. Estimated cost: \$2,348.11. Funding source: Procurement Assistance Center Grant funds.



Agenda Item (VI-B-8-a)

Meeting 9/18/2012 - Regular

Agenda Item Consent Agenda Action (VI-B-8-a)

Subject Notices of Completion

College/District District

Funding n/a

Recommended

Action

It is recommended that the Board of Trustees 1) accept the projects listed on the attachment as complete, 2) approve the execution of the Notices of Completion (under Civil Code Section 3003 - Public Works), and 3) authorize the Board Project and the Vice Chanceller

3093 - Public Works), and 3) authorize the Board President and the Vice Chancellor,

Administration and Finance to sign the Notices of Completion.

Background Narrative:

Facilities Planning & Development staff reports that the following projects are now complete (see attached listing).

Prepared By: Jim Buysse, Vice Chancellor, Administration & Finance Majd Askar, Purchasing Manager

Attachments:

Notices of Completion - September 18, 2012

COMPLETED PROJECTS

September 18, 2012

Contractor
West-Tech Mechanical, Inc.
PCN3, Inc.
PCN3, Inc.
JM Farnan Co., Inc.
Arrowhead Sheet Metal
Econo Fence, Inc.
RDM Electric Co., Inc.

Name

James L. Buysse

Administration and Finance

Street Address

t 4800 Magnolia Avenue

City & State

Riverside, CA 92506

s	R	υ	PAGE	SIZE	DA	MISC	LONG	RFD	COPY
М	Α	٦	465	426	PCOR	NCOR	SMF,	NCHG	EXAM
			·		T:		CTY	UNI	

SPACE ABOVE THIS LINE FOR RECORDER'S USE ONLY

Noti	ice is hereby given that:
1.	
2.	The full name of the owner is Riverside Community College District
3.	The full address of the owner is 4800 Magnolia Avenue. Riverside. CA 92506
4.	The nature of the interest or estate of the owner is in fee. Fee Simple
_	(If other than fee, strike "in Fee" and insert, for example, "purchaser under contract of purchase," or "lessee")
5.	The full names and full addresses of all persons, if any, who hold title with the undersigned as joint tenants or as tenants in common are:
	NAMES ADDRESSES None
6.	A work of improvement on the property hereinafter described was completed on <u>09/18/2012</u> . The work done was: Norco Secondary Effects - Mechanical; DSA #33-C1 04-111234
7.	The name of the contractor, if any, for such work of improvement was West-Tech Mechanical, Inc.
	(If no contractor for work of improvement as a whole, insert "none")
8.	The property on which said work of improvement was completed is in the city of Norco
Cou	inty of <u>Riverside</u> , State of California, and is described as follows: <u>Community College</u>
^	The street address of said property is 2001 Third Street
9.	(If no street address has been officially assigned, insert "none")
Date	ed: 09/18/2012 Riverside Community College District
Dati	President, Board of Trustees
	Signature of owner of corporate officer of owner named in paragraph 2 or his agent
	VERIFICATION
l, th	e undersigned, say: I am the Vice Chancellor of Admin. & Finance. Dr. James Buysse the declarant of the foregoing ("President of," "A partner of," "Owner of," etc.)
noti	ce of completion; I have read said notice of completion and know the contents thereof; the same is true of my own knowledge.
l de	clare under penalty of perjury that the foregoing is true and correct.
Exe	cuted on

Name

James L. Buysse

Administration and Finance

Street

Address

4800 Magnolia Avenue

City & State

Riverside, CA 92506

s	R	U	PAGE	SIZE	DA	міѕс	LONG	RFD	COPY
М	Α	L	465	426	PCOR	NCOR	SMF	NCHG	EXAM
					T:	·	CTY	UNI	

SPACE ABOVE THIS LINE FOR RECORDER'S USE ONLY

Not	ice is hereby given that:										
1.	The undersigned is owner or corporate officer of the owner of the interest or estate stated below in the property hereinafter described:										
2.	The full name of the owner is Riverside Community College District										
3.	The full address of the owner is 4800 Magnolia Avenue. Riverside, CA 92506										
4.	The nature of the interest or estate of the owner is in fee. Fee Simple										
	(If other than fee, strike "in Fee" and insert, for example, "purchaser under contract of purchase," or "lessee")										
5.	The full names and full addresses of all persons, if any, who hold title with the undersigned as joint tenants or as tenants in common are:										
	NAMES ADDRESSES None										
6.	A work of improvement on the property hereinafter described was completed on <u>09/18/2012</u> . The work done was: <u>Norco Secondary Effects - Interior/Exterior Improvements; DSA #33-C1 04-111234</u>										
7.	The name of the contractor, if any, for such work of improvement was PCN3, Inc.										
	(If no contractor for work of improvement as a whole, insert "none")										
8.	The property on which said work of improvement was completed is in the city of Norco,										
Col	unty of Riverside , State of California, and is described as follows: Community College										
	<u> </u>										
^	The street address of said property is 2001 Third Street										
9.	(If no street address has been officially assigned, insert "none")										
Dot	Riverside Community College District										
Dat	President, Board of Trustees										
	Signature of owner of corporate officer of owner named in paragraph 2 or his agent										
	VERIFICATION										
	ne undersigned, say: I am the Vice Chancellor of Admin. & Finance. Dr. James Buysse the declarant of the foregoing										
ו, נר	("President of," "Manager of," "A partner of," "Owner										
noti	ice of completion; I have read said notice of completion and know the contents thereof; the same is true of my own knowledge.										
i de	eclare under penalty of perjury that the foregoing is true and correct.										
Exe	ecuted on										
	(Date of signature) (City where signed)										

Name

James L. Buysse

Administration and Finance

Street Address

4800 Magnolia Avenue

City & State

Riverside, CA 92506

S	Ř	U	PAGE	SIZE	DA	MISC	LONG	RFD	COPY
		5.							
М	Α	L	465	426	PCOR	NCOR	SMF	NCHG	EXAM
					T:		CTY	UNI	

SPACE ABOVE THIS LINE FOR RECORDER'S USE ONLY

Not	ice is hereby given that:
1.	The undersigned is owner or corporate officer of the owner of the interest or estate stated below in the property hereinafter described:
2.	The full name of the owner is Riverside Community College District
3.	The full address of the owner is 4800 Magnolia Avenue, Riverside, CA 92506
4.	The nature of the interest or estate of the owner is in fee. Fee Simple
_	(If other than fee, strike "in Fee" and insert, for example, "purchaser under contract of purchase," or "lessee")
5.	The full names and full addresses of all persons, if any, who hold title with the undersigned as joint tenants or as tenants in common are:
	NAMES ADDRESSES None
3.	A work of improvement on the property hereinafter described was completed on The work done was: Norco Secondary Effects - Electrical; DSA #33-C1 04-111234
7.	The name of the contractor, if any, for such work of improvement was PCN3, Inc.
3. Col	(If no contractor for work of improvement as a whole, insert "none") The property on which said work of improvement was completed is in the city of Norco, unty of Riverside, State of California, and is described as follows: Community College
9 .	The street address of said property is 2001 Third Street
	(If no street address has been officially assigned, insert none)
Dat	ed: 09/18/2012 Riverside Community College District President, Board of Trustees
	Signature of owner of corporate officer of owner nemed in paragraph 2 or his agent
	VERIFICATION
, th	the undersigned, say: I am the Vice Chancellor of Admin. & Finance. Dr. James Buysse the declarant of the foregoing ("President of," "Manager of," "A partner of," "Owner of,"
noti	ce of completion; I have read said notice of completion and know the contents thereof; the same is true of my own knowledge.
de	clare under penalty of perjury that the foregoing is true and correct.
Ξxε	cuted on, 20, at <u>Riverside</u> , California.

Name

James L. Buysse

Administration and Finance

Street Address

4800 Magnolia Avenue

City & State

Riverside, CA 92506

s	R	U	PAGE	SIZE	DA		MISC	LONG	RFD	COPY
M	Α	L	465	426	PC	OR	NCOR	SMF	NCHG	EXAM
		·			T:		CTY	UNI		

SPACE ABOVE THIS LINE FOR RECORDER'S USE ONLY

Not	ice is hereby given that:
1.	The undersigned is owner or corporate officer of the owner of the interest or estate stated below in the property hereinafter described:
2.	The full name of the owner is Riverside Community College District
3.	The full address of the owner is 4800 Magnolia Avenue. Riverside, CA 92506
4.	The nature of the interest or estate of the owner is in fee. Fee Simple
5.	(If other than fee, strike "in Fee" and insert, for example, "purchaser under contract of purchase," or "lessee")
5.	The full names and full addresses of all persons, if any, who hold title with the undersigned as joint tenants or as tenants in common are:
	NAMES ADDRESSES None
6.	A work of improvement on the property hereinafter described was completed on
7.	The name of the contractor, if any, for such work of improvement was JM Farnan Co., Inc.
8. Cou	(If no contractor for work of improvement as a whole, insent "none") The property on which said work of improvement was completed is in the city of Riverside, state of California, and is described as follows: Community College,
9.	The street address of said property is 3845 Market Street
	(If no street address has been officially assigned, insert none) Riverside Community College District
Dat	ed: _09/18/2012 President, Board of Trustees
	Signature of owner of corporate officer of owner named in peregraph 2 or his agent
	VERIFICATION
l, th	the undersigned, say: I am the Vice Chancellor of Admin. & Finance. Dr. James Buysse the declarant of the foregoing ("President of," "Manager of," "A partner of," "Owner of," etc.)
noti	ce of completion; I have read said notice of completion and know the contents thereof; the same is true of my own knowledge.
l de	clare under penalty of perjury that the foregoing is true and correct.
Exe	ecuted on, 20, at <u>Riverside</u> , California.

Name Ja

James L. Buysse

Administration and Finance

Street Address

4800 Magnolia Avenue

City & State

Riverside, CA 92506

s	R	U	PAGE	SIZE	DA	MISC	LONG	RFD	COPY
М	A	L	465	426	PCOR	NCOR	SMF	NCHG	EXAM
					Т		CTY	UNI	

SPACE ABOVE THIS LINE FOR RECORDER'S USE ONLY

	NOTICE OF COMMENTAL
Noti	ice is hereby given that:
1.	The undersigned is owner or corporate officer of the owner of the interest or estate stated below in the property hereinafter described
2.	The full name of the owner is Riverside Community College District
3.	The full address of the owner is 4800 Magnolia Avenue, Riverside, CA 92506
4.	The nature of the interest or estate of the owner is in fee. Fee Simple
5.	(If other than fee, strike "in Fee" and insert, for example, "purchaser under contract of purchase," or "lessee") The full names and full addresses of all persons, if any, who hold title with the undersigned as joint tenants or as tenants in common are:
J.	NAMES ADDRESSES None
6.	A work of improvement on the property hereinafter described was completed on
7.	The name of the contractor, if any, for such work of improvement was Arrowhead Sheet Metal
	(If no contractor for work of improvement as a whole, insert "none")
8.	The property on which said work of improvement was completed is in the city of Riverside ,
Cou	inty of Riverside , State of California, and is described as follows: Community College
_	The second secon
9.	The street address of said property is <u>3845 Market Street</u> (If no street address has been officially assigned, Insert "none")
Date	ed: 09/18/2012 Riverside Community College District
Dali	President, Board of Trustees
	Signeture of owner of corporate officer of owner named in paragraph 2 or his agent
	VERIFICATION
l, th	e undersigned, say: I am the Vice Chancellor of Admin. & Finance. Dr. James Buysse the declarant of the foregoing (*President of, "Menager of," *A partner of, "Owner of," etc.)
noti	ce of completion; I have read said notice of completion and know the contents thereof; the same is true of my own knowledge.
l de	clare under penalty of perjury that the foregoing is true and correct.
Exe	cuted on

Name

James L. Buysse

Administration and Finance

Street Address

ss 4800 Magnolia Avenue

City & State

Riverside, CA 92506

s	R	U	PAGE	SiZE	D	A	MISC	LONG	RFD	COPY
							4			
М	Α	٦	465	426	PC	OR	NCOR	SMF	NCHG	EXAM
	'					T:		CTY	UNI	

SPACE ABOVE THIS LINE FOR RECORDER'S USE ONLY

No	tice is hereby given that:
1.	The undersigned is owner or corporate officer of the owner of the interest or estate stated below in the property hereinafter described:
2.	The full name of the owner is Riverside Community College District
3.	The full address of the owner is 4800 Magnolia Avenue, Riverside, CA 92506
4.	The nature of the interest or estate of the owner is in fee. Fee Simple
5.	(If other than fee, strike "in Fee" and insert, for example, "purchaser under contract of purchase," or "lessee")
J.	The full names and full addresses of all persons, if any, who hold title with the undersigned as joint tenants or as tenants in common are: NAMES ADDRESSES
	NAMES ADDRESSES None
6.	A work of improvement on the property hereinafter described was completed on
7.	The name of the contractor, if any, for such work of improvement was Econo Fence, Inc.
8.	(If no contractor for work of improvement as a whole, insert "none")
	The property on which said work of improvement was completed is in the city of Riverside, State of California, and is described as follows: Community College,
00,	, State of California, and is described as follows. <u>Community Conege</u>
9.	The street address of said property is 4800 Magnolia Avenue
	(If no street address hea been officially assigned, insert "none")
Dat	ed: <u>09/18/2012</u> Riverside Community College District President, Board of Trustees
	Troducing Board of Tradecto
	Signature of owner of corporate officer of owner named in paragraph 2 or his agent
	VERIFICATION
l, th	the undersigned, say: I am the Vice Chancellor of Admin. & Finance. Dr. James Buysse the declarant of the foregoing ("President of," "Manager of," "Apartmer of," "Owner of,"
noti	ce of completion; I have read said notice of completion and know the contents thereof; the same is true of my own knowledge.
de	clare under penalty of perjury that the foregoing is true and correct.
Exe	cuted on

Name

James L. Buysse

Administration and Finance

Street Address

s 4800 Magnolia Avenue

City & State

Riverside, CA 92506

S ·	R	IJ	PAGE	SIZE	D,	A	міѕс	LONG	RFD	COPY
М	Α	L	465	426	PC	OR	NCOR	SMF	NCHG	EXAM
						T:	·	CTY	UNI	

SPACE ABOVE THIS LINE FOR RECORDER'S USE ONLY

Noti	ice is hereby given that:
1.	The undersigned is owner or corporate officer of the owner of the interest or estate stated below in the property hereinafter described:
2.	The full name of the owner is Riverside Community College District
3.	The full address of the owner is 4800 Magnolia Avenue, Riverside, CA 92506
4.	The nature of the interest or estate of the owner is in fee. Fee Simple
	(If other than fee, strike "in Fee" and insert, for example, "purchaser under contract of purchase," or "lessee")
5.	The full names and full addresses of all persons, if any, who hold title with the undersigned as joint tenants or as tenants in common are:
	NAMES ADDRESSES
	None ·
6.	A work of improvement on the property hereinafter described was completed on
7.	The name of the contractor, if any, for such work of improvement was RDM Electric Co., Inc.
	(If no contractor for work of improvement as a whole, insert "none")
8.	The property on which said work of improvement was completed is in the city of Moreno Valley ,
Cou	unty of <u>Riverside</u> , State of California, and is described as follows: <u>Community College</u>
9. Date	The street address of said property is 16130 Lasselle Street (If no street address has been officially assigned, insert 'none') Riverside Community College District President, Board of Trustees
	Signature of owner of corporate officer of owner named in paragraph 2 or his agent
	VERIFICATION
	e undersigned, say: I am the <u>Vice Chancellor of Admin. & Finance. Dr. James Buysse</u> the declarant of the foregoing ("President of," "Manager of," "A partner of," "Owner of," atc.) ce of completion; I have read said notice of completion and know the contents thereof; the same is true of my own knowledge.
	clare under penalty of perjury that the foregoing is true and correct.
	cuted on, 20, at <u>Riverside</u> , California.



Agenda Item (VI-B-8-b)

Meeting 9/18/2012 - Regular

Agenda Item Consent Agenda Action (VI-B-8-b)

Subject Surplus Property

College/District District

Funding n/a

Recommended

Action

It is recommended that the Board of Trustees by unanimous vote: (1) declare the property on the attached list to be surplus; (2) find that the property does not exceed the total value of

\$5,000; and (3) authorize the property to be consigned to The Liquidation Company to be sold

on behalf of the District.

Background Narrative:

Education Code Section 81450 permits the Board of Trustees to declare District property as surplus if the property is not required for school purposes; is deemed to be unsatisfactory or not suitable for school use; or if it is being disposed of for the purposes of replacement. Education Code section 81452 permits surplus property to be sold at private sale, without advertising, if the total value of the property does not exceed \$5,000. The District has determined that the property on the attached list does not exceed the total value of \$5,000. To help defray disposal costs and to generate a nominal amount of revenue, the staff proposes that we consign the surplus property identified in the attachment to The Liquidation Company for disposal.

Prepared By: Jim Buysse, Vice Chancellor, Administration & Finance Bill Bogle, Controller

Attachments:

Surplus Property - September 18, 2012

Surplus Property September 18, 2012

QUANTITY	BRAND	DESCRIPTION	MODEL #	SERIAL #	ASSET TAG #
1	HP	PRINTER	1220	CNC4019995	019964
1	HARRISON	LATHE METALWORKING	15	N/A	005119
1	HP	PRINTER	2110	MY271C7160	038324
1	HP	PRINTER	2300L	CNBDB73852	022649
1	DELL	CPU	N/A	GDBGL61	026754
1	HP	PRINTER	4500N	JPHAB08307	015631
1	BRYANT	AIR CONDITIONING UNIT	581BPU60090NJ	1503G10325	021397
1	AOC	MONITOR	712SI	35486BA067391	040397
1	PANASONIC	TV/VCR	AG5200	G0AA20356	017282
1	ACER	MONITOR	AL1516	ETL71080487420DA014213	039348
1	HP	PRINTER	C4224A	USGL007418	038323
1	HP	PRINTER	C8140A	CN5B892035	031728
1	HP	PRINTER	CB821A	MY87E2335H	037912
1	DELL	CPU	DHM	8DBGL61	026810
1	DELL	CPU	DHM	JCBGL61	026811
1	DELL	CPU	DHM	4FBGL61	026844
1	DELL	CPU	DHM	1FBGL61	026847
1	DELL	CPU	DHM	HCBGL61	026849
1	DELL	CPU	DHM	7CBGL61	026850
1	DELL	CPU	DHM	5FBGL61	026770
<u>·</u> 1	DELL	CPU	DHM	BDBGL61	026769
<u>·</u> 1	DELL	CPU	DHM	DCBGL61	026760
<u>·</u> 1	DELL	CPU	DHM	3DBGL61	026759
<u>.</u> 1	DELL	CPU	DHM	9DBGL61	026758
<u>·</u> 1	DELL	CPU	DHM	5DBGL61	026757
<u>·</u> 1	DELL	CPU	DHM	DDBGL61	026756
<u>·</u> 1	DELL	CPU	DHM	FCBGL61	026752
<u>'</u> 1	DELL	CPU	DHM	3FBGL61	026749
<u>'</u> 1	DELL	CPU	DHM	9CBGL61	026848
<u>'</u> 1	DELL	MONITOR	E173FPF	CN0D54287287254S9LYL	026485
<u>'</u> 1	DELL	MONITOR	E173FPF	CNOD5428722014CG41TS	
1	DELL	MONITOR	E173FPF	CNOD5428722014SG41DS	
1	DELL	MONITOR	E173FPF	CNOD5428722014CG41NS	
<u>'</u> 1	DELL	MONITOR	E173FPF	MY071704760344A05G	038135
<u>'</u> 1	FORD	VAN	E350	1FTSS34F91HA89802	017234
<u>'</u> 1	GATEWAY	CPU	E4100	0031807957	022581
1	GATEWAY	CPU	E4100	0031807937	024562
1	GATEWAY	CPU	E4100	0034769228	024568
1	GATEWAY	CPU	E4200	13308938	024366
1	GATEWAY	CPU	E4300	0034941747	025857
1		CPU	E4300	0034941747	030674
	GATEWAY GATEWAY	CPU	E4301	0035484384	
1	GATEWAY	CPU	E4302	0035484387	030677 030678
1					
1	GATEWAY	CPU	E4304	0035484386	030679
1	GATEWAY	CPU	E4305	0035484382	030680
1	GATEWAY	CPU	E4306	0035484391	030682
1	GATEWAY	CPU	E4307	0035484388	030675
1	GATEWAY	CPU	E4308	0035484380	030672

Surplus Property September 18, 2012

QUANTITY	BRAND	DESCRIPTION	MODEL #	SERIAL #	ASSET TAG #
1	GATEWAY	CPU	E4309	0036289890	031374
1	GATEWAY	CPU	E4310	0036289901	031375
1	GATEWAY	CPU	E4311	0036289903	031376
1	GATEWAY	CPU	E4312	0036289877	031377
1	GATEWAY	CPU	E4313	0036289891	031378
1	GATEWAY	CPU	E4314	0036289886	031379
1	GATEWAY	CPU	E4315	0036289899	031380
1	GATEWAY	CPU	E4316	0036289904	031381
1	GATEWAY	CPU	E4317	0036289888	031382
1	GATEWAY	CPU	E4318	0036289890	031384
1	GATEWAY	CPU	E4319	0036289893	031385
1	GATEWAY	CPU	E4320	0036289898	031386
1	GATEWAY	CPU	E4321	0036289878	031387
1	GATEWAY	CPU	E4322	0036289892	031388
1	GATEWAY	CPU	E4323	0036289887	031390
1	GATEWAY	CPU	E4324	0036289885	031391
1	GATEWAY	CPU	E4325	0036289990	031392
1	GATEWAY	CPU	E4326	0036289881	031393
1	GATEWAY	CPU	E4327	0036289895	031394
1	GATEWAY	CPU	E4328	0036289897	031395
1	GATEWAY	CPU	E4329	0036289883	031396
1	GATEWAY	CPU	E4330	0036289894	031397
1	GATEWAY	CPU	E4331	0036289879	031398
1	GATEWAY	CPU	E4332	0036289902	031399
1	GATEWAY	CPU	E4333	0036289880	031400
1	GATEWAY	CPU	E4334	0036289882	031401
1	GATEWAY	CPU	E4335	0035503678	025450
1	GATEWAY	MONITOR	FPD1520	MUL5009A0003342	019311
1	GATEWAY	MONITOR	FPD1520	QH5215202410	019685
1	GATEWAY	MONITOR	FPD1530	MUL5022J0029381	025326
1	GATEWAY	MONITOR	FPD1530	MUL5022CO126264	023784
1	GATEWAY	MONITOR	FPD1565	ME35590I01646	030611
1	GATEWAY	MONITOR	FPD1570	KUL5033D06731	017767
1	GATEWAY	MONITOR	FPD1570	KUL5033D06872	017768
1	GATEWAY	MONITOR	FPD1570	KUL5033D05965	017770
1	GATEWAY	MONITOR	FPD1570	KUL5033D06832	017771
1	GATEWAY	MONITOR	FPD1570	KUL5033D05982	017773
1	GATEWAY	MONITOR	FPD1570	KUL5033D05970	017776
1	GATEWAY	MONITOR	FPD1570	KUL5033D06691	017777
1	GATEWAY	MONITOR	FPD1570	KUL5033D05966	017781
1	GATEWAY	MONITOR	FPD1570	KUL5033D05973	017783
1	GATEWAY	MONITOR	FPD1570	KUL5033D06694	017785
1	GATEWAY	MONITOR	FPD1570	KUL5033D05983	017786
1	GATEWAY	MONITOR	FPD1570	KUL5033D06840	017788
1	GATEWAY	MONITOR	FPD1570	KUL5033D05997	017789
1	GATEWAY	MONITOR	FPD1570	KUL5033D06852	017758
1	GATEWAY	MONITOR	FPD1570	KUL5033D05986	017759
1	GATEWAY	MONITOR	FPD1570	KUL5033D06689	017760

Surplus Property September 18, 2012

QUANTITY	BRAND	DESCRIPTION	MODEL #	SERIAL #	ASSET TAG #
1	GATEWAY	MONITOR	FPD1570	KUL5033D06695	017761
1	GATEWAY	MONITOR	FPD1570	KUL5033D06704	017762
1	GATEWAY	MONITOR	FPD1570	KUL5033D06724	017763
1	GATEWAY	MONITOR	FPD1570	KUL5033D06723	017765
1	GATEWAY	MONITOR	FPD1570	KUL5033D06831	017717
1	GATEWAY	MONITOR	FPD1570	KUL5033D05971	017713
1	GATEWAY	MONITOR	FPD1570	KUL5033D05963	017715
1	GATEWAY	MONITOR	FPD1570	KUL5033D05978	017716
1	GATEWAY	MONITOR	FPD1730	MUL7007A0123314	023914
1	GATEWAY	MONITOR	FPD1730	MUL7007K0020882	025670
1	GATEWAY	MONITOR	FPD1730	MUL7007K0020910	025726
1	GATEWAY	MONITOR	FPD1730	QS7330600305	021904
1	GATEWAY	MONITOR	FPD1730	QS7330401539	021901
1	GATEWAY	MONITOR	FPD1730	MUL7003D0032496	021475
1	GATEWAY	MONITOR	FPD1765	MRB5450C04826	026470
1	GATEWAY	MONITOR	FPD1766	MRB5850E18587	026265
1	GATEWAY	MONITOR	FPD1767	MRB5850E18581	026267
1	GATEWAY	MONITOR	FPD1768	MW66CB0N00081	033778
1	GATEWAY	MONITOR	FPD1769	MW66CB0N00084	033781
1	GATEWAY	MONITOR	FPD1770	MW671B0N07683	033197
1	GATEWAY	MONITOR	FPD1771	MW671B0N07663	033214
1	GATEWAY	MONITOR	FPD1772	MW671B0N07669	033216
1	GATEWAY	MONITOR	FPD1810	KUL801580072476	016778
1	GATEWAY	MONITOR	FPD1810	KUL8015B0074104	019035
1	GATEWAY	MONITOR	FPD1975W	MLR7250H25379	033614
1	MACINTOSH	CPU	G4	XB202OVEKSD	018737
1	MACINTOSH	CPU	G4-533	XB1251YCKXS	018013
1	LINCOLN	WELDER ARC	IDEAL250	278405	006569
1	SONY	TV	KV-32FS120	4116587	018584
1	POLYCON	VIEWSTATION FX	PN414XX	044b4C	025189
1	DELL	LAPTOP	PP18l	GHSWCH1	039413
1	GATEWAY	CPU	PROFILE	0027802051	020727
1	OPTIQUEST	MONITOR	Q171B	QA7071720752	034353
1	OPTIQUEST	MONITOR	Q171B	QA7071606423	034354
1	HP	PRINTER	Q5933A	CNG1D26794	026732
1	GATEWAY	CPU	SELECT 1100	0021978877	017112
1	ACER	MONITOR	V173	38603	043499
1	SONY	PROJECTOR LCD	VPH1270Q	5001906	005322
1	DODGE	TRUCK	DAKOTA	1B7FL26X8MS288085	027189
1	DODGE	VAN	RAM 250	2B7HB21X1MK429074	027186
1	FORD	VAN	E350	1FBJS31G5MHA60931	027192
1	N/A	FURNITURE	N/A	N/A	N/A
1	CUSHMAN	CUSHMAN	1339	505521	N/A



Agenda Item (VII-A)

Meeting 9/18/2012 - Regular

Agenda Item Consent Agenda Information (VII-A)

CCFS-311Q – Quarterly Financial Status Report for the Quarter Ended June 30, 2012 Subject

College/District District

Information Only

Background Narrative:

See the attached CCFS-311Q - Quarterly Financial Status Report for the Quarter Ended June 30, 2012.

Prepared By: Jim Buysse, Vice Chancellor, Administration & Finance

Bill Bogle, Controller

Attachments:

Fourth Quarter CCFS-311Q - September 18, 2012

CCFS-311Q – Quarterly Financial Report Background Narrative September 18, 2012

Education Code Section 84040 specifies that financial information be periodically reported to the California Community Colleges Board of Governors. To comply with this requirement, the District prepares Form CCFS-311Q – Quarterly Financial Status Report each fiscal quarter for submission to the Chancellor's Office. The CCFS-311Q compares actual information for the prior three fiscal years to projected information for the current fiscal year. The Revenue, Expenditure and Fund Balance are the Unrestricted Funds of the General Fund. However the Cash Balance reflects both Unrestricted and Restricted Funds.

The General Fund consists of the following:

Fund 11 – Unrestricted

Resource 1000 – General Unrestricted

Resource 1080 – Community Education

Resource 1090 – Performance Riverside

Resource 1110 – Bookstore (Contractor Operated)

Resource 1170 – Customized Solutions

Fund 12 – Restricted

Resource 1050 – Parking

Resource 1070 – Student Health

Resource 1180 – Redevelopment Pass-Through

Resource 1190 – Grants and Categorical Programs

CALIFORNIA COMMUNITY COLLEGES CHANCELLOR'S OFFICE

Quarterly Financial Status Report, CCFS-311Q CERTIFY QUARTERLY DATA

District: (960) RIVERSIDE

CHANGE THE PERIOD .

Fiscal Year: 2011-2012 Quarter Ended: (Q4) Jun 30, 2012

Your Quarterly Data is Certified for this quarter.

Chief Business Officer

James L. Buysse

Gredory W. Gray

Name:

Bill J. Bogle, Jr.

951-222-8047

Title:

Controller

District Contact Person

CBO Signature:

Date Signed:

CBO Name:

CBO Phone:

Telephone:

951-222-0841

Chief Executive Officer Name:

1/

Fax:

951-222-8021

CEO Signature:

Date Signed:

E-Mail:

Bill.Bogle@rccd.edu

Electronic Cert Date:

California Community Colleges, Chancellor's Office Fiscal Services Unit 1102 Q Street, Suite 4554

Sacramento, California 95814-6511

Send questions to:

Christine Atalig (916)327-5772 catalig@cccco.edu or Tracy Britten (916)323-6899 tbritten@cccco.edu

© 2007 State of California. All Rights Reserved.

CALIFORNIA COMMUNITY COLLEGES CHANCELLOR'S OFFICE

Quarterly Financial Status Report, CCFS-311Q VIEW QUARTERLY DATA

CHANGE THE PERIOD

Fiscal Year: 2011-2012

District: (960) RIVERSIDE

Quarter Ended: (Q4) Jun 30, 2012

Distilut.	(300) KIVEROIDE			Linava. (at)	
		As of	June 30 for the fi	scal year specifi	ied
Line	Description	Actual 2008-09	Actual 2009-10	Actual 2010-11	Projected 2011-2012
Unrestri	cted General Fund Revenue, Expenditure and Fund Balance:				
A.	Revenues:				
A.1	Unrestricted General Fund Revenues (Objects 8100, 8600, 8800)	142,429,004	141,019,430	143,808,312	130,719,88
A.2	Other Financing Sources (Object 8900)	-814,021	-2,610,591	1,410,028	-176,02
A.3	Total Unrestricted Revenue (A.1 + A.2)	141,614,983	138,408,839	145,218,340	130,543,86
В.	Expenditures:				
B.1	Unrestricted General Fund Expenditures (Objects 1000-6000)	145,870,223	139,960,566	142,578,585	135,251,66
B.2	Other Outgo (Objects 7100, 7200, 7300, 7400, 7500, 7600)	1,291,930	1,152,570	632,790	1,251,12
B.3	Total Unrestricted Expenditures (B.1 + B.2)	147,162,153	141,113,136	143,211,375	136,502,79
C.	Revenues Over(Under) Expenditures (A.3 - B.3)	-5,547,170	-2,704,297	2,006,965	-5,958,93
D.	Fund Balance, Beginning	18,801,019	13,253,849	10,468,684	12,450,64
D.1	Prior Year Adjustments + (-)	0	-80,868	-25,000	125,23
D.2	Adjusted Fund Balance, Beginning (D + D.1)	18,801,019	13,172,981	10,443,684	12,575,88
E.	Fund Balance, Ending (C. + D.2)	13,253,849	10,468,684	12,450,649	6,616,95
F.1	Percentage of GF Fund Balance to GF Expenditures (E. / B.3)	9%	7.4%	8.7%	4.89
	zed Attendance FTES:				
G.1	Annualized FTES (excluding apprentice and non-resident)	31,111	31,185	29,437	25,8
			pecified quarter e		
Total Ge	neral Fund Cash Balance (Unrestricted and Restricted)	2008-09	2009-10	2010-11	2011-2012

H.1	Cash, excluding borrowed funds		251,184	1,308,796	-12,007,747
H.2	Cash, borrowed funds only		10,997,212	11,710,000	17,058,625
H.3	Total Cash (H.1+ H.2)	9,764,402	11,248,396	13,018,796	5,050,878

IV. Unrestricted General Fund Revenue, Expenditure and Fund Balance:

Line	Description	Adopted Budget (Col. 1)	Annual Current Budget (Col. 2)	Year-to-Date Actuals (Col. 3)	Percentage (Col. 3/Col. 2)
I.	Revenues:				
1.1	Unrestricted General Fund Revenues (Objects 8100, 8600, 8800)	135,959,784	135,698,849	130,719,345	96.3%
1.2	Other Financing Sources (Object 8900)	-344,073	-344,073	-176,023	51.2%
1.3	Total Unrestricted Revenue (I.1 + I.2)	135,615,711	135,354,776	130,543,322	96.4%
J.	Expenditures:				
J.1	Unrestricted General Fund Expenditures (Objects 1000-6000)	140,780,784	140,645,084	135,251,667	96.2%
J.2	Other Outgo (Objects 7100, 7200, 7300, 7400, 7500, 7600)	1,251,129	1,251,129	1,251,129	100%
J.3	Total Unrestricted Expenditures (J.1 + J.2)	142,031,913	141,896,213	136,502,796	96.2%
K.	Revenues Over(Under) Expenditures (I.3 - J.3)	-6,416,202	-6,541,437	-5,959,474	
L	Adjusted Fund Balance, Beginning	12,450,649	12,575,884	12,575,884	
L.1	Fund Balance, Ending (C. + L.2)	6,034,447	6,034,447	6,616,410	
М	Percentage of GF Fund Balance to GF Expenditures (L.1 / J.3)	4.2%	4.3%		

V. Has the district settled any employee contracts during this quarter?

If yes, complete the following: (If multi-year settlement, provide information for all years covered.)

Contract Period Settled		Manage	ment		Aca	ademic		Classi	fied
(Specify)				Permanent		Temporary			
YYYY-Y	Υ	Total Cost Increase	% *	Total Cost Increase	% *	Total Cost Increase	% *	Total Cost Increase	% *
. SALARIES:									
	Year 1:								
	Year 2:								
	Year 2:								

NO

Page 3 of 3

Backup
September 18, 2012
Page 5 of 6

	Year 3:				
b. BENEFITS:					
	Year 1:				
	Year 2:				
	Year 3:				

^{*} As specified in Collective Bargaining Agreement or other Employment Contract

c. Provide an explanation on how the district intends to fund the salary and benefit increases, and also identify the revenue source/object code.

VI. Did the district have significant events for the quarter (include incurrence of long-term debt, settlement of audit findings or legal suits, significant differences in budgeted revenues or expenditures, borrowing of funds (TRANs), issuance of COPs, etc.)?

YES

If yes, list events and their financial ramifications. (Enter explanation below, include additional pages if needed.)

Due to the State's continuing Budget Strategy of deferring apportionment, the District was forced to seek cash flow alternatives such as internal borrowing and Tax and Revenue Anticipation Notes (TRAN).

VII. Does the district have significant fiscal problems that must be addressed?

This year?

YES

Next year?

YES

If yes, what are the problems and what actions will be taken? (Enter explanation below, include additional pages if needed.)

FY 2011-2012

Once again, significant State budget cuts contributed to a budget shortfall for the District. The District was forced to make substantial cuts to section offerings despite surging demand; decrease discretionary expenses; continue a hiring freeze; offer another early

retirement incentive; and utilize one-time sources to mitigate the impact of the budget shortfall. The State's action of deferring apportionment funding will cause the District to experience cash flow shortages. The District was forced to secure alternate financing and implement internal borrowing measures to mitigate the impact of expected cash deficits.

FY 2012-2013

It is anticipated that the State will experience a structural deficit in FY 12-13. As a result, the District will be exploring budget strategies to address another budget shortfall. The Governor's budget is predicated upon the passage of tax increases in November 2012. If the tax increases fail, the District will suffer an apportionment reduction of approximately 8.3

It is expected that the State will continue to defer apportionment funding on par with prior fiscal years. The District will be forced to secure external financing and implement internal borrowing measures to mitigate the impact of cash deficits as a result of the apportionment deferrals.

RIVERSIDE COMMUNITY COLLEGE DISTRICT GENERAL FUND REVENUE AND EXPENDITURE REPORT FOR THE PERIOD ENDED JUNE 30, 2012

Cash Position - Unrestricted and Restricted						YTD
						Activity
Beginning Cash, July 1, 2011 Net Change in Accounts Receivables Net Change in Accounts Payables					\$	13,018,796 (4,440,732) 5,987,272
Revenue and Other Financial Sources						157,871,034
Expenditures and Other Outgo						(167,385,493)
Ending Cash, June 30, 2012					\$	5,050,878
Budget and Actual Activity - Unrestricted		Adopted	Revised		YTD	
_		Budget		Budget		Activity
Revenues	Φ.	151 201	Φ	151 201	Φ	100 500
Federal	\$	151,281	\$	151,281	\$	130,733
State		96,100,720		95,975,485		92,589,869
Local		39,707,783		39,572,083		37,999,283
Total Revenues		135,959,784		135,698,849		130,719,885
Other Financing Sources Total Revenues		(344,073)		(344,073)		(176,023)
Total Revenues		135,615,711		135,354,776		130,543,862
Expenditures						
Academic Salaries	\$	60,471,738	\$	60,391,270	\$	60,744,503
Classified Salaries		30,745,748		30,558,297		29,355,404
Employee Benefits		30,705,589		30,815,855		29,934,237
Materials & Supplies		2,329,934		2,375,488		1,907,423
Services		15,716,630		15,126,861		12,503,754
Capital Outlay		811,145		1,377,313		806,346
Total Expenditures		140,780,784		140,645,084		135,251,667
Other Outgo - Objects		1,251,129		1,251,129		1,251,129
Total Expenditures and Other Outgo		142,031,913		141,896,213		136,502,796
Revenues Over (Under)						
Expenditures	\$	(6,416,202)	\$	(6,541,437)	\$	(5,958,934)
Beginning Fund Balances		12,450,649		12,575,884		12,575,884
Ending Fund Balances	\$	6,034,447	\$	6,034,447	\$	6,616,950
Contingency						
Contingency Unrestricted	\$	5,134,447	\$	5,134,447	\$	5,716,950
	Ф	900,000	Ф	900,000	Φ	900,000
Reserve		900,000		900,000		900,000

6,034,447

6,034,447

6,616,950

Total Contingency/Reserve



Agenda Item (VIII-A-1)

Meeting 9/18/2012 - Regular

Agenda Item Committee - Governance (VIII-A-1)

Subject Revised and New Board Policies - Second Reading and Approval

College/District District

Funding

Recommended It is recommended that the Board approve Administrative Procedure 2435 and Board Policies

Action 2750, 3410, 3430, 3820, 4040, 5040, 5130, 5140, and 5800.

Background Narrative:

In keeping with our current process of updating our Board Policies, the following items come before the Board for second reading and approval:

Board of Trustees

- Administrative Procedure 2435 Evaluation of Chancellor This is a revision of the Procedure that was previously approved on May 15, 2007.
- Board Policy 2750 Board Member Absence From State This is a new Policy for the District.

General Institution

- Board Policy 3410 Nondiscrimination This is a revision of the Policy that was previously revised on November 18, 2008.
- Board Policy 3430 Prohibition of Harassment and Retaliation This is a revision of the Policy that was previously revised on November 18, 2008.
- Board Policy 3820 Gifts This is a revision of the Policy previously approved on March 17, 2009.

Academic Affairs

- Board Policy 4040 Library and Other Instructional Support Services – This is a revision of the Policy that was previously approved on May 15, 2007.

Student Services

- Board Policy 5040 Student Records, Directory Information and Privacy This is a revision of the Policy that was previously approved on November 18, 2008.
- Board Policy 5130 Financial Aid This is a revision of the Policy that was previously revised on December 13, 2011.
- Board Policy 5140 Disabled Student Programs and Services This is a revision of the Policy that was previously approved on November 18, 2008.
- Board Policy 5800 Bookstore(s) This is a revision of the Policy that was previously approved on November 18, 2008.

Prepared By: Jim Buysse, Vice Chancellor, Administration & Finance Ruth Adams, General Counsel

Attachments:

Board Policies for September 2012 Approval

Board of Trustees

AP 2435 EVALUATION OF CHANCELLOR

Reference:

Accreditation Standard IV.A

I. Overview

Evaluation is an ongoing process. Even though this document is intended for the annual formal evaluation of the Chancellor, it is also used as a checklist to keep the Board on track with its duties and those of the Chancellor.

It is important to assess each of the outlined items as occurring on a time line, considering what progress has been made over the past few years, and what is anticipated for the future.

II. Format

Approximately one month prior to his or her anniversary date with the District, the Chancellor orally presents a summary of his/her major achievements of the past year and goals for the future of the District. The Board and Chancellor then discuss the outlined items and any other appropriate subjects the Board may request.

III. Subjects for Evaluation *May Include:*

A. Committees

- Board Committees are the vehicle used to flow information to the Board of Trustees. Does the Board feel comfortable with the information it receives about current programs and administrative functions? Some areas of consideration are:
 - a. Transfer programs
 - b. Vocational programs
 - c. Community service programs
 - d. Economic development activities and programs
 - e. Cal Works

- f. Competitive sports
- g. Performance Riverside and other performing arts programs
- Public safety education and training
- RCC Foundation
- i. Student activities
- 2. Is the opportunity for staff and student participation in the committee process adequate?

B. Financial Information

- 1. Is the Board satisfied that it is receiving easily understood financial information required for good decision-making?
- 2. Is the Board apprised of the annual audit, and the reports to the State regarding the District's financial status?
- 3. Is the Board involved in the District's annual budget process before final budget is ready for approval?
- C. New Programs or Major Refocusing of Existing Programs
 - 1. Is the Board kept apprised of new ideas for review and input to programs before the community is approached or major decisions made?
 - 2. Is appropriate planning, including needs assessments, sufficient for new or refocused programs?
 - 3. Can the Board assist in making the District more responsive to community needs?
 - 4. Is the planning process for new programs adequate?
 - 5. Is the planning process for new facilities adequate?
 - 6. Are the planning processes for the entire District adequate?

D. Student Services

- 1. Do our students reflect the cultural diversity of our community?
- 2. Is a cultural and economically diverse student body a high priority?
- 3. Is registration efficient and user-friendly?
- 4. Are our students safe on campus? Do they feel safe?

E. Chancellor and Staff Relationships

- 1. Are students' needs the top priority?
- 2. Is participatory governance suitably and adequately accomplished?
- 3. Does the Board have effective and appropriate means of communication with staff?
- 4. Does the staff reflect the cultural diversity of our community?
- 5. Is the Board apprised in a timely fashion of relevant information about staffing problems?
- 6. Are job descriptions and pay scales clearly defined and reviewed regularly?
- 7. Are hiring and firing regulations and procedures enforced?
- 8. Are District policies and procedures enforced, including collective bargaining agreements?
- 9. Is staff professional development clearly defined and promoted?

F. Board of Trustees and Chancellor Relationship

- 1. Does a climate of mutual trust and support exist between the Board of Trustees and the Chancellor?
- 2. Does the Board of Trustees regularly assess the Chancellor?
- 3. Does the Board understand the priorities of each of the major initiatives of the District?

- 4. Is the Chancellor utilizing the unique talents of the members of the Board of Trustees?
- 5. Are there other appropriate roles in which the Board of Trustees members would like to be more deeply involved?
- 6. How can the Chancellor assist the Board of Trustees members to function more effectively?
- 7. How can the Board of Trustees assist the Chancellor in accomplishing the District's goals more effectively?
- 8. Other subjects?

Office of Primary Responsibility: Board of Trustees

Date Approved: May 15, 2007

Revised:

(Replaces Regulation 1043)

Board of Trustees DRAFT

BP 2750 BOARD MEMBER ABSENCE FROM STATE

Reference:

Government Code Section 1064

(NOTE: This Policy was created in order to reflect an amendment to Gov. Code Section 1064 regarding Board member absences from the state. **This is Policy is legally advised**)

No member of the Board shall be absent from the state for more than 60 days, except in any of the following situations:

- Upon business of the community college district with the approval of the Board.
- With the consent of the Board for an additional period not to exceed a total absence of 90 days. In the case of illness or other urgent necessity, and upon a proper showing thereof, the time limit for absence from the state may be extended by the Board.
- For federal military deployment, not to exceed an absence of a total of six months, as a member of the Armed Forces of the United States or the California National Guard. If the absence of a member of the Board pursuant to this subdivision exceeds six months, the Board may approve an additional six-month absence upon a showing that there is a reasonable expectation that the member will return within the second six-month period, and the Board may appoint an interim member to serve in his/her absence. If two or more members of the Board are absent by reason on the circumstances described in this subdivision, and those absences result in the inability to establish a quorum at a regular meeting, the Board may immediately appoint one or more interim members as necessary to enable the Board to conduct business and discharge its responsibilities.
- The term of an interim member of the Board appointed as set forth above, may not extend beyond the return of the absent member, nor may it extend beyond the next regularly scheduled election for that office.

Date	Λ.	a	^	n	ta	٨	
Date	H	u	u	u	ιe	u	١.

General Institution DRAFT – CHANGES PER CCLC UPDATE 20

BP 3410 NONDISCRIMINATION

References:

Education Code Sections 200 et seq, 66250 et seq., 70901, 72010, et seq., and 87100 et seq.;

Penal Code Sections 422.55 et seg;

Government Code Sections 11135 -11139.5, 12926.1 and 12940 et seq.; California Code of Regulations, Title 5 Sections 53000 et seq. and 59300 et seq.;

Title 20, United States Code, Section 1681

Title 29, United States Code, Section 794

Title 42, United States Code Sections 6101, 12100 et seq, and 2000d

Accreditation Standard I.6

Veterans Employment Opportunity Act of 1998

The District is committed to equal opportunity in educational programs, employment, and all access to institutional programs and activities.

The District, and each individual who represents the District, shall provide access to its services, classes, and programs without regard to actual, perceived or association with others' ethnic group identification, national origin, religion, age, sex or gender, gender identity, gender expression race, color, genetic information, ancestry, sexual orientation, or physical or mental disability, or any characteristic listed or defined in Section 11135 of the Government code or any characteristic that is contained in the prohibition of hate crimes set forth in subdivision (a) of Section 422.6 of the Penal Code. In addition to these protected bases, the District additionally provides equal employment opportunities to all applicants and employees regardless of gender, medical condition, marital status, or status as a Vietnam-era veteran.

The Chancellor shall establish administrative procedures that ensure all members of the college community can present complaints regarding alleged violations of this policy and have their complaints heard in accordance with the Title 5 regulations and those of other agencies that administer state and federal laws regarding nondiscrimination.

No District funds shall ever be used for membership, or for any participation involving financial payment or contribution on behalf of the District or any individual employed by or associated with it, to any private organization whose membership practices are discriminatory.

The District shall comply with the accessibility requirements of Section 508 of the Rehabilitation Act of 1973 in the development, procurement, maintenance, or use of electronic or information technology and respond to and resolve unlawful discrimination complaints regarding accessibility. Such complaints will be treated as complaints of discrimination on the basis of disability.

Information regarding the filing of a complaint can be obtained from the Director, Diversity, Equity and Compliance, and is also included in Administrative Procedures 3410 and 3435.

Date Approved: May 15, 2007 Revised: February 26, 2008 Revised: November 18, 2008 (Replaces Policies 6100 and 6200)

General Institution DRAFT – CHANGES PER CCLC UPDATE 20

BP 3430 PROHIBITION OF HARASSMENT AND RETALIATION

References:

Education Code Sections 212.5, 44100, 66250, et seq, 66271.1, 66281.5 66700, 70901 and 72011;

California Code of Regulations, Title 5, Sections 59320, et seq;

Government Code Sections 11135-11139.5, and 12950.1;

Title VII of the Civil Rights Act of 1964, 42 U.S.C.A. Section 2000e;

Title IX, Education Amendments of 1972

Penal Code Section 422.55 and 422.6

Title 20, United States Code, Section 1681

Title 29, United States Code, Section 794

Title 42, United States Code, Sections 6101, 2000d and 12100, et seq.

All forms of harassment are contrary to basic standards of conduct between individuals and are prohibited by state and federal law, as well as this policy, and will not be tolerated. The District is committed to providing an academic and work environment that respects the dignity of individuals and groups. The District shall be free of sexual harassment and all forms of sexual intimidation and exploitation **including acts of sexual violence**. It shall also be free of other unlawful harassment, including that which is based on actual, perceived or association with others' ethnic group identification, national origin, religion, age, sex or gender, **gender identity**, **gender expression**, race, color, ancestry, sexual orientation, physical or mental disability, **genetic information**, or any characteristic listed or defined in Section 11135 of the government code or any characteristic that is contained in the prohibition of hate crimes set forth in subdivision (a) of Section 422.6 of the Penal Code.

This policy applies to all aspects of the academic environment, including but not limited to classroom conditions, grades, academic standing, employment opportunities, scholarships, recommendations, disciplinary actions, and participation in any community college activity. In addition, this policy applies to all terms and conditions of employment, including but not limited to hiring, placement, promotion, disciplinary action, layoff, recall, transfer, leave of absence, training opportunities, and compensation.

The District seeks to foster an environment in which all employees and students feel free to report incidents of harassment without fear of retaliation or reprisal. Retaliation may involve, but is not limited to, the making of reprisals or threats of reprisals, intimidation, coercion, discrimination or harassment following the initiation of an informal or formal complaint. Such conduct is illegal and constitutes a violation of this policy.

Therefore, the District also strictly prohibits retaliation against any individual for filing a complaint, who refers a matter for investigation or complaint, who participates in an investigation, who represents or serves as an advocate for an alleged victim or alleged offender, or who otherwise furthers the principles of unlawful discrimination or harassment.

All allegations of retaliation will be swiftly and thoroughly investigated. If the District determines that retaliation has occurred, it will pursue all measures within its power to stop such conduct. Individuals who engage in retaliatory conduct are subject to disciplinary action, up to and including termination or expulsion.

The Chancellor shall establish procedures that define harassment and establish reporting procedures for employees, students, and other members of the District community that provide for the investigation and resolution of complaints regarding discrimination and harassment.

Any student or employee who believes that he or she has been harassed or retaliated against in violation of this policy should immediately report such incidents by following the procedures described in AP 3435 titled "Handling Complaints of Unlawful Discrimination or Harassment". A copy of the procedure is available at http://www.rccd.edu/administration/board/Pages/BoardPolicies.aspx, in each College library and all administrative offices in the District. Supervisors are required to report all incidents of harassment and retaliation that come to their attention.

To this end, the Chancellor shall ensure that the institution undertakes at least education and training activities to counter discrimination harassment and to prevent, minimize, and/or eliminate any hostile environment that impairs access to equal education opportunity or impacts the terms and conditions of employment. However, because of their special responsibilities under the law, supervisors will also undergo mandatory training within six (6) months of assuming a supervisory position. This policy and related written procedures, **including the procedure for making complaints**, shall be widely published and publicized to administrators, faculty, staff, and students, particularly when they are new to the institution.

Employees found in violation of this policy may be subject to disciplinary action up to and including termination. Students found in violation of this policy may be subject to disciplinary measures up to and including expulsion.

Date Adopted: February 26, 2008

Revised: November 18, 2008

Revised:

(Replaces Policies 3110/4110/6110)

General Institution DRAFT – CHANGES PER CCLC UPDATE 20

BP 3820 GIFTS

Reference:

Education Code Section 72205, 72670

The District is committed to accept gifts, grants, donations and bequests for the benefit of the District. Acceptance of such gifts, grants, donations and bequests will be through the Riverside Community College District Foundation Board of Directors and may be subject to such conditions or restrictions as they may prescribe. The Board of Directors reserves the right to refuse to accept any gift which does not contribute toward the goals of the District, or the ownership of which would have the potential to deplete resources of the District.

A coordinated program of fund raising from governmental, business and community sources to assist in supporting the District's goals and objectives will be pursued by the Foundation with the prior approval of the Board of Trustees and the Chancellor.

The District shall assume no responsibility for appraising the value of gifts made to the District.

Acceptance of a gift shall not be considered endorsement by the Foundation or the District of a product, enterprise, or entity.

In no event shall the Foundation Board of Directors accept a donation from any donor who engages in practices or policies which discriminate against any person on the basis of nationality, religion, age, gender, gender identity, gender expression, race or ethnicity, medical condition, genetic information, ancestry, sexual orientation, marital status, or physical or mental disability race, sex (i.e., gender), color, religion, national origin, age, disability, or sexual orientation; or when the stated purposes of the donation are to facilitate such discrimination in providing educational opportunity.

Date Adopted: March 17, 2009

Revised:

(Replaces RCCD Policy 6140)

Academic Affairs DRAFT – CHANGES PER CCLC UPDATE 20

BP 4040 LIBRARY AND OTHER INSTRUCTIONAL SUPPORT SERVICES

Reference:

Education Code Section 78100; Civil Code Section 1798.90

The District shall have library services that are an integral part of the educational program and will comply with the requirements of the Reader Privacy Act.

Date Adopted: May 15, 2007

Revised:

(Replaces Policy 7036)

Student Services

BP 5040 STUDENT RECORDS, DIRECTORY INFORMATION AND PRIVACY

References:

Education Code Sections 76200 et seq.; Title 5 Sections 54600 et seq.; U.S. Code Sections 93-380

The Chancellor shall assure that student records are maintained in compliance with applicable federal and state laws relating to the privacy of student records.

Any currently enrolled or former student of the District has a right of access to any and all student records relating to him or her maintained by the District.

No District representative shall release the contents of a student record to any member of the public without the prior written consent of the student, other than directory information as defined in this policy and information sought pursuant to a court order or lawfully issued subpoena, or as otherwise authorized by applicable federal and state laws.

Students shall be notified of their rights with respect to student records, including the definition of directory information contained here, and that they may limit *third party* access to this the information by contacting the Admissions & Records Office.

Directory information shall include:

- Student's name, address, telephone listing, e-mail, major field of study, dates of attendance, enrollment status (e.g. full/part time);
- Major field of study;
- Dates of attendance;
- Enrollment status (e.g. full/part time);
- Student participation in officially recognized activities and sports including weight, height, and high school of graduation of athletic team members;
- Degrees and awards received by students, including honors, scholarship awards, athletic awards, and Dean's List recognition;
- The most recent previous public or private school attended by the student:
- Any other information authorized, in writing, by the student.

Date Adopted: November 18, 2008 (Replaces RCCD Policy 6070)

Student Services DRAFT – CHANGES PER CCLC UPDATE 20

References:

BP 5130

20 U.S. Code Sections 1070 et seq.;

FINANCIAL AID

34 Code of Federal Regulations Part 668;

Education Code Section 76300:

U.S. Department of Education Regulations on the Integrity of Federal Student Financial Aid Programs under Title IV of the Higher Education Act of 1965, as amended.

A program of financial aid to students will be provided, which may include, but is not limited to, waivers, scholarships, grants, loans, or work and/or employment programs.

All financial aid programs will adhere to guidelines, procedures and standards issued by the funding agency and will incorporate federal, state, institutional and other applicable regulatory requirements.

Under the guidance of the Chancellor, the College Chief Student Financial Services officers shall establish, publicize, and apply satisfactory academic progress standards for participants in Title IV student aid programs.

Misrepresentation

Consistent with the applicable federal regulations for federal financial aid, the District shall not engage in "substantial misrepresentation" of 1) the nature of its educational program, 2) the nature of its financial charges, or 3) the employability of its graduates.

The Chancellor shall establish procedures for regularly reviewing the District's website and other informational materials for accuracy and completeness and for training District employees and vendors providing eovered services educational programs, marketing, advertising, recruiting or admissions services concerning the District's educational programs, financial charges, and employment of graduates to assure compliance with this policy.

The Chancellor shall establish procedures wherein the District shall periodically monitor employees' and vendors' communications with prospective students and members of the public and take corrective action where needed.

This policy does not create a private cause of action against the District or any of its representatives or service providers. The District and its Governing Board do not waive any defenses or governmental immunities by enacting this policy.

Date Adopted: November 18, 2008

Revised: December 13, 2011

Student Services DRAFT – CHANGES PER CCLC UPDATE 20 BP 5140 DISABLED STUDENT PROGRAMS AND SERVICES

References:

Education Code Sections 67310 and 84850; Title 5 Sections 56000 et seg. **and 56027**

The District is committed to the full inclusion of and effective communication with individuals with disabilities.

Students with disabilities shall be reasonably accommodated pursuant to federal and state requirements in all applicable programs in the District.

Disabled Student Programs and Services (DSP&S) shall be the primary provider of reasonable accommodations, academic adjustments, adaptive equipment, rehabilitation counseling and academic counseling to students with qualifying documented disabilities who request these services.

DSP&S services shall be available to students with verified disabilities. The services to be provided include, but are not limited to, reasonable accommodations, academic adjustments, accessible facilities, equipment, instructional programs, rehabilitation counseling and academic counseling.

Procedures that specify the standards for publication of alternative formats and guidelines for designing, creating, purchasing, and disseminating materials utilized in communicating to the community we serve will be revised and updated as appropriate.

No student with disabilities is required to participate in Disabled Students Programs and Services Program.

The District/College shall respond in a timely manner to accommodation requests involving academic adjustments. The Chancellor shall establish a procedure to implement this policy which, at a minimum, provides for an individualized review of each such request, and permits interim decisions on such requests pending final resolution by the appropriate administrator or designee.

The Chancellor shall assure that the Offices of DSP&S conform to all requirements established by the relevant laws and regulations.

Date Adopted: November 18, 2008

Student Services DRAFT – CHANGES PER CCLC UPDATE 20 BP 5800 BOOKSTORE(S)

Reference:

Education Code Section 81676 Civil Code Section 1798.90

The District's bookstore(s) may be operated by the District, or, by an outside, qualified vendor.

College bookstore(s) shall comply with the requirements of the Reader Privacy Act.

Date Adopted: November 18, 2008



Agenda Item (VIII-A-2)

Meeting 9/18/2012 - Regular

Agenda Item Committee - Governance (VIII-A-2)

Subject Mission Statement of the Board of Trustees

College/District District

Funding n/a

Recommended It is recommended that the Board of Trustees review, discuss and adopt a Mission Statement of

Action the Board of Trustees.

Background Narrative:

Through the annual Self-Evaulation of the Board of Trustees completed in June of 2012, the Board set a goal (#1) to establish a Mission Statement of the Board of Trustees. Based upon the goals of the Board, and the mission of the District, the following has been drafted for the Board's consideration and review:

"The Board is dedicated to providing governance and leadership that affords access to excellent higher educational opportunities for all who could benefit, thereby contributing to the strength of our communities and the local workforce. The Board, in collaboration with the Chancellor, is committed to supporting the missions of Riverside Community College District, and the Moreno Valley, Norco and Riverside City colleges."

Prepared By: Chris Carlson, Chief of Staff

Attachments:

2012 BOT Self Evaulation Goals

- 1. Create a mission statement for the Board of Trustees with guiding principles for governance of the members of the board elected by-district.
- 2. Continue to mature and develop the reorganized District with three, separately accredited colleges with greater autonomy and accountability.
- 3. Support and facilitate relationships with local schools, industries and businesses, to facilitate a better educational continuum and for "making life better" in our community. This includes a continuation of holding joint meetings with school boards on focused topics of common interest.
- 4. Monitor student success and achievement of all student populations and review data and reports that provide perspective and trend analysis to support programs, operations and policy matters. Monitoring shall include attention to and support for efforts to close the "achievement gap" of under-prepared and under-represented students.
- 5. Strive for a positive, synergistic Board of Trustees that recognizes, respects, and capitalizes on the uniqueness of each individual, and that leverages and positions the board for the overall advancement of the District.
- 6. Support the role of the Chancellor and actions of the Board as a whole; and to fulfill the greater mission of the District and Board, as we steadfastly focus on our core mission.
- 7. Set policy and direction for the District; support Chancellor in advancing and executing the plan, and monitor implementation through the CEO evaluation process.
- 8. Advocate for the budget and provide stewardship for the district recognizing the fiscal dilemma community colleges face; including the right sizing of the district, monitoring enrollment (FTES), and advocate for new funding model(s).
- 9. Responsibly assure that mission and planning for colleges and district are linked to budget and resource development.
- 10. Advocate the role, mission, and vitality of community colleges within the state system, by exploring and addressing funding/revenue models to build sustainability.
- 11. Support the development of standards, policies and protocols that lead to efficiencies and sound resource development and implementation, including continued support for the Chancellor's role in resource development.
- 12. Support programs, policies and investments that advance the district and its operations into sustainable practices, including but not limited to use of technology, LEED certified development and other resource and environmentally sustainable measures.
- 13. Assure leadership and policy matters are undertaken and aligned with the District Strategic Plan Themes of Student Access; Student Success; Service to Community; System Effectiveness; Financial Resource Development; Organizational and Professional Development; and Green Initiatives.
- 14. The Board remains unanimous in their support of Chancellor in leading labor negotiations to assure District resources and services are maintained and responsibly deployed, and to anticipate fair bargaining agreements will be realized with all labor groups.



Agenda Item (VIII-B-1)

Meeting 9/18/2012 - Regular

Committee - Teaching and Learning (VIII-B-1) Agenda Item

Subject Proposed Adoption of Revised General Education Student Learning Outcomes

College/District District

Funding N/A

Recommended

It is recommended that the Board of Trustees approve the revised District General Educational Action

Student Learning Outcomes.

Background Narrative:

In Spring 2011, the Riverside, Norco, and Moreno Valley Assessment Committees began discussions with their Academic Senates regarding updating and revising the District General Education Student Learning Outcomes that were Board approved in December, 2006.

The Gen Ed Workgroup revised the existing Gen Ed SLOs from six categories with 25 bullets into four categories with narratives. The revised SLOs, approved by each of the Academic Senates in Spring 2012, are being presented to the Board on behalf of the three colleges.

Prepared By: Ray Maghroori, Provost/Vice Chancellor, Educational Services Sylvia Thomas, Associate Vice Chancellor, Educational Services Jim Elton, Associate Professor, Physical Education

Attachments:

Gen Ed SLO Proposal1Backup.pdf Gen Ed SLO Proposal2Backup.pdf

RCCD General Education Program Student Learning Outcomes

The RCCD General Education program prepares students to be able to demonstrate an understanding of how knowledge is discovered and constructed in the natural sciences, the social and behavioral sciences, the humanities, and language and rationality. Students will understand the methods of inquiry that underlie the search for knowledge in these fields. In addition, they will gain demonstrable skills in four broad interdisciplinary areas:

Critical Thinking

Students will be able to demonstrate higher order thinking skills about issues, problems, and explanations for which multiple solutions are possible. Students will be able to explore problems and, where possible, solve them. Students will be able to develop, test, and evaluate rival hypotheses. Students will be able to construct sound arguments and evaluate the arguments of others.

Information Competency & Technology Literacy

Students will be able to use technology to locate, organize, and evaluate information. They will be able to locate relevant information, judge the reliability of sources, and evaluate the evidence contained in those sources as they construct arguments, make decisions, and solve problems.

Communication

Students will be able to communicate effectively in diverse situations. They will be able to create, express, and interpret meaning in oral, visual, and written forms. They will also be able to demonstrate quantitative literacy and the ability to use graphical, symbolic, and numerical methods to analyze, organize, and interpret data.

Self Development & Global Awareness

Students will be able to develop goals and devise strategies for personal development and well-being. They will be able to demonstrate an understanding of what it means to be an ethical human being and effective citizen in their awareness of diversity and various cultural viewpoints.

Riverside Community College District General Education Student Learning Outcomes For Academic and Vocational Degree Programs

1) CRITICAL THINKING

- 1. Analyze and solve complex problems across a range of academic and everyday contexts
- 2. Construct sound arguments and evaluate arguments of others
- 3. Consider and evaluate rival hypotheses
- 4. Recognize and assess evidence from a variety of sources
- 5. Generalize appropriately from specific cases
- 6. Integrate knowledge across a range of contexts
- 7. Identify one's own and others' assumptions, biases, and their consequences

2) INFORMATION SKILLS

- 1. Demonstrate computer literacy
- 2. Locate, evaluate, and use information effectively

3) COMMUNICATION SKILLS

- 1. Write with precision and clarity to express complex thought
- 2. Read college-level materials with understanding and insight
- 3. Listen thoughtfully and respectfully to the ideas of others
- 4. Speak with precision and clarity to express complex thought

4) BREADTH OF KNOWLEDGE

- Understand the basic content and modes of inquiry of the major knowledge fields
- 2. Analyze experimental results and draw reasonable conclusions from them
- 3. Use the symbols and vocabulary of mathematics to solve problems and communicate results
- 4. Respond to and evaluate artistic expression

5) APPLICATION OF KNOWLEDGE

- 1. Maintain and transfer academic and technical skills to workplace
- 2. Be life-long learners, with ability to acquire and employ new knowledge
- 3. Set goals and devise strategies for personal and professional development and well being

6) GLOBAL AWARENESS

- 1. Demonstrate appreciation for civic responsibility and ethical behavior
- 2. Participate in constructive social interaction
- 3. Demonstrate teamwork skills
- 4. Demonstrate understanding of ethnic, religious, and socioeconomic diversity
- 5. Demonstrate understanding of alternative political, historical, and cultural viewpoints

Adopted by the Board of Trustees on December 12, 2006



Agenda Item (VIII-D-1)

Meeting 9/18/2012 - Regular

Agenda Item Committee - Resources (VIII-D-1)

Subject Property Use Agreement to establish Norco Trading Post with A-10 Advisors

College/District Norco

Funding N/A

Recommended It is recommended that the Board of Trustees approve the property use agreement with A-10

Action Advisor

Background Narrative:

Attached for the Board's review and consideration is a property use agreement between Riverside Community College District and A-10 Advisors to operate a market (Norco Trading Post).

Key points to the terms of the agreement:

- (1) Three five-year terms and a four month startup period.
- (2) Hours of operation for the Norco Trading Post will be from 5am (setup) to 5pm (close) every Saturday and Sunday with the exception of certain days that would coincide with events held by the City of Norco or Norco College.
- (3) A-10 Advisors will ensure the College property is cleaned and ready for classes prior to Monday morning.
- (4) Employment priority will be given to Norco College students and priority consideration for space at the Market shall be given to local venders when available.
- (5) A-10 Advisors will share with the College vendor space and admission revenues as well as food and beverage revenues as outlined in the agreement.
- (6) In the event that issues arise between the parties or as a result of outside influences and those issues cannot be resolved between the parties to everyone's satisfaction, either party may terminate this agreement within 180 days' written notice to the other.

Prepared By: Paul Parnell, President, Norco College Jim Miyashiro, Chief of Police

Attachments:

091812_Norco Trading Post Agreement

PROPERTY USE AGREEMENT

This Agreement ("Agreement") is made on ______, 2012, between the Riverside Community College District on Behalf of Norco College, a fully accredited educational institution of the State of California ("College"), and A-10 Advisors, a California Corporation, doing business as Norco Trading Post ("User"). Under the conditions set forth, the College allows the User the use of the property described in this Agreement.

In this Agreement, College and User are occasionally referred to, individually, as the "Party" and, jointly or collectively, as the "Parties".

A. Property

User will use the Property to operate a market to be called Norco Trading Post (the "Market"). The Property to be used by User shall be the parking lot areas as shown on Exhibit "A" attached hereto ("Property"). The Property shall also include an agreed upon on-campus storage space chosen by the College, for User's use for the term of the Agreement.

B. Administrative Space

The College shall provide User with a desk and appropriate space as determined by the College, in its sole discretion, for User to interview and hire students on campus and to allow User to meet with prospective sellers for the Market.

C. Preparation Period and Term

Upon the execution of this Agreement, User shall have approximately eight (8) months to make all preparations necessary to open the Market ("Preparation Period"). During the Preparation Period, User shall have access to the Administrative Space to conduct meetings and interviews. Before the expiration of the Preparation Period and no later than 15 days before the opening of the Market, User will notify the College, in writing, of the Market opening date (referred to as the "Commencement Date").

The use of the Property for the operation of the Market will start on the Commencement Date and will last for four (4) months with the option of three (3), five (5) year terms, provided the conditions below are met. Each Term will be determined on a fiscal year basis (July 1 through June 30), except for the first term, which will begin on March 1, 2013 and end on June 30, 2013. The next term will begin on July 1, 2013 and end on June 30, 2018, and so on.

1. Option to Renew.

User has estimated that, pursuant to the terms of this Agreement regarding consideration below, by the end of the Term it will have paid College, in aggregate, an approximate total consideration in the amount of \$794,928.00 USD ("Total Consideration Projection").

At the end of the first term, the parties shall have the option to renew the Agreement for five (5) years under the same terms and conditions herein with consideration being equal to the percentages used in year 5 below if, in aggregate, the total consideration paid by User to College at the end of the Term ("Actual Aggregate Consideration") amounts to 75% or more of the Total Consideration Projection. At the end of the second term, the parties shall have two more options to renew the Agreement for an additional five (5) years each under the same terms, making the total term of this agreement fifteen (15) years and four (4) months. Each option to renew shall be evidenced by an Amendment stating the dates of the new term and signed by both parties.

If at the end of the Term the Actual Aggregate Consideration is below 75% of the Total Consideration Projection, User shall have no option to renew this Agreement, unless it chooses to pay College the difference between the Actual Aggregate Consideration and 75% of the Total Consideration Projection.

User makes no promise or guaranty as to a minimum amount of revenue it will generate or as to a minimum amount of consideration it will pay to College pursuant to this Agreement. The purpose of calculating the Total Consideration Projection is to establish a threshold which would trigger User's option to renew this Agreement for successive terms.

2. <u>Termination of Agreement</u>.

Except as otherwise specifically noted herein, either Party may terminate the Agreement upon 90 day notice in writing to the other Party, if the other Party is in default and fails to cure such default after 60 days written notice of such default.

In the event that issues arise between the parties or as a result of outside influences and those issues cannot be resolved between the parties to everyone's satisfaction, either party may terminate this agreement within 180 days' written notice to the other.

In case the College chooses to terminate the Agreement pursuant to the paragraph above, the Parties agree that the College will not conduct similar activities, namely operating a market within the Premises, for a period of three years following such termination.

However, the Parties agree that in the event of such termination they will work together to insure that the transition away from the Agreement does not have a detrimental impact on either Party.

D. <u>Uses</u>

User will rent spaces within the Market to vendors for general sales and also charge the general public an admission fee for entrance to the Market ("Space and Admission Revenues"). Finally, User will have full discretion to decide whether to directly conduct the sale of food and beverages for the general public within the Property (Food and Beverage Revenues) or to rent spaces to external food and beverage vendors, or both. In case User chooses to rent spaces to external food and beverage vendors, such revenues will be considered part of the Space and Admission Revenues.

User will allow college student clubs/organizations to have a booth to sell food and beverages at the Market, at no cost, for fundraising purposed. Students to make the request to User at least two (2) weeks in advance of the date they wish to have a booth. User shall make every effort to accommodate the request and notify students within 5 business days of the request. User will not unreasonably withhold approval of the request.

E. <u>Dates and Hours of Operation</u>

The User will be allowed to use the Property every weekend of the year meaning every Saturday and Sunday as well as any other mutually agreed to holidays that the campus is closed. The Market operation hours shall be between _____a.m. and _____ p.m. However, the Parties may modify the dates and/or hours of operation on a case by case basis at their convenience by mutual agreement.

User will be permitted to start Market set up operations on Friday at 9:00 p.m. and will finish tear down operations no later than 6:00 a.m. on Monday.

F. <u>Consideration</u>

As consideration for the use of the Property, User will share with the College the Space and Admission Revenues as well as the Food and Beverage Revenues, if any, generated by User in the amounts described below:

Year 1: 10% of all gross Space and Admission Revenues and 0% of gross Food and Beverage Revenues.

Year 2: 10% of gross Space and Admission Revenues and 10% of gross Food and Beverage Revenues. Once space sales reach 75% of the total sales space capacity ("Total Sales Space Capacity") as shown on Exhibit "B", an additional 5% of all gross Space and Admission Revenues and gross Food and Beverage Revenues will be added.

Year 3: 15% of gross Space and Admission Revenues and 10% of gross Food and Beverage Revenues. Once space sales reach 90% of the Total Sales Space Capacity as shown on Exhibit "B", an additional 5% of all gross Space and Admission Revenues and Food and Beverage Revenues will be added not to exceed 15% for gross Food and Beverage Revenues.

Year 4: 20% of gross Space and Admission Revenues and 10% of gross Food and Beverage Revenues. Once space sales reach 100% of the Total Sales Space Capacity as shown on Exhibit "B", an additional 5% of all gross Space and Admission Revenues and gross Food and Beverage Revenues will be added not to exceed 25% for gross Space and Admission Revenues and 15% for gross Food and Beverage Revenues.

Year 5 and any year thereafter: 25% of gross Space and Admission Revenues and 15% of gross Food and Beverage Revenues.

- 1. <u>Payment</u>. Percentage of revenue to be paid shall be calculated on a monthly basis for each month of the market's operation and shall be paid within the first 15 days of the following month. Along with each monthly payment, the User shall submit written statements, called "Operating Reports" to the College, detailing gross revenues for each day of operation.
 - a. Payments and Operating Reports shall be remitted to:

Attn: Accounts Receivable Riverside Community College District North Hall 3617 Saunders St. Riverside, CA 92506

- 2. <u>Best Efforts</u>. User is required to, and will, use its best efforts in the operation of the Market to maximize User's gross revenue.
- 3. <u>Audit</u>. User shall maintain auditable books, records, documents and other evidence pertaining to costs and expenses associated with this Agreement and shall maintain these records in accordance with accepted business practices as they relate to records retention and any applicable laws, rules or regulations.

College, or its designated representative, shall have the right to audit User's books and records associated with revenues generated by the Market during the terms of this Agreement, with reasonable notice and at College's expense. User will cooperate with College, or its designated representative, to perform such audit in a timely manner.

If User disagrees with any audit conducted by College, User shall have the right to conduct its own audit, at its own expense.

User understands that in the event it does not make available its books and records at the location where they are not normally maintained, or in a timely manner, User agrees to pay all necessary and reasonable expenses, including legal fees, incurred by the District in conducting any audit.

G. <u>Infrastructure Services</u>, Utilities and Employment

User will set up portable restrooms for the general public, which shall be removed after each Market. However, College shall allow User's customers to also use certain existing restrooms near the User's location on the Norco College campus, provided that the User's staff will be responsible for keeping the restrooms clean. User will clean the Property after each Market closes and return it to its pre-Market condition.

User will provide all necessary security and will pay all direct costs associated with the Market's security personnel as needed for the successful operation of the Market. College shall have no obligation to provide security, but College's police department will have the right to enter the

area as they deem necessary. In case of any emergency or unforeseen event which requires additional security, User will be responsible for securing the additional security personnel, and such cost will be borne by User.

College reserves the right, but has no obligation, to have a staff person on site, or on-call, during each Market to handle emergencies with regard to the property. Any cost derived from services required for the successful operation of the Market will be paid by the User.

Should the use of electricity become necessary, User will be allowed to access electric power from College's electric power grid. User will be solely responsible for the electricity used, with the cost to be determined by College and User reimbursing College for said cost.

Finally, priority consideration for employment will be given to Norco College Students and priority consideration for space at the Market shall be given to local venders when available.

H. Permits and Licenses

User will be responsible for complying with all local and state Codes (including, but not limited to, City/County Building Codes, County Health Department, County/City Fire, etc.) and obtaining from the appropriate authorities all permits and licenses required for the operation of the Market with College's cooperation. This Agreement is conditional on obtaining such permits and licenses. User will also insure compliance with all state, federal and local taxes. In the event that it is determined that operation of the Market is in violation of any Codes, permitting or licensing requirements or is out of compliance as far as state, federal or local taxes associated with operating the Market, and fines, penalties or assessments are levied against College for said violations or non-compliance, User will indemnify College from any and all liability thereof and User will be responsible for those violations and the payment of any fines, penalties or assessments.

I. Marketing

The marketing, publicity and advertising of the Market will be User's sole responsibility. However, the College shall reasonably cooperate with User in the advertising of the Market within the Property and in its communications with its students. User will be entitled to use College's name and logo for the purpose of promoting the Market. College President, or designee, shall have the right to review and approve of any marketing material to be used in promoting the Market. If the College reasonably disapproves of any marketing material used by User, User shall make any reasonable changes requested by the College.

J. <u>Insurance</u>

User shall have the following insurance: General Liability Insurance in the amount of \$2,000,000.00 per occurrence and \$4,000,000.00 in the aggregate by an insurance carrier with an A.M. Best rating of "A" or better and workers' compensation insurance in accordance with the laws of the State of California. User shall provide College with a certificate of insurance with an

endorsement naming "The Riverside Community College District, including Norco College" as an additional insured. If at any time during the term of the Agreement User's insurance policy is cancelled or changed to another carrier, User shall notify College within 30 days of cancellation or change and provide College with a new certificate of insurance, with the above-requested endorsements. College shall have the right to request insurance certificates at any time. Any failure to provide proof of insurance within 48 hours after such a request, or any failure to insure to the minimum coverage, or the specific endorsement, will be considered a breach of the Agreement and College shall have the right to immediately terminate the Agreement.

K. Indemnity

The Parties mutually agree to defend, indemnify and hold each other harmless, their Trustees, officers, volunteers, agents, and employees, individually and collectively, from and against all claims, liabilities, obligations and causes of action, of whatever kind, arising in any manner whatsoever, out of, or in connection with, their performance of the Agreement or for the active negligence and willful acts or omissions of their Trustees, officers, volunteers, agents and employees.

User shall be responsible for the damage caused by the negligence of its officers, employees, volunteers and agents occurring in the performance of the Agreement.

L. General Conditions

- 1. <u>Amendment or Modification of Agreement</u>. No agreement to modify, or modification of, this Agreement shall be binding on the Parties unless the same is reduced to writing and executed by representatives duly authorized.
- Nondiscrimination. User shall not discriminate against any person in the provision of services, or employment of persons on the basis of ethnic group identification, national origin, religion, age, gender, gender identity, gender expression, race, color, ancestry, genetic information, sexual orientation, physical or mental disability, or any characteristic listed or defined in Section 11135 of the Government Code or any characteristic that is contained in the prohibition of hate crimes set forth in subdivision (1) of Section 422.6 of the California Penal Code, or any other status protected by law. User understands that harassment of any student or employee of Riverside Community College District with regard to ethnic group identification, national origin, religion, age, gender, gender identity, gender expression, race, color, ancestry, genetic information, sexual orientation, physical or mental disability, or any characteristic listed or defined in Section 11135 of the Government Code or any characteristic that is contained in the prohibition of hate crimes set forth in subdivision (1) of Section 422.6 of the California Penal Code, or any other status protected by law is strictly prohibited.

It is the intention of College and User to agree that the provisions of this paragraph be interpreted to impose on each Party responsibility for the negligence of their respective officers, employees, volunteers and agents.

3. <u>Notices</u>. Any and all notices given under this Agreement or otherwise may be served by enclosing the notice in a sealed envelope addressed to the other party and sent by certified or registered mail with postage prepaid; or, by personal delivery. Notice shall be deemed given on the day of personal delivery, or five days after mailing. Notice shall be given as follows:

To the College: Paul Parnell, President

Norco College 2001 Third St. Norco, CA 92860

With a copy to: Ruth Adams, General Counsel

Riverside Community College District

4800 Magnolia Ave. Riverside, CA 92506

To the User:

With a copy to:

- 4. Time is of the Essence. Time is of the essence in the performance of this Agreement.
- 5. <u>Independent Contractor</u>. User is not an employee or agent of the College by reason of this Agreement or otherwise. User is an independent contractor, and as between the College and the User, the User shall be solely responsible for its acts or omissions arising from, or relating to this Agreement.
- 6. <u>Applicable Law.</u> This Agreement shall be interpreted and enforced in accordance with the laws of the State of California and shall be deemed to have been made, and shall be performed, in the State of California.
- 7. <u>Entire Agreement</u>. This Agreement, together with Exhibits A and B attached hereto, constitutes the entire Agreement between the parties. No promise, representation, warranty, or covenant not included in this Agreement has been or is relied on by either Party.
- 8. <u>Headings</u>. The headings of this Agreement are inserted only as a matter of convenience and reference and do not define or limit the scope or intent of any provisions of this

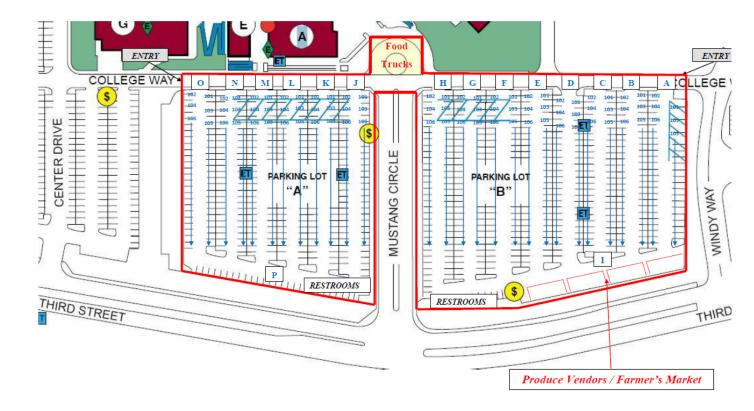
Agreement and shall not be construed to affect in any manner the terms and provision hereof or the interpretation or construction thereof.

- 9. <u>Severability</u>. If any covenant, term, condition or provision of this Agreement shall, to any extent, be invalid or unenforceable, the remainder of this Agreement shall be valid and enforceable to the fullest extent permitted by law
- 10. <u>Successors</u>. Each and all of the covenants and conditions of this Agreement shall be binding on and shall inure to the benefit of the heirs, successors, executors, administrators, assigns, and personal representatives of the respective Parties.
- 11. <u>Attorneys Fees</u>. If either Party brings any action or proceeding arising out of, or in any way related to this Agreement, or any right or remedy under this Agreement, the prevailing party shall be entitled to recover reasonable attorneys' fees.

Dated:		Norco College Norco College
	Ву:	James L. Buysse
		Vice Chancellor, Administration and Finance
Dated:		A-10 Advisors, a California corporation, doing business as Norco Trading Post
	By:	

Attachment "A" to that certain property use agreement ("Agreement") dated ______, ____, 2012, between Riverside Community College District ("College") and A-10 Advisors, a California corporation, doing business as Norco Trading Post ("User"):

The Property to be used by User shall include a portion of the parking lots as delimited by the red line in the map below. The Property shall also include an agreed upon on-campus storage space for User's use for the term of the Agreement.



Attachment "B" to that certain property use agreement ("Agreement") dated,,
2012, between Riverside Community College District ("College") and A-10 Advisors, a
California corporation, doing business as Norco Trading Post ("User"):

Definitions:

Total Sales Space Capacity: 325 spaces



Agenda Item (VIII-E-1)

Meeting 9/18/2012 - Regular

Agenda Item Committee - Facilities (VIII-E-1)

Subject Change Order 4 for Culinary Arts Academy and District Office with J.M. Farnan

College/District Riverside

Funding College and District Allocated Measure C Funds

Recommended Action

Recommended It is recommended that the Board of Trustees: (1) approve project Change Order No. 4 with

J.M. Farnan in the amount totaling \$3,537; and (2) approve the change order in excess of ten

percent by a total of \$47,187.

Background Narrative:

Staff now requests approval of Change Order No. 4 with J.M. Farnan in the amount of \$3,537 for the Culinary Arts Academy and District Office project. J.M. Farnan's contract would now total \$239,137, exceeding the allowable ten percent contingency by a total of \$47,187. A Change Order Summary is attached for the Board's review and consideration.

This preliminary work to install utility infrastructure for the CAADO project and the Coil School for the Arts project concurrently with the Center for Social Justice and Civil Liberties, allowed significant savings and minimizes future disruptions due to the combined economies of scale.

Requested changes are within the original project budget approved by the Board of Trustees, and will be paid from project contingency.

Prepared By: Cynthia Azari, President, Riverside City College Orin Williams, Associate Vice Chancellor, Facilities Planning & Development

Attachments:

20120918 CAADO Change Order Summary

Riverside Community College District Facilities Planning, Design and Construction Culinary Arts Academy and District Office

CHANGE ORDER SUMMARY

Change Order: 4

Contractor: J.M. Farnan

Contract Amount:	\$ 174,500.00
Change Order No. 1 Amount	\$ 8,482.00
Change Order No. 2 Amount	\$ 50,701.00
Change Order No. 3 Amount	\$ 1,917.00
Change Order No. 4 Amount	\$ 3,537.00
Revised Contract Sum:	\$ 239,137.00
Original Contract Contingency:	\$ 17,450.00
Remaining Contract Contingency:	\$ - 47,187.00

Change Order No. 4 Description:

This change is a result of wet soils at the southwest corner of Whittier Place and Market Street that had to be removed and replaced with additional base and asphalt during the night of May 2, 2012 when the asphalt patch was done for the new water tie-in on Market Street.

Requested by: The City of Riverside Accountability: Unforeseen Conditions \$3,537.00



Agenda Item (VIII-E-2)

Meeting 9/18/2012 - Regular

Agenda Item Committee - Facilities (VIII-E-2)

Retention Reduction for BEC, Inc. and Change Order 4 with Elljay Acoustics, Inc. for Nursing Subject

Science Building

College/District Riverside

State Construction Act funds and College Allocated Measre C Funds Funding

Recommended

Action

It is recommended that the Board of Trustees approve (1) a retention reduction for BEC, Inc. from ten percent to five percent; and (2) release five percent of the current retention withheld for services rendered by BEC, Inc.; and (3) approve project Change Order No. 4 with Elljay Acoustics, Inc. in the amount totaling \$30,602; and (4) approve the change order for Elljay Acoustics, Inc. in excess of ten percent by a total of \$11,978.40.

Background Narrative:

Upon acceptable completion of over ninety-nine percent (99%) of the Nursing/Science Building project, prime contractor BEC. Inc. requests a reduction from ten percent to five percent of the retention withheld from their contract pursuant to Public Contract Code Section 9203(a). District staff confirms the quality of work is acceptable, and BEC, Inc. has made satisfactory progress to warrant a retention reduction, and recommends approval of this

Additionally, staff further requests approval of Change Order No. 4 with Elljay Acoustics, Inc. in the amount of \$30,602, bringing Elljay Acoustics, Inc.'s total contract to \$527,753, exceeding the allowable ten percent change order contingency by a total amount of \$11,978.40. Changes were due to the emergent repair of unforeseen building system failures, as well as late-occurring Division of the State Architect (DSA) required change orders. A Change Order Summary is attached for the Board's review and consideration.

Requested changes are within the project budget approved by the Board of Trustees, and will be paid from project contingency funds.

Prepared By: Cynthia Azari, President, Riverside City College Orin Williams, Associate Vice Chancellor, Facilities Planning & Development

Attachments:

20120918_NSB_Change Order Summary

Riverside Community College District Facilities Planning and Development Riverside Nursing/Science Building

CHANGE ORDER SUMMARY

Change Order: 4

Contractor: Elljay Acoustics, Inc.

Contract Amount:	\$ 468,886.00
Change Order No. 1 Amount	\$ 9,726.00
Change Order No. 2 Amount	\$ 5,198.00
Change Order No. 3 Amount	\$ 13,341.00
Change Order No. 4 Amount:	\$ 30,602.00
Revised Contract Sum:	\$ 527,753.00
Original Contract Contingency:	\$ 46,888.60
Remaining Contract Contingency:	\$ -11,978.40

Change Order No. 4 Description:

Added Interior Security Doors at NSB, including Mechanical, Electrical, and Security Revisions. Requested by: College Accountability: Elective Change	\$1,489.00
Dean's office and Curtain Wall Pony Wall Support Requested by: Architect Accountability: Errors and Omission	-\$231.00
Delete Room No. 310 and Associated Content Requested by: College Accountability: Elective Change	-\$482.00
Lectern Access Controls Requested by: College Accountability: Elective Change	\$2,008.00
Ceiling Mounted Project Screens Requested by: College Accountability: Elective Change	-\$2,189.00
Alternate Compression Post Detail: Negotiated settlement of possible claim with Trade Contractor (agreed to split cost). Requested by: Architect Accountability: Errors and Omission	\$1,428.00
Corridor Ceiling Alternative Connection: Negotiated settlement Of possible claim with Trade Contractor. Requested by: Architect Accountability: Errors and Omission	\$15,000.00

Backup September 18, 2012 Page 2 of 2

Science Lab Casework, Fume Hood and BSC Revisions Requested by: Architect Accountability: Unforeseen Condition	\$4,125.00
Remove and reinstall ceiling tile to provide additional power and data raceway. Requested by: College Accountability: Elective Change	\$532.00
Remove Duct Return at Rock Grinding No. 231.1. Requested by: College Accountability: Elective Change	\$796.00
Ceiling Grid Modifications at Nursing Corridor Lighting Requested by: Architect Accountability: Unforeseen Condition	\$1,329.00
Lab Service and Rock Grinding Revisions Requested by: College Accountability: Errors and Omission	\$267.00
R&R damaged ceiling tiles due to unistrut installation at 2nd floor labs. A back charge to trade contractor. Requested by: Prime Contractor Accountability: Back Charge	\$1,610.00
Damaged ceiling tiles due to mechanical trade. A back charge to trade contractor. Requested by: Prime Contractor Accountability: Back Charge	\$5,000.00
Static air pressure at 3 rd floor labs. Removed and replaced tiles. <i>Requested by: Architect Accountability: Unforeseen or Errors and Omission</i>	\$2,043.00
Installed angle at Nursing window shades due to inadvertent t-bar installation. Requested by: District Accountability: Unforeseen Condition	-\$2123.00



Agenda Item (IX-A-1)

Meeting 9/18/2012 - Regular

Agenda Item Administrative Reports (IX-A-1)

Subject Resolution No.04-12/13 Designating Certain Volunteers as Employees

College/District District

Funding N/A

Recommended

Action

It is recommended that the Board of Trustees adopt Resolution No. 04-12/13.

Background Narrative:

On April 28, 2009, the Board approved Resolution No. 04-12/13, which allows volunteers for the District, who meet certain criteria, to be designated as employees in order to be covered under the District's workers' compensation and general liability insurance coverage. The criteria stated in the Resolution needs to be updated to reflect changes in the District. Now that we have the Center for Social Justice and Civil Liberties, volunteers will be needed to serve as receptionists and as docents. For this reason, volunteer category 1.F. has been added.

Prepared By: Jim Buysse, Vice Chancellor, Administration & Finance Ruth Adams, General Counsel

Attachments:

9-18-2012 Bd Mtg-Resolution Designating Volunteers as Employees

RIVERSIDE COMMUNITY COLLEGE DISTRICT

RESOLUTION DESIGNATING CERTAIN VOLUNTEERS AS EMPLOYEES

RESOLUTION NO. 04-12/13

WHEREAS, previous Board Resolution No. 41-08/09 is in need of updating; and

WHEREAS, certain persons ("volunteers") perform voluntary service without pay for the Riverside Community College District (District); and

WHEREAS, the Governing Board of the District (Board) is authorized by Labor Code 3364.5 to designate any or all Volunteers as employees for the purposes of workers' compensation coverage; and

WHEREAS, the liability insurance carrier for the District has amended its policy to change its coverage for "volunteers" to read "authorized volunteers";

NOW, THEREFORE, be it resolved that it is the intent of the Board to designate particular volunteers as employees for purposes of workers' compensation and liability coverage as follows:

- 1. To be "Designated" a person must be a member of a group or class of volunteers which the Board designates as employees of the District for purposes of workers' compensation and liability coverage for performing such volunteer services without pay for the District. It is the intent of the Board that the following groups or classes of volunteers be designated as employees of the District solely for the purposes of workers' compensation and liability coverage while performing such voluntary services without pay for the District.
 - A. Students enrolled in approved career/technical programs, where the programs' curriculum requires the student to participate in off-site clinical work.
 - B. Student Aides requested by faculty members, and approved by the Dean of Instruction, or designee, to assist in teaching tasks on a short-term basis.
 - C. Persons requested by faculty members, and approved by the Dean of Instruction, or designee, to assist in tasks not normally performed by the classified staff.
 - D. Persons requested by Student Services, and approved by the Dean of Student Services, or designee, to work on special projects through ASRCC or Tiger Backers.
 - E. Interns under approved programs and authorized by the program's Dean or Director.
 - F. Persons serving at the District's/College's request for a community-related event or program.

2.	To be "registered," a person must have completed a volunteer application form and have been
	screened, if appropriate, in accordance with Board Policy and Administrative Procedure 7500,
	titled Volunteers. The Vice Chancellor, Diversity and Human Resources, shall have the
	authority to approve the employee status of volunteers who meet any of the criteria listed in
	No. 1 above.

- 3. The District reserves the right to withdraw the status of employee from these designated/registered volunteers, either individually or as a group or class, by terminating their employee status.
- 4. This Resolution will supersede Resolution No. 41-08/09.

ADOPTED this 18th day of September, 2012.

	President, Board of Trustees
	Riverside Community College District
ATTEST:	
	_
Secretary, Board of Trustees	



Agenda Item (XII-A)

Meeting 9/18/2012 - Regular

Agenda Item Business From Board Members (XII-A)

Subject Update from Members of the Board of Trustees on Business of the Board.

College/District District

Information Only

Background Narrative:

Members of the Board of Trustees will briefly share information about recent events/conferences they attended since the last meeting

Prepared By: Chris Carlson, Chief of Staff



Agenda Item (XIII-A)

Meeting 9/18/2012 - Regular

Agenda Item Closed Session (XIII-A)

Subject Conference with Legal Counsel - Existing Litigation (CA Gov. Code Section 54956.9(a) -

Hernandez v. Riverside Community College District

College/District District

Funding

Recommended

Action

To Be Determined

Background Narrative:

Prepared By: Greg Gray, Chancellor



Agenda Item (XIII-B)

Meeting 9/18/2012 - Regular

Agenda Item Closed Session (XIII-B)

Subject Closed Session Pursuant to Government Code Section 54957.6 Conference with Labor

Negotiator, District Negotiator: Bradley Neufeld, Gresham Savage, Unrepresented Employee:

"Chancellor"

College/District District

Funding

Recommended

Action

To Be Determined

Background Narrative:

Prepared By: Greg Gray, Chancellor



Agenda Item (XIII-C)

Meeting 9/18/2012 - Regular

Agenda Item Closed Session (XIII-C)

Subject Pursuant to Government Code Section 54957, Public Employee Discipline/Dismissal/Release

College/District District

Funding

Recommended

Action

To Be Determined

Background Narrative:

Prepared By: Greg Gray, Chancellor